

STATISTIK JENAYAH *CRIME STATISTICS*

MALAYSIA **2019**

Pemakluman/Announcement.

Kerajaan Malaysia telah mengisytiharkan Hari Statistik Negara (MyStats Day) pada 20 Oktober setiap tahun. Tema sambutan MyStats Day adalah "Data Berkualiti. Kehidupan Sejahtera".

The Government of Malaysia has declared National Statistics Day (MyStats Day) on October 20 every year. MyStats Day theme is "Better Data. Better Lives".

JABATAN PERANGKAAN MALAYSIA
DEPARTMENT OF STATISTICS MALAYSIA

Diterbitkan oleh:

Jabatan Perangkaan Malaysia

Blok C6, Kompleks C,
Pusat Pentadbiran Kerajaan Persekutuan,
62514 Putrajaya,
MALAYSIA.

Tel. : 03-8885 7000
Faks : 03-8888 9248
Portal : <https://www.dosm.gov.my>
Facebook : <https://www.facebook.com/StatsMalaysia>
Twitter : <https://twitter.com/StatsMalaysia>

Harga/ Price : RM50.00

ISSN 2637-0786

Diterbitkan pada November 2019

Hakcipta terpelihara.

Tiada bahagian daripada terbitan ini boleh diterbitkan semula, disimpan untuk pengeluaran atau ditukar dalam apa-apa bentuk atau dengan alat apa jua pun kecuali setelah mendapat kebenaran daripada Jabatan Perangkaan Malaysia.

Pengguna yang mengeluarkan sebarang maklumat dari terbitan ini sama ada yang asal atau diolah semula, hendaklah meletakkan kenyataan berikut:

“Sumber: Jabatan Perangkaan Malaysia”

Published by:

Department of Statistics, Malaysia

Block C6, Complex C,
Federal Government Administrative Centre,
62514 Putrajaya,
MALAYSIA.

Tel. : 03-8885 7000
Fax : 03-8888 9248
Portal : <https://www.dosm.gov.my>
Facebook : <https://www.facebook.com/StatsMalaysia>
Twitter : <https://twitter.com/StatsMalaysia>

Published in November 2019

All Rights Reserved.

No part of this publication may be reproduced or distributed in any form or by any means or stored in data base without the prior written permission from Department of Statistics, Malaysia.

Users reproducing content of this publication with or without adaptation should quote the following:

'Source: Department of Statistics Malaysia'.

ISSN 2637-0786

KATA PENGANTAR

Penerbitan Statistik Jenayah, Malaysia, 2019 memaparkan statistik jenayah terpilih iaitu Jenayah Indeks, Dadah, Rasuah, Alam Sekitar dan Jenayah lain. Penyediaan statistik jenayah ini adalah berdasarkan panduan daripada ***International Classification of Crime for Statistical Purpose Version 1.0*** yang diterbitkan oleh ***United Nations Office on Drugs and Crime (UNODC)***.

Penerbitan ini terbahagi kepada empat bahagian. Bahagian pertama dan bahagian kedua masing-masing memaparkan infografik dan ringkasan penemuan bagi statistik jenayah terpilih. Bahagian ketiga pula memaparkan jadual-jadual statistik di peringkat Malaysia dan negeri. Bahagian terakhir mengandungi nota teknikal yang menerangkan konsep, definisi dan formula bagi membantu pengguna memahami statistik yang diterbitkan.

Jabatan merakamkan setinggi-tinggi penghargaan atas kerjasama dan sumbangan yang diberikan oleh semua pihak dalam menjayakan penerbitan ini. Setiap maklum balas dan cadangan untuk penambahbaikan penerbitan ini pada masa akan datang amat dihargai.

DATO' SRI DR. MOHD UZIR MAHIDIN

Ketua Perangkawan Malaysia

November 2019

PREFACE

*Crime Statistics, Malaysia, 2019 presents selected crime statistics namely Crime Index, Drugs, Corruptions, Environments and Other crimes. The compilation was based on **International Classification of Crime for Statistical Purpose Version 1.0**, which was published by the **United Nations Office on Drugs and Crime (UNODC)**.*

This publication consists of four parts. The first and second parts present the infographic and summary of findings of selected crime statistics. The third part shows statistical tables at Malaysia and states level. The last part contains technical notes, which explain the concepts, definitions and formula to assist users in understanding the published statistics.

The Department gratefully acknowledges the cooperation and contribution rendered by all parties in making this publication a success. Every feedback and suggestion towards improving future publications is highly appreciated.

DATO' SRI DR. MOHD UZIR MAHIDIN

Chief Statistician, Malaysia

November 2019

KANDUNGAN CONTENTS

Muka Surat
Page

Kata Pengantar
Preface

i
ii

Senarai Jadual Statistik
List of statistical tables

v

Statistik Jenayah Terpilih
Selected Crime Statistics

1
2

Ringkasan Penemuan
Summary of Findings

3
9

Jadual Statistik
Statistical Tables

Jenayah Indeks
Crime Index

15

Dadah
Drugs

63

Rasuah
Corruption

71

Alam Sekitar
Environment

89

Jenayah Lain
Other Crimes

93

Nota Teknikal
Technical Notes

97
101

Muka surat ini sengaja dibiarkan kosong
This page is deliberately left blank

SENARAI JADUAL STATISTIK
LIST OF STATISTICAL TABLES

Jadual <i>Table</i>		Muka surat <i>Page</i>
	Jenayah Indeks <i>Crime Index</i>	
1.1	Jenayah indeks mengikut negeri, Malaysia, 2016-2018 <i>Crime index by state, Malaysia, 2016-2018</i>	15
1.2	Nisbah jenayah indeks, jenayah indeks dan penduduk mengikut negeri, Malaysia, 2016-2018 <i>Crime index ratio, crime index and population by state, Malaysia, 2016-2018</i>	16
1.3	Jenayah indeks mengikut kontinjen, daerah PDRM dan jenis jenayah, 2016-2018 <i>Crime index by contingent, PDRM district and type of crime, Malaysia, 2016-2018</i>	17
1.4	Jenayah kekerasan mengikut negeri dan jenis jenayah, Malaysia, 2016-2018 <i>Violent crime by state and type of crime, Malaysia, 2016-2018</i>	32
1.5	Jenayah kekerasan mengikut kontinjen, daerah PDRM dan jenis jenayah, Malaysia, 2016-2018 <i>Violent crime by contingent, PDRM district and type of crime, Malaysia, 2016-2018</i>	33
1.6	Jenayah harta benda mengikut negeri dan jenis jenayah, Malaysia, 2016-2018 <i>Property crime by state and type of crime, Malaysia, 2016-2018</i>	48
1.7	Jenayah harta benda mengikut kontinjen, daerah PDRM dan jenis jenayah, Malaysia, 2016-2018 <i>Property crime by contingent, PDRM district and type of crime, Malaysia, 2016-2018</i>	49
	Dadah <i>Drugs</i>	
2.1	Bilangan fasiliti Agensi Antidadah Kebangsaan (AADK) dan penagih dadah yang dikesan mengikut jenis perkhidmatan, Malaysia, 2016-2018 <i>Number of National Anti-Drugs Agency (NADA) facilities and drug addicts detected by type of services, Malaysia, 2016-2018</i>	65
2.2	Penagih dadah mengikut negeri dan jantina, Malaysia, 2016-2018 <i>Drug addicts by state and sex, Malaysia, 2016-2018</i>	66
2.3	Penagih dadah mengikut kumpulan umur, Malaysia, 2016-2018 <i>Drug addicts by age group, Malaysia, 2016-2018</i>	67
2.4	Penagih dadah mengikut jenis penagihan dadah, Malaysia, 2016-2018 <i>Drug addicts by type of drug addiction, Malaysia, 2016-2018</i>	68

SENARAI JADUAL STATISTIK
LIST OF STATISTICAL TABLES

Jadual <i>Table</i>		Muka surat <i>Page</i>
2.5	Penagih dadah mengikut kumpulan etnik, Malaysia, 2016-2018 <i>Drug addicts by ethnic group, Malaysia, 2016-2018</i>	69
2.6	Penagih dadah mengikut kelulusan akademik, Malaysia, 2016-2018 <i>Drug addicts by academic qualification, Malaysia, 2016-2018</i>	70
2.7	Penagih dadah mengikut jenis pekerjaan, Malaysia, 2016-2018 <i>Drug addicts by type of occupation, Malaysia, 2016-2018</i>	71
Rasuah <i>Corruption</i>		
3.1	Kertas siasatan mengikut negeri dan jenis kesalahan, Malaysia, 2016-2018 <i>Investigation paper by state and type of offence, Malaysia, 2016-2018</i>	73
3.2	Kertas siasatan mengikut jantina, negeri dan jenis kesalahan, Malaysia, 2016-2018 <i>Investigation paper by sex, state and type of offence, Malaysia, 2016-2018</i>	75
3.3	Statistik tangkapan mengikut negeri dan jenis kesalahan, Malaysia, 2016-2018 <i>Statistics on arrests by state and type of offence, Malaysia, 2016-2018</i>	79
3.4	Statistik tangkapan mengikut jantina, negeri dan jenis kesalahan, Malaysia, 2016-2018 <i>Statistics on arrests by sex, state and type of offence, Malaysia, 2016-2018</i>	81
3.5	Kesalahan tatatertib mengikut negeri, Malaysia, 2016-2018 <i>Disciplinary offences by state, Malaysia, 2016-2018</i>	85
3.6	Kesalahan tatatertib mengikut jantina dan negeri, Malaysia, 2016-2018 <i>Disciplinary offences by sex and state, Malaysia, 2016-2018</i>	87
Alam Sekitar <i>Environment</i>		
4.1	Pematuhan dalam penguatkuasaan pelepasan asap hitam dan bilangan saman yang dikeluarkan mengikut jenis kenderaan, Malaysia, 2016-2018 <i>Compliance on enforcement of black smoke emission and number of summons issued by type of vehicle, Malaysia, 2016-2018</i>	91
4.2	Status pematuhan oleh industri terhadap Peraturan-Peraturan Kualiti Alam Sekitar (Udara Bersih) 1978, Malaysia, 2016-2018 <i>Compliance status by industry of Environmental Quality (Clean Air) Regulations 1978, Malaysia, 2016-2018</i>	92

SENARAI JADUAL STATISTIK
LIST OF STATISTICAL TABLES

Jadual <i>Table</i>		Muka surat <i>Page</i>
4.3	Pendakwaan kesalahan pencemaran air mengikut Akta, Malaysia, 2016-2018 <i>Prosecution of water pollution offences by Act, Malaysia, 2016-2018</i>	93
	Jenayah Lain <i>Other Crimes</i>	
5.1	Pesalah juvana mengikut negeri, Malaysia, 2016-2018 <i>Juvenile offender by state, Malaysia, 2016-2018</i>	95
5.2	Statistik kes pemeriksaan dan penahanan, Malaysia, 2016-2018 <i>Statistics on inspection and detention case, Malaysia, 2016-2018</i>	96
5.3	Statistik kesalahan mengikut Akta, Malaysia, 2016-2018 <i>Statistics on offence by Act, Malaysia, 2016-2018</i>	97

Muka surat ini sengaja dibiarkan kosong
This page is deliberately left blank



**STATISTIK JENAYAH
TERPILIH**
*SELECTED CRIME
STATISTICS*

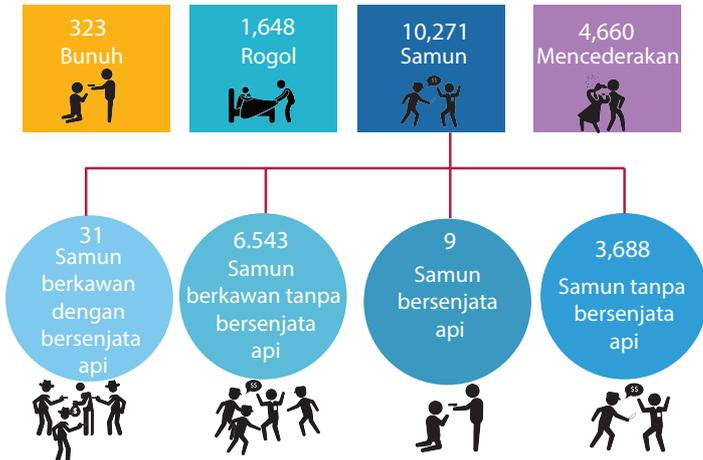
Muka surat ini sengaja dibiarkan kosong
This page is deliberately left blank



STATISTIK JENAYAH, MALAYSIA, 2018

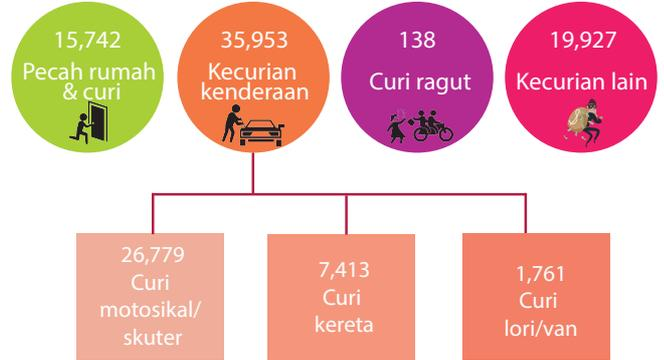
Kes jenayah

Jenayah kekerasan 16,902



60.8% jenayah kekerasan adalah daripada jenayah samun

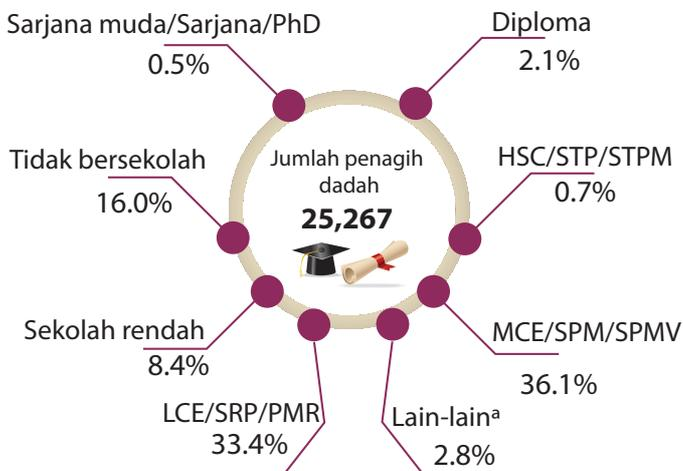
Jenayah harta benda 71,760



Kecurian kenderaan menyumbang 50.1% kepada jenayah harta benda

Sumber data: Polis Diraja Malaysia

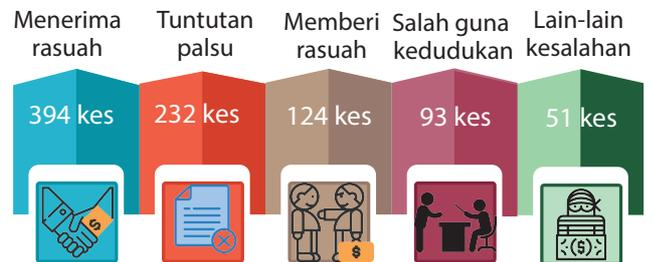
Penagih dadah mengikut tahap pendidikan



Majoriti penagih dadah (36.1%) adalah berkelulusan MCE/SPM/SPMV

Nota: ^a termasuk sijil kemahiran
 Sumber data: Agensi Antidadah Kebangsaan Malaysia

Tangkapan kesalahan rasuah



Tangkapan kesalahan menerima rasuah merekodkan bilangan tertinggi iaitu 394 kes (44%) daripada 894 kes

Sumber data: Suruhanjaya Pencegahan Rasuah Malaysia

Saman pelepasan asap hitam



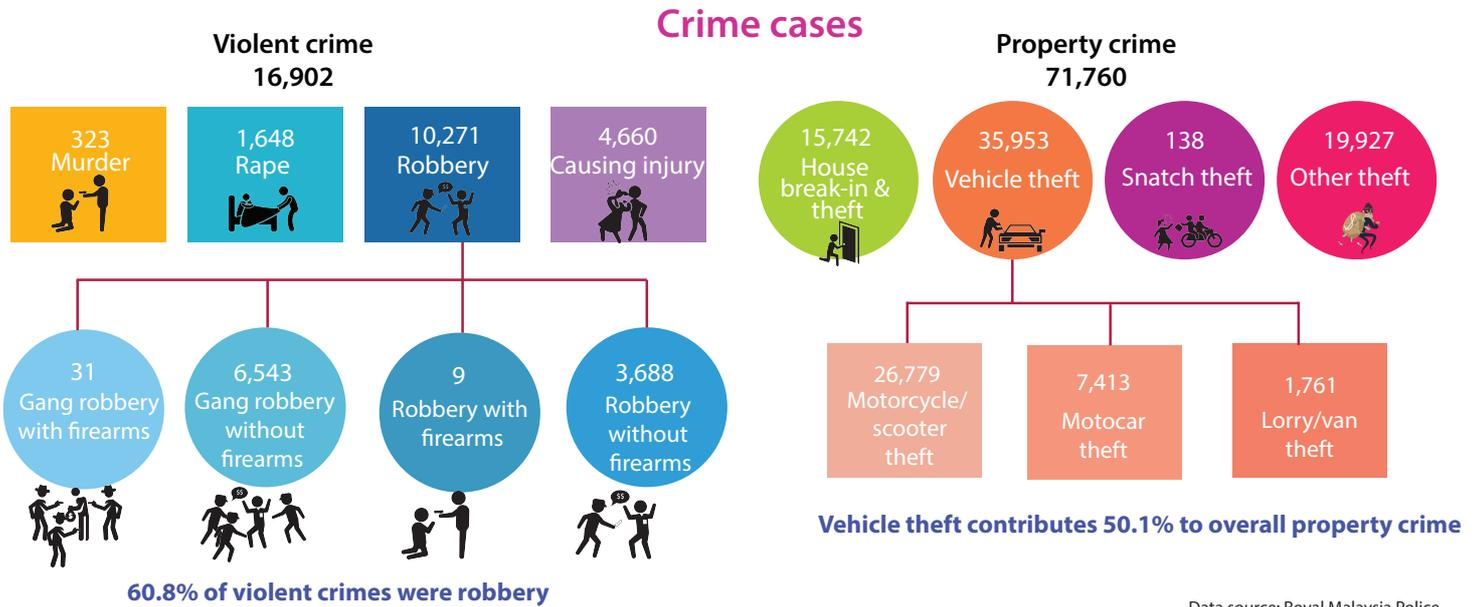
Daripada 415 saman yang dikeluarkan, 78.8% adalah kepada lori

Sumber data: Jabatan Alam Sekitar



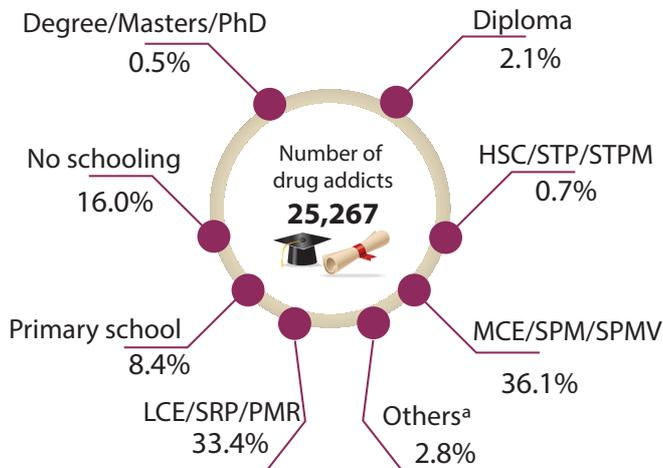


CRIME STATISTICS, MALAYSIA, 2018



Data source: Royal Malaysia Police

Drug addicts by education level



Majority of drug addicts (36.1%) were MCE/SPM/SPMV leavers

Note: ^a Includes skills certification
 Data source: National Anti-Drug Agency Malaysia

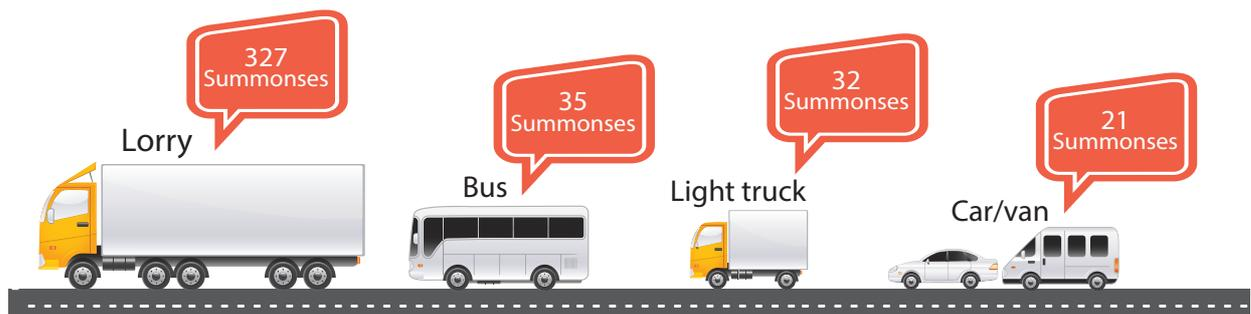
Arrests of corruption offence



Accepting bribery recorded the highest number of arrests with 394 cases (44%) out of 894 cases

Data source: Malaysian Anti-Corruption Commission

Summons black smoke emission



Out of 415 summonses issued, 78.8% were for lorry

Data source: Department of Environment

The cover features a white background with several overlapping geometric shapes. A large, dark blue diamond with rounded corners is the central focus, containing the title text. It is surrounded by yellow and white shapes, including a smaller dark blue diamond with a white outline to the left, a yellow diamond to the right, and a yellow diamond at the bottom left. Diagonal lines in yellow and white create a sense of movement and depth.

RINGKASAN PENEMUAN
SUMMARY OF FINDINGS

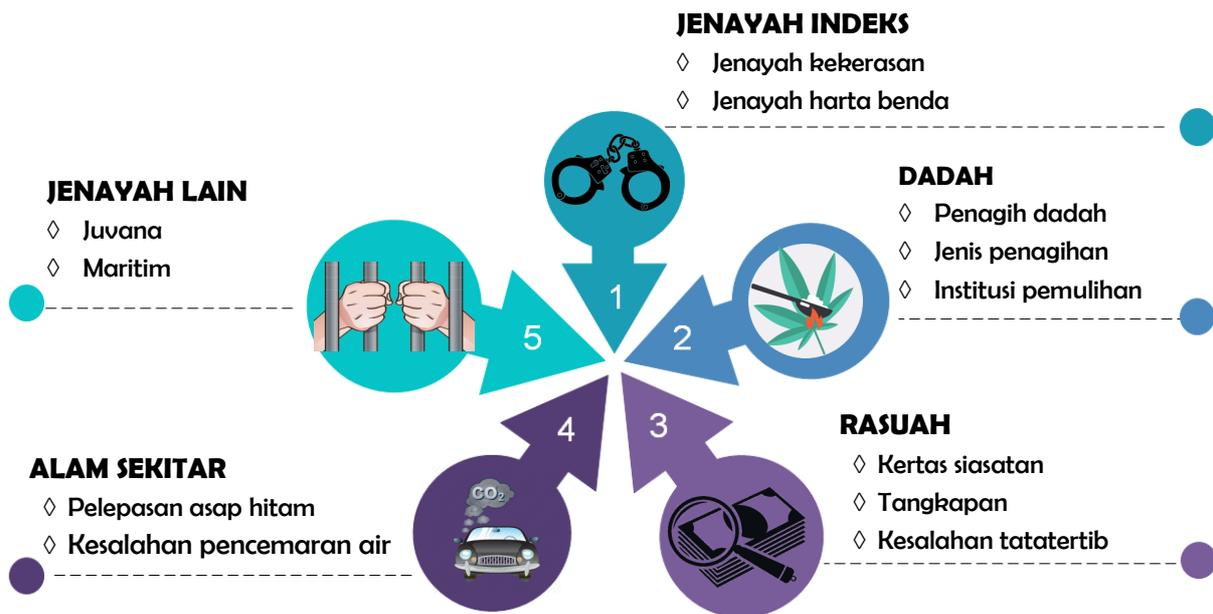
Muka surat ini sengaja dibiarkan kosong
This page is deliberately left blank

PENGENALAN

Penerbitan Statistik Jenayah, Malaysia, 2019 memaparkan statistik jenayah terpilih iaitu Jenayah Indeks, Dadah, Rasuah, Alam sekitar dan Jenayah lain. Statistik ini berdasarkan rekod pentadbiran yang diperolehi daripada pelbagai .

Penerbitan ini mengandungi 26 jadual yang melibatkan jenayah terpilih seperti berikut:

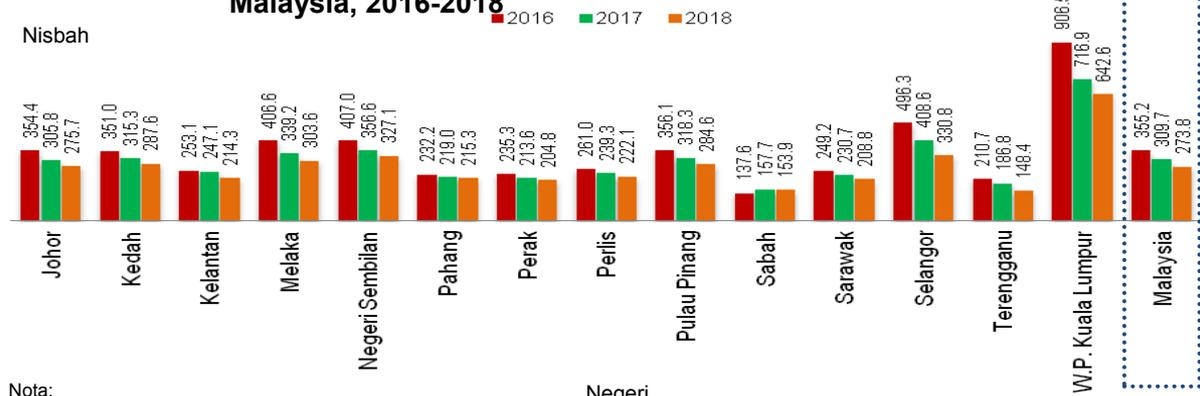
Paparan 1: Jenayah terpilih



JENAYAH INDEKS

Nisbah jenayah indeks bagi 100,000 penduduk di Malaysia pada 2018 bertambah baik kepada 273.8 berbanding 2017 (309.7). Tujuh buah negeri merekodkan jenayah indeks melebihi paras nasional pada 2018 iaitu W.P. Kuala Lumpur (642.6), Selangor (330.8), Negeri Sembilan (327.1), Melaka (303.6), Kedah (287.6), Pulau Pinang (284.6) dan Johor (275.7). Manakala, Terengganu merekodkan jenayah indeks terendah bagi tahun 2018 (148.4).

Carta 1: Nisbah jenayah indeks bagi 100,000 penduduk mengikut negeri, Malaysia, 2016-2018



Nota:

- 1) Pengiraan nisbah menggunakan anggaran penduduk
- 2) W.P. Kuala Lumpur termasuk W.P. Putrajaya
- 3) Sabah termasuk W.P. Labuan

Sumber data: Polis Diraja Malaysia

Kedua-dua jenayah kekerasan dan harta benda masing-masing menurun 20.9 peratus (16,902 kes) dan 7.8 peratus (71,760 kes) pada 2018.

Jadual 1: Jenayah indeks mengikut jenis jenayah, Malaysia, 2016-2018

Jenis jenayah	2016	2017	2018
Kekerasan	22,326	21,366	16,902
Harta benda	90,028	77,802	71,760

Sumber data: Polis Diraja Malaysia

Agenda 2030 dalam pembangunan mampan mempunyai tiga dimensi iaitu sosial, ekonomi dan alam sekitar. Agenda 2030 ini telah dipersetujui oleh pemimpin dunia pada September 2015 pada Sesi ke-70 Perhimpunan Agung Pertubuhan Bangsa-bangsa Bersatu. *Sustainable Development Goals* (SDG) mengandungi 17 Matlamat dan 169 Sasaran untuk dicapai pada tahun 2030.

Indikator SDG yang berkaitan dengan Statistik Jenayah adalah di bawah Matlamat 16 (Urustadbir, adil dan keamanan), Sasaran 16.1 dan diukur melalui Indikator 16.1.1: Bilangan mangsa pembunuhan bagi setiap 100,000 penduduk mengikut jantina dan umur.

Malaysia menggunakan indikator proksi bagi 16.1.1: Bilangan jenayah kekerasan yang dilaporkan mengikut negeri dan jenis jenayah. Indikator ini menunjukkan trend menurun dari 2016 hingga 2018 iaitu bilangan kes bunuh yang dilaporkan pada tahun 2018 berkurang 29.2 peratus kepada 323 kes berbanding 456 kes (2016).

Jadual 2: Bilangan jenayah kekerasan (bunuh) yang dilaporkan, Malaysia, 2016-2018

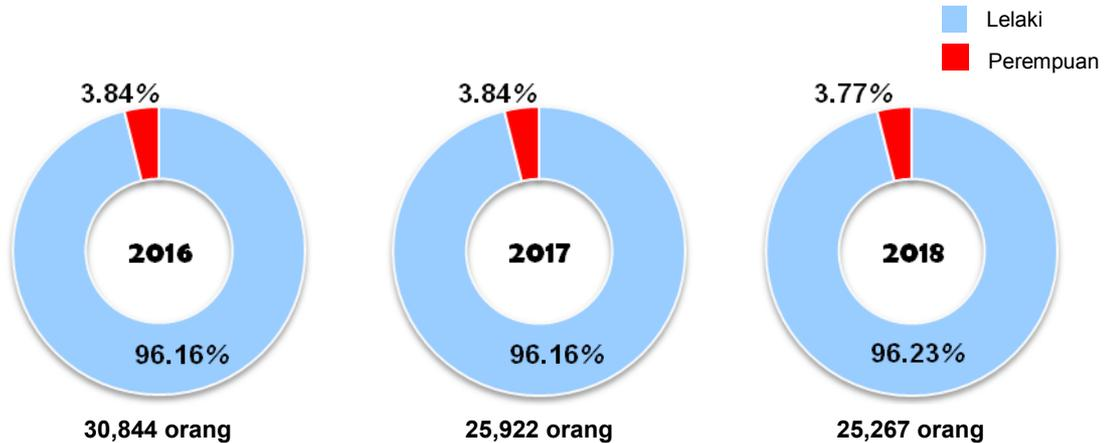
Jenis jenayah kekerasan	2016	2017	2018
Bunuh	456	379	323

Sumber data: Polis Diraja Malaysia

DADAH

Bilangan penagih dadah yang ditahan oleh Agensi Antidadah Kebangsaan Malaysia pada 2018 menurun kepada 25,267 orang berbanding 25,922 orang pada 2017 dan 30,844 orang pada 2016. Majoriti penagih dadah adalah lelaki (96.2 peratus).

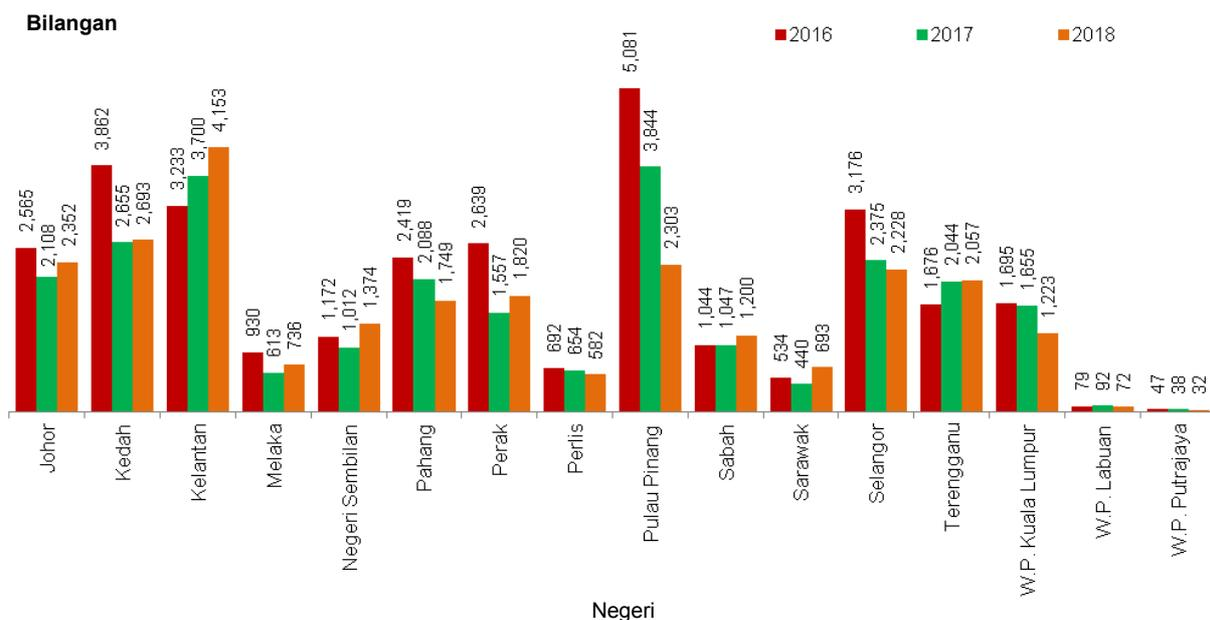
Carta 2: Penagih dadah mengikut jantina, Malaysia, 2016-2018



Sumber data: Agensi Antidadah Kebangsaan Malaysia

Bagi tempoh 2016 hingga 2018, bilangan penagih dadah menurun di enam negeri iaitu Pahang, Perlis, Selangor, Pulau Pinang, W.P. Kuala Lumpur dan W.P. Putrajaya. Manakala, tiga buah negeri mencatatkan trend peningkatan bilangan penagih dadah iaitu Kelantan, Terengganu dan Sabah.

Carta 3: Penagih dadah mengikut negeri, Malaysia, 2016-2018



Sumber data: Agensi Antidadah Kebangsaan Malaysia

RASUAH

Bilangan kertas siasatan yang dibuka oleh Suruhanjaya Pencegahan Rasuah Malaysia (SPRM) merekodkan penurunan 8.0 peratus kepada 766 kes pada 2018. Antara jenis kesalahan, bilangan kertas siasatan yang semakin meningkat pada 2018 adalah kesalahan tuntutan palsu (231 kes) dan salah guna kedudukan (101 kes).

Dalam tempoh yang sama, bilangan tangkapan yang dibuat oleh SPRM meningkat 1.7 peratus dan kesalahan salah guna kedudukan mencatatkan peningkatan tangkapan tertinggi iaitu 72.2 peratus.

Jadual 3: Kertas siasatan dan tangkapan, Malaysia, 2017 dan 2018

Jenis Kesalahan	Kertas siasatan			Tangkapan		
	2017	2018	YoY (%)	2017	2018	YoY(%)
Jumlah	833	766	-8.0	879	894	1.7
Menerima rasuah	280	246	-12.1	408	394	-3.4
Memberi rasuah	168	91	-45.8	240	124	-48.3
Tuntutan palsu	203	231	13.8	142	232	63.4
Salah guna kedudukan	81	101	24.7	54	93	72.2
Lain-lain kesalahan	101	97	-4.0	35	51	45.7

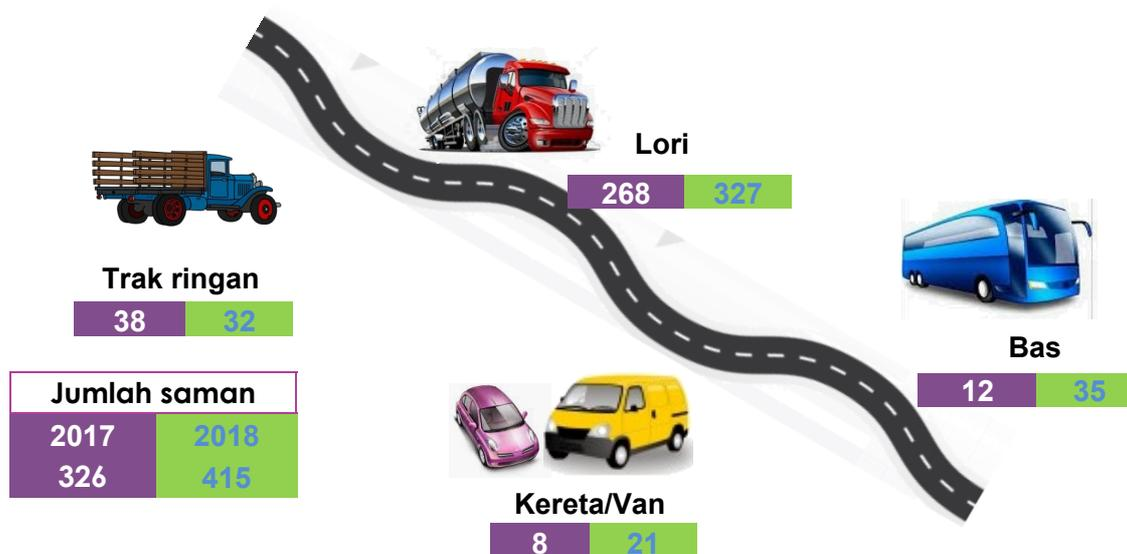
YoY: Tahun ke Tahun

Sumber data: Suruhanjaya Pencegahan Rasuah Malaysia

ALAM SEKITAR

Bilangan saman yang dikeluarkan bagi pelepasan asap hitam oleh Jabatan Alam Sekitar (JAS) pada 2018 meningkat 27.3 peratus kepada 415 saman daripada 326 saman pada 2017. Saman tertinggi dikeluarkan adalah lori (327), diikuti oleh bas (35), trak ringan (32) dan kereta/van (21).

Paparan 4: Bilangan saman yang dikeluarkan bagi pelepasan asap hitam mengikut jenis kenderaan, Malaysia, 2017 dan 2018

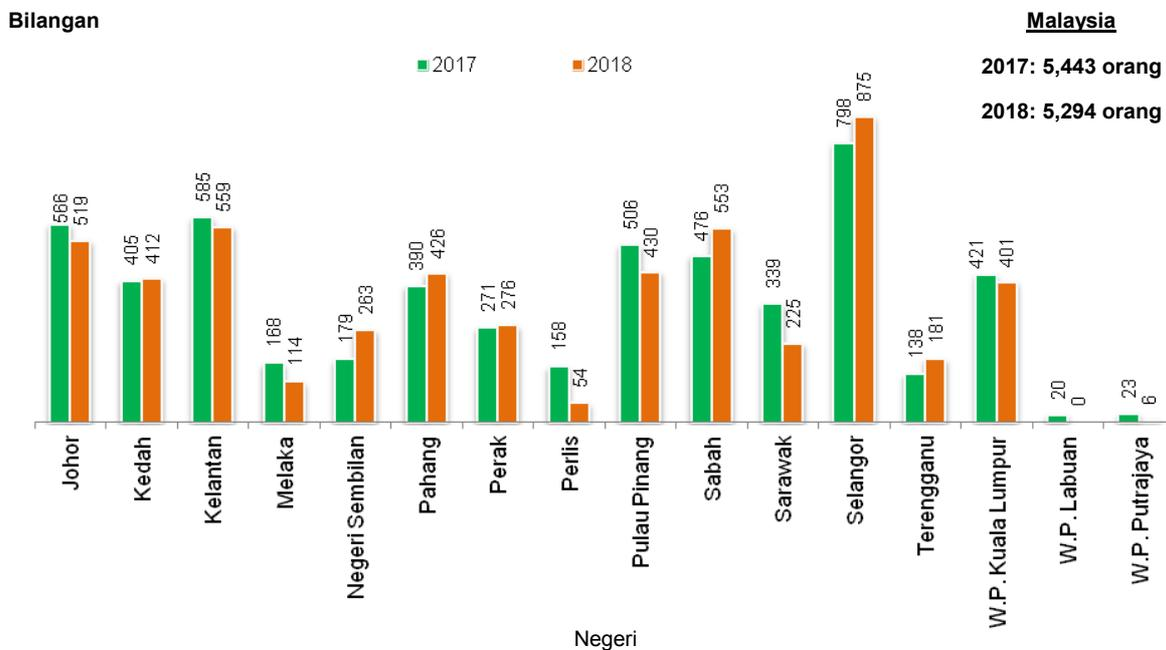


Sumber data: Jabatan Alam Sekitar

JENAYAH LAIN

Bilangan pesalah juvana menurun 2.7 peratus pada 2018 (5,294) berbanding 2017 (5,443). Selangor merekodkan pesalah juvana tertinggi iaitu 875 orang diikuti oleh Kelantan (559), Sabah (553) dan Johor (519). Sementara itu, tiada pesalah juvana dilaporkan di W.P. Labuan.

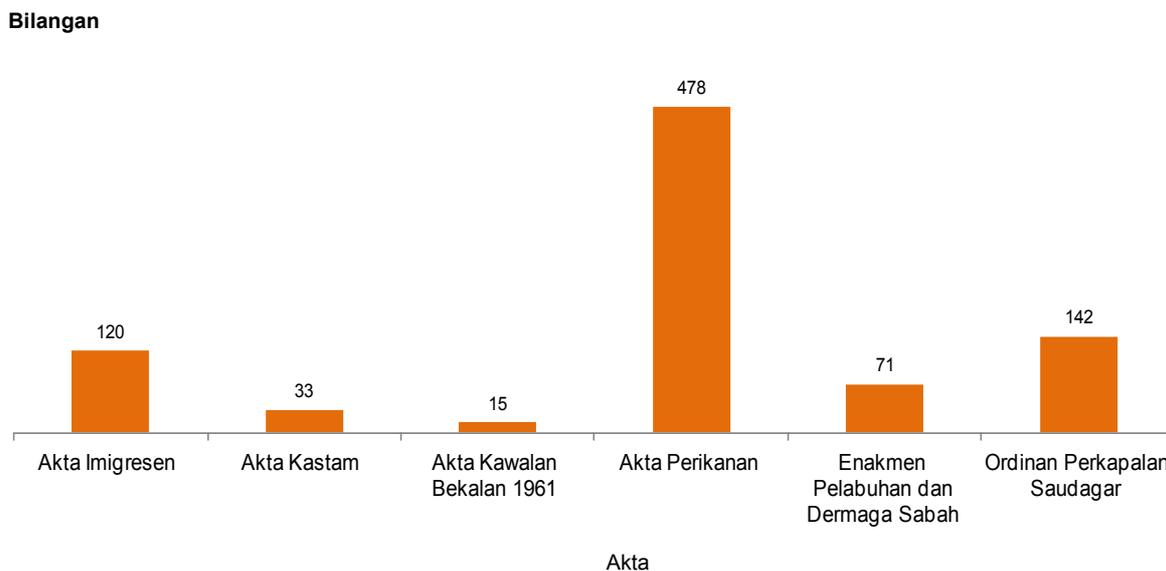
Carta 4: Pesalah juvana mengikut negeri, Malaysia 2017 dan 2018



Sumber data: Jabatan Kebajikan Masyarakat

Tiga kesalahan utama yang dilaporkan oleh Agensi Penguatkuasaan Maritim Malaysia pada 2018 adalah Akta Perikanan (478 kesalahan), Ordinan Perkapalan Saudagar (142 kesalahan) dan Akta Imigresen (120 kesalahan).

Carta 5: Kesalahan utama terpilih mengikut Akta, Malaysia, 2018



Sumber data: Agensi Penguatkuasaan Maritim Malaysia

Muka surat ini sengaja dibiarkan kosong
This page is deliberately left blank

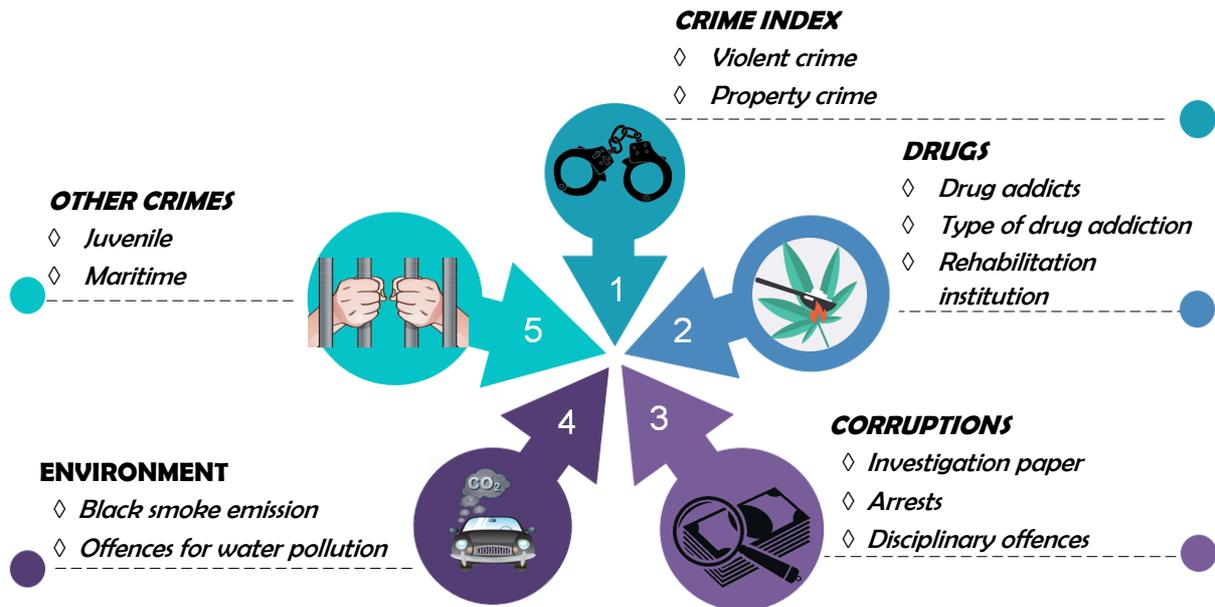


INTRODUCTION

The publication of *Crime Statistics, Malaysia, 2019* presents selected crime statistics namely *Crimes Index, Drugs, Corruptions, Environment and Other Crimes*. This statistics based on the administrative records obtained from various agencies .

The publication contains 26 tables of selected crime as follows:

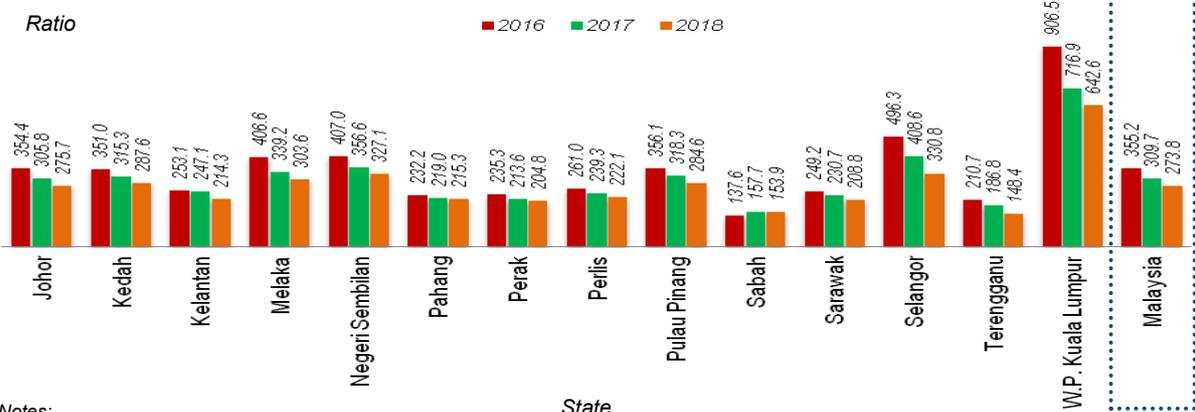
Exhibit 1: Selected Crime



CRIME INDEX

Crime index ratio per 100,000 population for Malaysia in 2018 improved to 273.8 as compared to 2017 (309.7). Seven states recorded crime index above than national level in 2018 namely W.P. Kuala Lumpur (642.6), Selangor (330.8), Negeri Sembilan (327.1), Melaka (303.6), Kedah (287.6), Pulau Pinang (284.6) and Johor (275.7). Meanwhile, Terengganu recorded the lowest crime index for 2018 (148.4).

Chart 1: Crime index ratio per 100,000 population by state, Malaysia, 2016-2018



Notes:

- 1) Derivation ratio using estimate population
- 2) W.P. Kuala Lumpur includes W.P. Putrajaya
- 3) Sabah includes W.P. Labuan

Data source: Royal Malaysia Police

Both violent and property crimes declined 20.9 per cent (16,902 cases) and 7.8 per cent (71,760 cases) respectively in 2018.

Table 1: Crime Index by type of crimes, Malaysia, 2016-2018

Type of crimes	2016	2017	2018
Violent	22,326	21,366	16,902
Property	90,028	77,802	71,760

Data source: Royal Malaysia Police

The 2030 Agenda in sustainable development has three dimensions namely social, economy and environment. This 2030 Agenda was agreed by world leaders in September 2015 at the 70th Session of the United Nation General Assembly. Sustainable Development Goals (SDG) consist of 17 Goals and 169 Targets to be achieved in 2030.

SDG Indicator related to Crime Statistics is in Goal 16 (Peace, Justice and Strong Institution), Target 16.1 and measured using indicator 16.1.1: Number of victims of intentional homicide per 100,000 populations by sex and age.

Malaysia uses proxy indicator for 16.1.1: Number of reported violent crime by state and type of crime. This indicator showed a downward trend from 2016 till 2018, with the number of reported murder cases in 2018 declined 29.2 per cent to 323 cases as compared to 456 cases (2016).

Table 2: Number of reported violent crimes (murder), Malaysia, 2016-2018

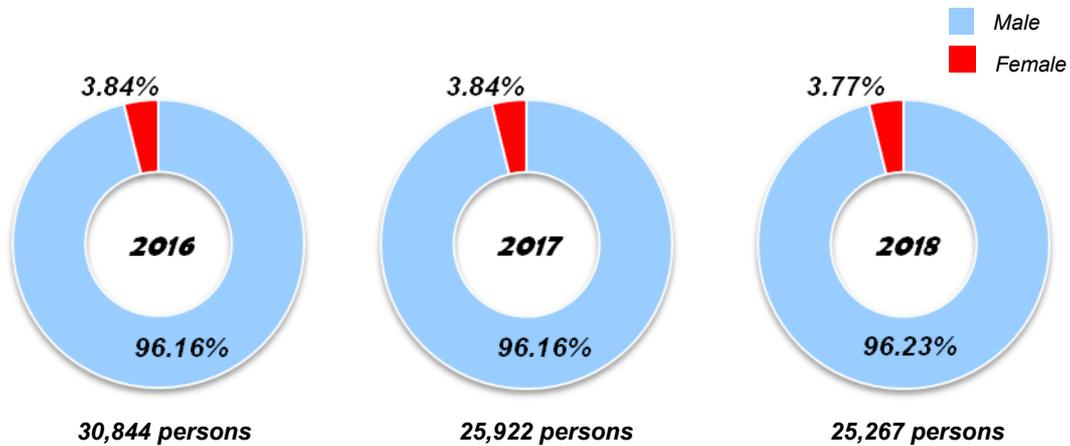
Type of violent crime	2016	2017	2018
Murder	456	379	323

Data source: Royal Malaysia Police

DRUGS

The number of drug addicts detained by the National Anti-Drugs Agency Malaysia in 2018 has decreased to 25,267 persons as compared to 25,922 persons in 2017 and 30,844 persons in 2016. The majority of the drug addicts was male (96.2 per cent).

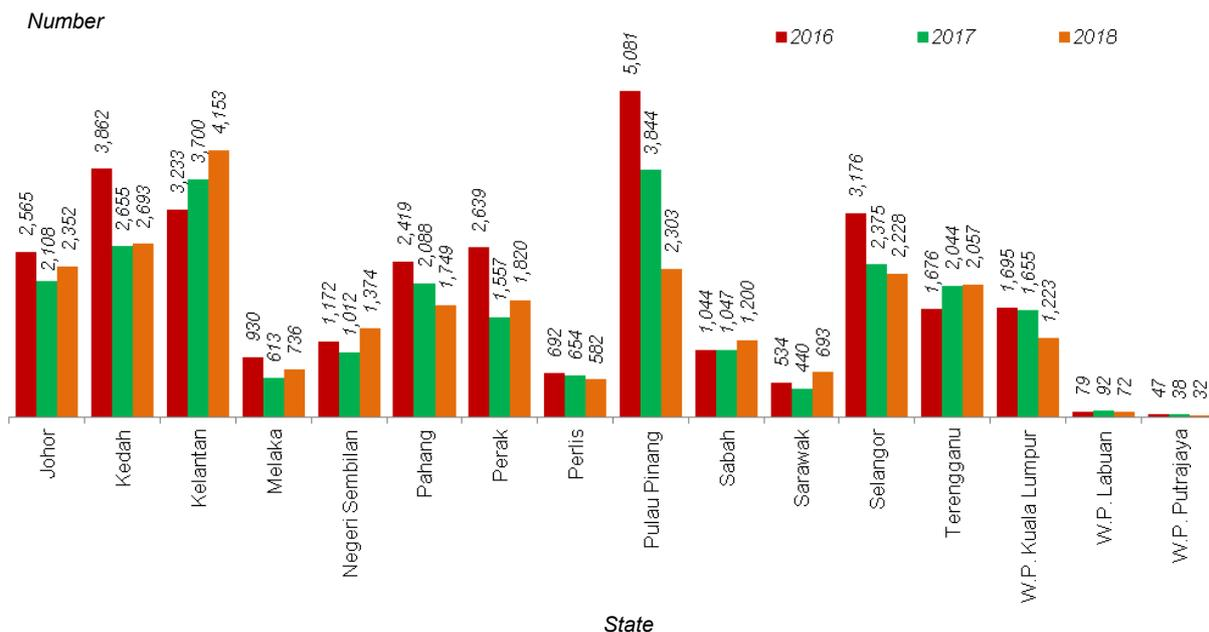
Chart 2: Drug addicts by sex, Malaysia, 2016-2018



Data source: National Anti-Drugs Agency Malaysia

For the period of 2016 to 2018, the number of drug addicts has decreased in six states namely Pahang, Perlis, Selangor, Pulau Pinang, W.P. Kuala Lumpur and W.P. Putrajaya. On the contrary, three states registered an increasing trend of the number of drug addicts namely Kelantan, Terengganu and Sabah.

Chart 3: Drug addicts by state, Malaysia, 2016-2018



Data source: National Anti-Drugs Agency Malaysia

CORRUPTION

The number of investigation papers opened by the Malaysia Anti-Corruption Commission (MACC) in 2018 recorded a decline of 8.0 per cent to 766 cases. Among the type of offences, the number of investigation papers for false claims and misuse position increased to 231 cases and 101 cases respectively in 2018.

During the same period, number of arrests made by the MACC increased 1.7 per cent and misuse position offence posted the highest arrests of 72.2 per cent.

Table 3: Investigation papers and arrests, Malaysia, 2017 and 2018

Type of offence	Investigation paper			Arrest		
	2017	2018	YoY (%)	2017	2018	YoY(%)
Total	833	766	-8.0	879	894	1.7
Accepting bribery	280	246	-12.1	408	394	-3.4
Giving bribery	168	91	-45.8	240	124	-48.3
False claims	203	231	13.8	142	232	63.4
Misuse position	81	101	24.7	54	93	72.2
Others offences	101	97	-4.0	35	51	45.7


YoY: Year on Year

Data source: Malaysia Anti-Corruption Commission

ENVIRONMENT

The number of summonses issued for black smoke emission by the Department of Environment (DOE) in 2018 increased 27.3 per cent to 415 summonses from 326 summonses in 2017. The highest summons issued was for lorry (327) followed by bus (35), light truck (32) and car/van (21).

Exhibit 4: Number of summonses issued for black smoke emission by type of vehicles, Malaysia, 2017 and 2018

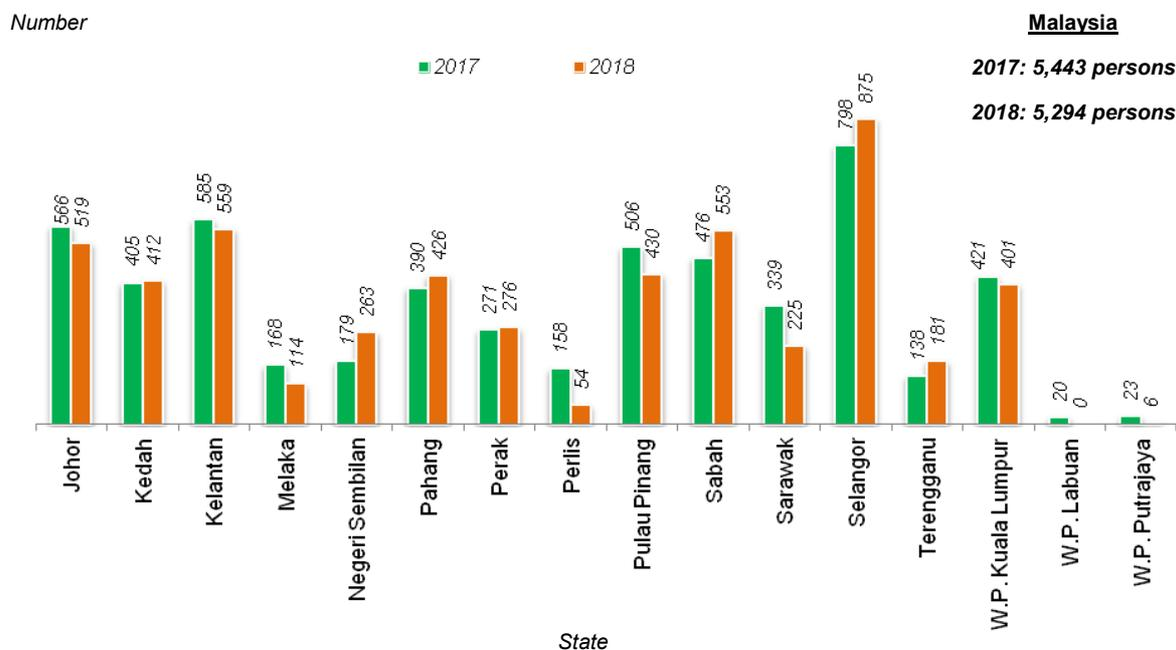


Data source: Department of Environment

OTHER CRIMES

The number of juvenile offenders decreased 2.7 per cent in 2018 (5,294) as compared to 2017 (5,443). Selangor recorded the highest juvenile offenders of 875 followed by Kelantan (559), Sabah (553) and Johor (519). Meanwhile, there was no juvenile offenders reported in W.P. Labuan.

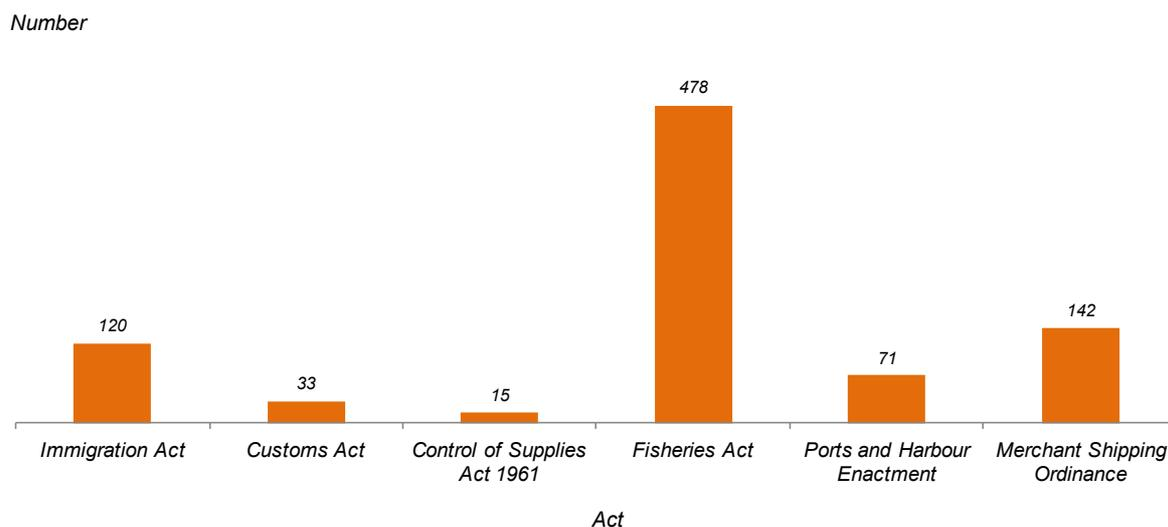
Chart 4: Juvenile offenders by state, Malaysia, 2017 and 2018



Data source: Department of Social Welfare

There were three main offences reported by Malaysian Maritime Enforcement Agency in 2018 namely Fisheries Act (478 offences), Merchant Shipping Ordinance (142 offences) and Immigration Act (120 offences).

Chart 5: Selected offences by act, Malaysia, 2018



Data source: Malaysian Maritime Enforcement Agency

Muka surat ini sengaja dibiarkan kosong
This page is deliberately left blank



JADUAL STATISTIK
STATISTICAL TABLES

Muka surat ini sengaja dibiarkan kosong
This page is deliberately left blank



JENAYAH INDEKS
CRIME INDEX

1

Muka surat ini sengaja dibiarkan kosong
This page is deliberately left blank

Jadual 1.1 : Jenayah indeks mengikut negeri, Malaysia, 2016-2018

Table 1.1 : Crime index by state, Malaysia, 2016-2018

Negeri State	Tahun Year	Jumlah Total	Jenayah kekerasan Violent crime	Jenayah harta benda Property crime
Malaysia	2016	112,355	22,327	90,028
	2017	99,162	21,360	77,802
	2018	88,662	16,902	71,760
Johor	2016	12,941	2,820	10,121
	2017	11,307	2,578	8,729
	2018	10,338	1,880	8,458
Kedah	2016	7,440	1,239	6,201
	2017	6,759	996	5,763
	2018	6,221	989	5,232
Kelantan	2016	4,548	543	4,005
	2017	4,520	600	3,920
	2018	3,987	511	3,476
Melaka	2016	3,664	1,154	2,510
	2017	3,097	842	2,255
	2018	2,800	621	2,179
Negeri Sembilan	2016	4,474	1,084	3,390
	2017	3,973	884	3,089
	2018	3,673	831	2,842
Pahang	2016	3,777	651	3,126
	2017	3,601	650	2,951
	2018	3,584	572	3,012
Perak	2016	5,841	1,295	4,546
	2017	5,326	1,140	4,186
	2018	5,128	1,005	4,123
Perlis	2016	655	109	546
	2017	603	132	471
	2018	563	126	437
Pulau Pinang	2016	6,116	1,038	5,078
	2017	5,551	1,078	4,473
	2018	5,017	890	4,127
Sabah ^a	2016	5,367	647	4,720
	2017	6,236	761	5,475
	2018	6,151	580	5,571
Sarawak	2016	6,826	953	5,873
	2017	6,381	876	5,505
	2018	5,830	811	5,019
Selangor	2016	31,223	6,611	24,612
	2017	26,069	6,470	19,599
	2018	21,420	4,658	16,762
Terengganu	2016	2,494	407	2,087
	2017	2,257	354	1,903
	2018	1,823	291	1,532
W.P. Kuala Lumpur ^b	2016	16,989	3,776	13,213
	2017	13,482	3,999	9,483
	2018	12,127	3,137	8,990

Sumber: Polis Diraja Malaysia
Source: Royal Malaysia Police

Nota/Notes

^a Termasuk W.P. Labuan
Includes W.P. Labuan

^b Termasuk W.P. Putrajaya
Includes W.P. Putrajaya

Jadual 1.2 : Nisbah jenayah indeks, jenayah indeks dan penduduk mengikut negeri, Malaysia, 2016-2018

Table 1.2 : Crime index ratio, crime index and population by state, Malaysia, 2016-2018

Negeri <i>State</i>	Tahun <i>Year</i>	Nisbah jenayah Indeks <i>Crime index ratio</i>	Jenayah indeks <i>Crime Index</i>	Penduduk <i>Population</i> ('000)
Malaysia	2016	355.2	112,355	31,633.4
	2017	309.7	99,162	32,022.5
	2018	273.8	88,662	32,382.3
Johor	2016	354.4	12,941	3,651.8
	2017	305.8	11,307	3,697.0
	2018	275.7	10,338	3,749.4
Kedah	2016	351.0	7,440	2,119.7
	2017	315.3	6,759	2,143.9
	2018	287.6	6,221	2,163.0
Kelantan	2016	253.1	4,548	1,796.7
	2017	247.1	4,520	1,829.0
	2018	214.3	3,987	1,860.5
Melaka	2016	406.6	3,664	901.1
	2017	339.2	3,097	913.1
	2018	303.6	2,800	922.4
Negeri Sembilan	2016	407.0	4,474	1,099.3
	2017	356.6	3,973	1,114.0
	2018	327.1	3,673	1,122.9
Pahang	2016	232.2	3,777	1,626.7
	2017	218.6	3,601	1,647.0
	2018	215.3	3,584	1,664.7
Perak	2016	235.3	5,841	2,482.1
	2017	213.6	5,326	2,493.2
	2018	204.8	5,128	2,503.5
Perlis	2016	261.0	655	251.0
	2017	239.3	603	252.0
	2018	222.1	563	253.5
Pulau Pinang	2016	356.1	6,116	1,717.7
	2017	318.3	5,551	1,744.1
	2018	284.6	5,017	1,762.8
Sabah	2016	137.6	5,367	3,899.6
	2017	157.7	6,236	3,953.5
	2018	153.9	6,151	3,997.4
Sarawak	2016	249.2	6,826	2,738.7
	2017	230.7	6,381	2,766.3
	2018	208.8	5,830	2,791.7
Selangor	2016	496.3	31,223	6,291.5
	2017	408.6	26,069	6,380.7
	2018	330.8	21,420	6,475.0
Terengganu	2016	210.7	2,494	1,183.4
	2017	186.8	2,257	1,208.0
	2018	148.4	1,823	1,228.3
W.P. Kuala Lumpur	2016	906.5	16,989	1,874.1
	2017	716.9	13,482	1,880.7
	2018	642.6	12,127	1,887.2

Nota/Note:

Anggaran penduduk pertengahan tahun berasaskan Banci Penduduk dan Perumahan Malaysia 2010
The mid-year population estimate based on the Population and Housing Census Malaysia 2010

Sumber: Polis Diraja Malaysia
Jabatan Perangkaan Malaysia
*Source: Royal Malaysia Police
Department of Statistics Malaysia*

Jadual 1.3 : Jenayah indeks mengikut kontinjen, daerah PDRM dan jenis jenayah, Malaysia, 2016-2018

Table 1.3 : Crime index by contingent, PDRM district and type of crime, Malaysia, 2016-2018

Kontinjen/Daerah PDRM <i>Contingent/ PDRM District</i>	Tahun <i>Year</i>	Jumlah <i>Total</i>	Jenayah kekerasan <i>Violent crime</i>	Jenayah harta benda <i>Property crime</i>
Johor	2016	12,941	2,820	10,121
	2017	11,307	2,578	8,729
	2018	10,338	1,880	8,458
Batu Pahat	2016	781	160	621
	2017	681	123	558
	2018	688	104	584
Iskandar Puteri	2016	-	-	-
	2017	922	195	727
	2018	933	149	784
Johor Bahru Selatan	2016	3,779	977	2,802
	2017	3,231	956	2,275
	2018	2,516	474	2,042
Johor Bahru Utara	2016	2,156	528	1,628
	2017	1,649	412	1,237
	2018	1,649	343	1,306
Kluang	2016	682	156	526
	2017	652	117	535
	2018	602	125	477
Kota Tinggi	2016	565	109	456
	2017	583	89	494
	2018	542	67	475
Kulaijaya	2016	773	156	617
	2017	772	209	563
	2018	749	202	547
Ledang	2016	270	50	220
	2017	234	44	190
	2018	207	33	174
Mersing	2016	154	42	112
	2017	151	31	120
	2018	129	29	100
Muar	2016	354	56	298
	2017	298	64	234
	2018	296	49	247
Nusajaya	2016	981	193	788
	2017	4	1	3
	2018	-	-	-
Pontian	2016	293	63	230
	2017	286	39	247
	2018	283	55	228
Segamat	2016	352	57	295
	2017	370	45	325
	2018	360	61	299
Seri Alam	2016	1,801	273	1,528
	2017	1,474	253	1,221
	2018	1,384	189	1,195

Sumber: Polis Diraja Malaysia
Source: Royal Malaysia Police

Jadual 1.3 : Jenayah indeks mengikut kontinjen, daerah PDRM dan jenis jenayah, Malaysia, 2016-2018 (samb.)

Table 1.3 : Crime index by contingent, PDRM district and type of crime, Malaysia, 2016-2018 (cont'd)

Kontinjen/Daerah PDRM <i>Contingent/ PDRM District</i>	Tahun <i>Year</i>	Jumlah <i>Total</i>	Jenayah kekerasan <i>Violent crime</i>	Jenayah harta benda <i>Property crime</i>
Kedah	2016	7,439	1,239	6,201
	2017	6,759	996	5,763
	2018	6,221	989	5,232
Baling	2016	420	69	351
	2017	320	65	255
	2018	336	55	281
Bandar Bharu	2016	72	20	52
	2017	68	11	57
	2018	66	15	51
Kota Setar	2016	1,992	343	1,649
	2017	1,552	165	1,387
	2018	1,407	196	1,211
Kuala Muda	2016	2,056	365	1,691
	2017	2,077	372	1,705
	2018	1,973	371	1,602
Kubang Pasu	2016	792	118	674
	2017	765	92	673
	2018	594	93	501
Kulim	2016	1,058	149	909
	2017	1,018	171	847
	2018	858	131	727
Langkawi	2016	447	59	388
	2017	395	42	353
	2018	409	54	355
Padang Terap	2016	106	25	81
	2017	121	21	100
	2018	116	26	90
Pendang	2016	244	50	194
	2017	237	29	208
	2018	237	29	208
Sik	2016	106	20	86
	2017	66	11	55
	2018	70	6	64
Yan	2016	146	20	126
	2017	140	17	123
	2018	155	13	142

Sumber: Polis Diraja Malaysia
Source: Royal Malaysia Police

Jadual 1.3 : Jenayah indeks mengikut kontinjen, daerah PDRM dan jenis jenayah, Malaysia, 2016-2018 (samb.)

Table 1.3 : Crime index by contingent, PDRM district and type of crime, Malaysia, 2016-2018 (cont'd)

Kontinjen/Daerah PDRM <i>Contingent/ PDRM District</i>	Tahun <i>Year</i>	Jumlah <i>Total</i>	Jenayah kekerasan <i>Violent crime</i>	Jenayah harta benda <i>Property crime</i>
Kelantan	2016	4,548	543	4,005
	2017	4,520	600	3,920
	2018	3,987	511	3,476
Bachok	2016	375	85	290
	2017	309	56	253
	2018	258	41	217
Gua Musang	2016	233	41	192
	2017	198	34	164
	2018	149	26	123
Jeli	2016	46	8	38
	2017	49	6	43
	2018	52	9	43
Kota Bharu	2016	1,861	127	1,734
	2017	2,000	188	1,812
	2018	1,597	168	1,429
Kuala Krai	2016	256	47	209
	2017	254	44	210
	2018	189	27	162
Machang	2016	233	22	211
	2017	215	38	177
	2018	380	29	351
Pasir Mas	2016	511	65	446
	2017	482	56	426
	2018	426	51	375
Pasir Puteh	2016	405	65	340
	2017	398	61	337
	2018	390	48	342
Tanah Merah	2016	270	34	236
	2017	264	55	209
	2018	216	51	165
Tumpat	2016	358	49	309
	2017	351	62	289
	2018	330	61	269

Sumber: Polis Diraja Malaysia
Source: Royal Malaysia Police

Jadual 1.3 : Jenayah indeks mengikut kontinjen, daerah PDRM dan jenis jenayah, Malaysia, 2016-2018 (samb.)

Table 1.3 : Crime index by contingent, PDRM district and type of crime, Malaysia, 2016-2018 (cont'd)

Kontinjen/Daerah PDRM <i>Contingent/ PDRM District</i>	Tahun <i>Year</i>	Jumlah <i>Total</i>	Jenayah kekerasan <i>Violent crime</i>	Jenayah harta benda <i>Property crime</i>
Melaka	2016	3,664	1,154	2,510
	2017	3,097	842	2,255
	2018	2,800	621	2,179
Alor Gajah	2016	436	115	321
	2017	376	80	296
	2018	334	67	267
Jasin	2016	254	56	198
	2017	258	67	191
	2018	230	39	191
Melaka Tengah	2016	2,974	983	1,991
	2017	2,463	695	1,768
	2018	2,236	515	1,721
Negeri Sembilan	2016	4,474	1,084	3,390
	2017	3,973	884	3,089
	2018	3,673	831	2,842
Jelebu	2016	85	18	67
	2017	75	19	56
	2018	71	13	58
Jempol	2016	272	61	211
	2017	245	69	176
	2018	240	51	189
Kuala Pilah	2016	279	55	224
	2017	248	50	198
	2018	195	34	161
Nilai	2016	1,244	359	885
	2017	1,169	276	893
	2018	983	261	722
Port Dickson	2016	388	110	278
	2017	342	84	258
	2018	386	96	290
Rembau	2016	171	32	139
	2017	154	16	138
	2018	158	31	127
Seremban	2016	1,741	386	1,355
	2017	1,530	331	1,199
	2018	1,428	310	1,118
Tampin	2016	294	63	231
	2017	210	39	171
	2018	212	35	177

Sumber: Polis Diraja Malaysia
Source: Royal Malaysia Police

Jadual 1.3 : Jenayah indeks mengikut kontinjen, daerah PDRM dan jenis jenayah, Malaysia, 2016-2018 (samb.)

Table 1.3 : Crime index by contingent, PDRM district and type of crime, Malaysia, 2016-2018 (cont'd)

Kontinjen/Daerah PDRM <i>Contingent/ PDRM District</i>	Tahun <i>Year</i>	Jumlah <i>Total</i>	Jenayah kekerasan <i>Violent crime</i>	Jenayah harta benda <i>Property crime</i>
Pahang	2016	3,777	651	3,126
	2017	3,607	656	2,951
	2018	3,584	572	3,012
Bentong	2016	399	67	332
	2017	327	47	280
	2018	536	55	481
Bera	2016	184	31	153
	2017	140	40	100
	2018	130	21	109
Cameron Highland	2016	78	19	59
	2017	76	13	63
	2018	66	23	43
Jerantut	2016	223	47	176
	2017	193	31	162
	2018	191	35	156
Kuala Lipis	2016	136	21	115
	2017	125	13	112
	2018	117	13	104
Kuantan	2016	1,598	257	1,341
	2017	1,644	324	1,320
	2018	1,560	247	1,313
Maran	2016	263	44	219
	2017	254	36	218
	2018	252	35	217
Pekan	2016	170	19	151
	2017	171	33	138
	2018	142	27	115
Raub	2016	117	23	94
	2017	125	22	103
	2018	113	26	87
Rompin	2016	297	44	253
	2017	224	42	182
	2018	179	37	142
Temerloh	2016	312	79	233
	2017	328	55	273
	2018	298	53	245

Sumber: Polis Diraja Malaysia
Source: Royal Malaysia Police

Jadual 1.3 : Jenayah indeks mengikut kontinjen, daerah PDRM dan jenis jenayah, Malaysia, 2016-2018 (samb.)

Table 1.3 : Crime index by contingent, PDRM district and type of crime, Malaysia, 2016-2018 (cont'd)

Kontinjen/Daerah PDRM <i>Contingent/ PDRM District</i>	Tahun <i>Year</i>	Jumlah <i>Total</i>	Jenayah kekerasan <i>Violent crime</i>	Jenayah harta benda <i>Property crime</i>
Perak	2016	5,841	1,295	4,546
	2017	5,326	1,140	4,186
	2018	5,128	1,005	4,123
Batu Gajah	2016	120	28	92
	2017	91	23	68
	2018	92	17	75
Gerik	2016	86	15	71
	2017	78	16	62
	2018	69	15	54
Hilir Perak	2016	602	140	462
	2017	560	128	432
	2018	560	113	447
Ipoh	2016	2,201	508	1,693
	2017	2,081	450	1,631
	2018	1,964	377	1,587
Kampar	2016	195	41	154
	2017	182	36	146
	2018	192	32	160
Kerian	2016	229	51	178
	2017	195	39	156
	2018	192	37	155
Kuala Kangsar	2016	170	26	144
	2017	139	21	118
	2018	120	24	96
Manjung	2016	679	105	574
	2017	622	116	506
	2018	614	99	515
Pengkalan Hulu	2016	27	1	26
	2017	15	2	13
	2018	13	3	10
Perak Tengah	2016	207	20	187
	2017	140	24	116
	2018	92	11	81
Selama	2016	39	9	30
	2017	26	3	23
	2018	33	8	25
Sungai Siput	2016	133	34	99
	2017	135	31	104
	2018	119	35	84
Taiping	2016	796	212	584
	2017	731	170	561
	2018	739	165	574
Tanjong Malim	2016	156	44	112
	2017	148	31	117
	2018	142	20	122
Tapah	2016	201	61	140
	2017	183	50	133
	2017	187	49	138

Sumber: Polis Diraja Malaysia
Source: Royal Malaysia Police

Jadual 1.3 : Jenayah indeks mengikut kontinjen, daerah PDRM dan jenis jenayah, Malaysia, 2016-2018 (samb.)

Table 1.3 : Crime index by contingent, PDRM district and type of crime, Malaysia, 2016-2018 (cont'd)

Kontinjen/Daerah PDRM <i>Contingent/ PDRM District</i>	Tahun <i>Year</i>	Jumlah <i>Total</i>	Jenayah kekerasan <i>Violent crime</i>	Jenayah harta benda <i>Property crime</i>
Perlis	2016	655	109	546
	2017	603	132	471
	2018	563	126	437
Arau	2016	154	34	120
	2017	135	37	98
	2018	142	34	108
Kangar	2016	414	53	361
	2017	361	64	297
	2018	346	79	267
Padang Besar	2016	87	22	65
	2017	107	31	76
	2018	75	13	62
Pulau Pinang	2016	6,116	1,038	5,078
	2017	5,551	1,078	4,473
	2018	5,017	890	4,127
Barat Daya	2016	538	90	448
	2017	521	89	432
	2018	491	64	427
Seberang Perai Selatan	2016	505	135	370
	2017	473	138	335
	2018	416	125	291
Seberang Perai Tengah	2016	2,210	338	1,872
	2017	1,903	322	1,581
	2018	1,744	268	1,476
Seberang Perai Utara	2016	1,154	166	988
	2017	1,107	159	948
	2018	1,003	150	853
Timur Laut	2016	1,709	309	1,400
	2017	1,547	370	1,177
	2018	1,363	283	1,080

Sumber: Polis Diraja Malaysia

Source: Royal Malaysia Police

Jadual 1.3 : Jenayah indeks mengikut kontinjen, daerah PDRM dan jenis jenayah, Malaysia, 2016-2018 (samb.)

Table 1.3 : Crime index by contingent, PDRM district and type of crime, Malaysia, 2016-2018 (cont'd)

Kontinjen/Daerah PDRM <i>Contingent/ PDRM District</i>	Tahun <i>Year</i>	Jumlah <i>Total</i>	Jenayah kekerasan <i>Violent crime</i>	Jenayah harta benda <i>Property crime</i>
Sabah	2016	5,366	647	4,720
	2017	6,236	761	5,475
	2018	6,151	580	5,571
Beaufort	2016	135	16	119
	2017	158	22	136
	2018	188	12	176
Beluran	2016	58	16	42
	2017	77	21	56
	2018	75	14	61
Keningau	2016	227	58	169
	2017	200	39	161
	2018	186	38	148
Kota Belud	2016	154	22	132
	2017	217	33	184
	2018	181	20	161
Kota Kinabalu	2016	1,352	107	1,245
	2017	1,538	151	1,387
	2018	1,431	98	1,333
Kota Kinabatangan	2016	57	18	39
	2017	61	14	47
	2018	80	16	64
Kota Marudu	2016	69	18	51
	2017	102	16	86
	2018	118	11	107
Kudat	2016	59	8	51
	2017	56	14	42
	2018	53	11	42
Kunak	2016	86	12	74
	2017	95	8	87
	2018	49	7	42

Sumber: Polis Diraja Malaysia

Source: Royal Malaysia Police

Jadual 1.3 : Jenayah indeks mengikut kontinjen, daerah PDRM dan jenis jenayah, Malaysia, 2016-2018 (samb.)

Table 1.3 : Crime index by contingent, PDRM district and type of crime, Malaysia, 2016-2018 (cont'd)

Kontinjen/Daerah PDRM <i>Contingent/ PDRM District</i>	Tahun <i>Year</i>	Jumlah <i>Total</i>	Jenayah kekerasan <i>Violent crime</i>	Jenayah harta benda <i>Property crime</i>
Sabah (samb./cont'd)				
Lahad Datu	2016	307	49	258
	2017	284	48	236
	2018	298	49	249
Papar	2016	132	20	112
	2017	287	25	262
	2018	336	42	294
Penampang	2016	431	48	383
	2017	613	75	538
	2018	604	78	526
Ranau	2016	97	20	77
	2017	73	16	57
	2018	66	10	56
Sandakan	2016	475	45	430
	2017	633	86	547
	2018	636	49	587
Semporna	2016	235	27	208
	2017	359	38	321
	2018	409	31	378
Sipitang	2016	118	16	102
	2017	102	6	96
	2018	99	8	91
Tawau	2016	981	85	896
	2017	1,007	97	910
	2018	900	29	871
Tenom	2016	52	11	41
	2017	46	11	35
	2018	51	15	36
Tuaran	2016	125	26	99
	2017	124	21	103
	2018	124	16	108
W.P. Labuan	2016	216	24	192
	2017	204	20	184
	2018	266	25	241

Sumber: Polis Diraja Malaysia
Source: Royal Malaysia Police

Jadual 1.3 : Jenayah indeks mengikut kontinjen, daerah PDRM dan jenis jenayah, Malaysia, 2016-2018 (samb.)

Table 1.3 : Crime index by contingent, PDRM district and type of crime, Malaysia, 2016-2018 (cont'd)

Kontinjen/Daerah PDRM <i>Contingent/ PDRM District</i>	Tahun <i>Year</i>	Jumlah <i>Total</i>	Jenayah kekerasan <i>Violent crime</i>	Jenayah harta benda <i>Property crime</i>
Sarawak	2016	6,826	953	5,873
	2017	6,381	876	5,505
	2018	5,830	811	5,019
Bau	2016	55	14	41
	2017	48	9	39
	2018	128	86	42
Belaga	2016	72	17	55
	2017	73	6	67
	2018	48	10	38
Betong	2016	76	7	69
	2017	63	18	45
	2018	68	6	62
Bintulu	2016	682	72	610
	2017	585	63	522
	2018	463	34	429
Dalat	2016	34	3	31
	2017	33	7	26
	2018	26	10	16
Julau	2016	13	3	10
	2017	11	5	6
	2018	8	3	5
Kanowit	2016	24	2	22
	2017	28	5	23
	2018	15	8	7
Kapit	2016	72	16	56
	2017	68	11	57
	2018	48	8	40

Sumber: Polis Diraja Malaysia
Source: Royal Malaysia Police

Jadual 1.3 : Jenayah indeks mengikut kontinjen, daerah PDRM dan jenis jenayah, Malaysia, 2016-2018 (samb.)

Table 1.3 : Crime index by contingent, PDRM district and type of crime, Malaysia, 2016-2018 (cont'd)

Kontinjen/Daerah PDRM <i>Contingent/ PDRM District</i>	Tahun <i>Year</i>	Jumlah <i>Total</i>	Jenayah kekerasan <i>Violent crime</i>	Jenayah harta benda <i>Property crime</i>
Sarawak (samb./cont'd)				
Kota Samarahan	2016	303	45	258
	2017	330	45	285
	2018	347	31	316
Kuching	2016	1,595	203	1,392
	2017	1,554	180	1,374
	2018	1,262	101	1,161
Lawas	2016	54	8	46
	2017	41	4	37
	2018	67	26	41
Limbang	2016	72	18	54
	2017	73	15	58
	2018	94	48	46
Lubok Antu	2016	15	6	9
	2017	32	2	30
	2018	34	5	29
Lundu	2016	93	15	78
	2017	64	7	57
	2018	48	9	39
Marudi	2016	76	26	50
	2017	60	21	39
	2018	122	89	33
Matu Daro	2016	27	8	19
	2017	25	3	22
	2018	34	10	24
Meradong	2016	35	7	28
	2017	37	7	30
	2018	67	30	37
Miri	2016	1,159	187	972
	2017	978	163	815
	2018	895	74	821

Sumber: Polis Diraja Malaysia
Source: Royal Malaysia Police

Jadual 1.3 : Jenayah indeks mengikut kontinjen, daerah PDRM dan jenis jenayah, Malaysia, 2016-2018 (samb.)

Table 1.3 : Crime index by contingent, PDRM district and type of crime, Malaysia, 2016-2018 (cont'd)

Kontinjen/Daerah PDRM <i>Contingent/ PDRM District</i>	Tahun <i>Year</i>	Jumlah <i>Total</i>	Jenayah kekerasan <i>Violent crime</i>	Jenayah harta benda <i>Property crime</i>
Sarawak (samb./cont'd)				
Mukah	2016	81	17	64
	2017	84	10	74
	2018	96	13	83
Padawan	2016	906	105	801
	2017	908	78	830
	2018	780	60	720
Saratok	2016	32	1	31
	2017	34	8	26
	2018	25	11	14
Sarikei	2016	206	26	180
	2017	177	28	149
	2018	158	9	149
Serian	2016	130	19	111
	2017	145	25	120
	2018	121	18	103
Sibu	2016	810	104	706
	2017	756	122	634
	2018	697	71	626
Simunjan	2016	53	7	46
	2017	34	5	29
	2018	39	9	30
Song	2016	7	3	4
	2017	7	3	4
	2018	12	2	10
Sri Aman	2016	118	9	109
	2017	116	21	95
	2018	99	26	73
Tatau	2016	26	5	21
	2017	17	5	12
	2018	29	4	25

Sumber: Polis Diraja Malaysia
Source: Royal Malaysia Police

Jadual 1.3 : Jenayah indeks mengikut kontinjen, daerah PDRM dan jenis jenayah, Malaysia, 2016-2018 (samb.)

Table 1.3 : Crime index by contingent, PDRM district and type of crime, Malaysia, 2016 -2018 (cont'd)

Kontinjen/Daerah PDRM <i>Contingent/ PDRM District</i>	Tahun <i>Year</i>	Jumlah <i>Total</i>	Jenayah kekerasan <i>Violent crime</i>	Jenayah harta benda <i>Property crime</i>
Selangor	2016	31,223	6,611	24,612
	2017	26,069	6,470	19,599
	2018	21,420	4,658	16,762
Ampang Jaya	2016	3,104	555	2,549
	2017	2,667	707	1,960
	2018	2,399	571	1,828
Gombak	2016	3,716	854	2,862
	2017	3,084	838	2,246
	2018	2,494	563	1,931
Hulu Selangor	2016	493	88	405
	2017	482	110	372
	2018	455	98	357
Kajang	2016	3,936	701	3,235
	2017	3,612	971	2,641
	2018	2,403	497	1,906
Klang Selatan	2016	2,374	670	1,704
	2017	2,192	582	1,610
	2018	1,927	502	1,425
Klang Utara	2016	1,643	439	1,204
	2017	1,383	392	991
	2018	1,048	273	775
Kuala Langat	2016	752	158	594
	2017	641	151	490
	2018	524	129	395
Kuala Selangor	2016	546	128	418
	2017	418	98	320
	2018	364	78	286
Petaling Jaya	2016	5,005	1,304	3,701
	2017	4,215	1,139	3,076
	2018	3,363	745	2,618
Sabak Bernam	2016	419	67	352
	2017	397	65	332
	2018	359	56	303
Sepang	2016	1,173	258	915
	2017	782	184	598
	2018	703	169	534
Serdang	2016	2,591	433	2,158
	2017	1,820	448	1,372
	2018	1,666	375	1,291
Sg. Buloh	2016	1,490	306	1,184
	2017	1,300	287	1,013
	2018	1,078	219	859
Shah Alam	2016	1,904	280	1,624
	2017	1,611	220	1,391
	2018	1,399	138	1,261
Subang Jaya	2016	2,077	370	1,707
	2017	1,465	278	1,187
	2018	1,238	245	993

Sumber: Polis Diraja Malaysia
Source: Royal Malaysia Police

Jadual 1.3 : Jenayah indeks mengikut kontinjen, daerah PDRM dan jenis jenayah, Malaysia, 2016-2018 (samb.)

Table 1.3 : Crime index by contingent, PDRM district and type of crime, Malaysia, 2016-2018 (cont'd)

Kontinjen/Daerah PDRM <i>Contingent/ PDRM District</i>	Tahun <i>Year</i>	Jumlah <i>Total</i>	Jenayah kekerasan <i>Violent crime</i>	Jenayah harta benda <i>Property crime</i>
Terengganu	2016	2,494	407	2,087
	2017	2,257	354	1,903
	2018	1,823	291	1,532
Besut	2016	498	87	411
	2017	484	88	396
	2018	367	65	302
Dungun	2016	378	83	295
	2017	319	56	263
	2018	284	41	243
Hulu Terengganu	2016	155	26	129
	2017	143	20	123
	2018	103	26	77
Kemaman	2016	413	56	357
	2017	329	43	286
	2018	274	48	226
Kuala Terengganu	2016	751	99	652
	2017	701	97	604
	2018	548	61	487
Marang	2016	190	42	148
	2017	172	29	143
	2018	140	26	114
Setiu	2016	109	14	95
	2017	109	21	88
	2018	107	24	83

Sumber: Polis Diraja Malaysia

Source: Royal Malaysia Police

Jadual 1.3 : Jenayah indeks mengikut kontinjen, daerah PDRM dan jenis jenayah, Malaysia, 2016-2018 (samb.)

Table 1.3 : Crime index by contingent, PDRM district and type of crime, Malaysia, 2016-2018 (cont'd)

Kontinjen/Daerah PDRM <i>Contingent/ PDRM District</i>	Tahun <i>Year</i>	Jumlah <i>Total</i>	Jenayah kekerasan <i>Violent crime</i>	Jenayah harta benda <i>Property crime</i>
W.P. Kuala Lumpur	2016	16,989	3,776	13,213
	2017	13,482	3,999	9,483
	2018	12,127	3,137	8,990
Brickfields	2016	2,754	609	2,145
	2017	2,020	579	1,441
	2018	1,915	418	1,497
Cheras	2016	2,493	458	2,035
	2017	1,942	472	1,470
	2018	1,649	279	1,370
Dang Wangi	2016	4,372	1,061	3,311
	2017	3,606	1,352	2,254
	2018	3,516	1,354	2,162
Sentul	2016	2,925	228	2,697
	2017	2,314	251	2,063
	2018	2,058	208	1,850
Wangsa Maju	2016	3,607	845	2,762
	2017	2,737	718	2,019
	2018	2,494	578	1,916
W.P. Putrajaya	2016	838	575	263
	2017	863	627	236
	2018	495	300	195

Sumber: Polis Diraja Malaysia
Source: Royal Malaysia Police

Jadual 1.4 : Jenayah kekerasan mengikut negeri dan jenis jenayah, Malaysia, 2016-2018

Table 1.4 : Violent crime by state and type of crime, Malaysia, 2016-2018

Kontinjen/Daerah PDRM <i>Contingent/ PDRM District</i>	Tahun <i>Year</i>	Jumlah <i>Total</i>	Bunuh <i>Murder</i>	Rogol <i>Rape</i>	Samun berkawan <i>Gang robbery</i>		Samun <i>Robbery</i>		Mencederakan <i>Causing injury</i>
					Bersenjata api <i>with Firearms</i>	Tanpa bersenjata api <i>without Firearms</i>	Bersenjata api <i>with Firearms</i>	Tanpa bersenjata api <i>without Firearms</i>	
Malaysia	2016	22,327	456	1,886	65	10,907	19	3,463	5,531
	2017	21,360	379	1,835	31	9,779	3	4,309	5,024
	2018	16,902	323	1,648	31	6,543	9	3,688	4,660
Johor	2016	2,820	70	274	10	1,308	3	447	708
	2017	2,578	66	196	1	1,220	-	481	614
	2018	1,880	43	187	2	740	-	330	578
Kedah	2016	1,239	17	165	2	461	2	194	398
	2017	996	21	119	2	333	-	157	364
	2018	989	9	119	2	353	-	169	337
Kelantan	2016	543	10	144	1	71	1	25	291
	2017	600	13	114	2	141	-	78	252
	2018	511	6	101	4	139	-	71	190
Melaka	2016	1,154	13	60	2	610	-	276	193
	2017	842	7	69	1	349	-	240	176
	2018	621	13	51	1	175	-	183	198
Negeri Sembilan	2016	1,084	17	107	2	474	2	223	259
	2017	884	14	91	2	392	-	144	241
	2018	831	9	97	-	288	1	187	249
Pahang	2016	651	15	134	-	234	1	58	209
	2017	650	16	163	1	201	-	81	188
	2018	572	8	109	2	164	-	90	199
Perak	2016	1,295	42	96	8	539	1	197	412
	2017	1,140	35	95	4	426	-	200	380
	2018	1,005	33	104	1	365	2	142	358
Perlis	2016	109	-	31	-	17	-	9	52
	2017	132	2	30	-	25	-	28	47
	2018	126	1	30	-	17	-	33	45
Pulau Pinang	2016	1,038	28	65	2	406	1	224	312
	2017	1,078	17	80	-	481	-	225	275
	2018	890	21	72	-	301	1	200	295
Sabah ^a	2016	647	60	193	3	118	-	60	213
	2017	761	36	211	-	163	-	121	230
	2018	580	37	178	1	71	-	77	216
Sarawak	2016	953	27	138	15	281	2	76	414
	2017	876	27	150	2	238	1	90	368
	2018	811	17	131	3	214	-	88	358
Selangor	2016	6,611	105	305	7	4,028	1	905	1,260
	2017	6,470	83	321	12	3,747	2	1,197	1,108
	2018	4,658	91	294	11	2,314	3	952	993
Terengganu	2016	407	11	81	-	88	1	59	167
	2017	354	5	64	-	79	-	76	130
	2018	291	2	63	1	58	1	42	124
W.P. Kuala Lumpur ^b	2016	3,776	41	93	13	2,272	4	710	643
	2017	3,999	37	132	4	1,984	-	1,191	651
	2018	3,137	33	112	3	1,344	1	1,124	520

Sumber: Polis Diraja Malaysia
Source: Royal Malaysia Police

Nota/Notes

^a Termasuk W.P. Labuan
Includes W.P. Labuan

^b Termasuk W.P. Putrajaya
Includes W.P. Putrajaya

Jadual 1.5 : Jenayah kekerasan mengikut kontinjen, daerah PDRM dan jenis jenayah, Malaysia, 2016-2018

Table 1.5 : Violent crime by contingent, PDRM district and type of crime, Malaysia, 2016-2018

Kontinjen/Daerah PDRM Contingent/ PDRM District	Tahun Year	Jumlah Total	Bunuh Murder	Rogol Rape	Samun berkawan Gang robbery		Samun Robbery		Mencederakan Causing injury
					Bersenjata api with Firearms	Tanpa bersenjata api without Firearms	Bersenjata api with Firearms	Tanpa bersenjata api without Firearms	
Johor	2016	2,820	70	274	10	1,308	3	447	708
	2017	2,578	66	196	1	1,220	-	481	614
	2018	1,853	43	187	2	719	-	324	578
Batu Pahat	2016	160	6	29	1	56	1	28	39
	2017	123	-	23	-	47	-	12	41
	2018	104	3	13	-	33	-	27	28
Iskandar Puteri	2016	-	-	-	-	-	-	-	-
	2017	195	4	9	-	102	-	26	54
	2018	149	4	13	-	53	-	18	61
Johor Bahru Selatan	2016	977	15	42	5	506	2	207	200
	2017	956	23	28	-	528	-	207	170
	2018	474	9	24	1	217	-	108	115
Johor Bahru Utara	2016	528	7	23	-	283	-	86	129
	2017	412	8	16	1	202	-	89	96
	2018	343	5	19	1	148	-	68	102
Kluang	2016	156	4	37	2	47	-	8	58
	2017	117	1	24	-	32	-	15	45
	2018	125	1	18	-	34	-	15	57
Kota Tinggi	2016	109	8	19	-	50	-	21	11
	2017	89	7	13	-	33	-	15	21
	2018	40	2	8	-	-	-	-	30
Kulaijaya	2016	156	7	4	-	76	-	22	47
	2017	209	6	11	-	75	-	64	53
	2018	202	7	20	-	88	-	40	47
Ledang	2016	50	1	12	-	15	-	5	17
	2017	44	1	8	-	21	-	4	10
	2018	33	2	13	-	3	-	2	13
Mersing	2016	42	1	9	-	17	-	8	7
	2017	31	1	6	-	9	-	3	12
	2018	29	-	9	-	7	-	4	9
Muar	2016	56	7	12	1	13	-	4	19
	2017	64	2	12	-	22	-	9	19
	2018	49	2	13	-	14	-	3	17
Nusajaya	2016	193	3	21	1	80	-	15	73
	2017	1	-	-	-	-	-	-	1
	2018	-	-	-	-	-	-	-	-
Pontian	2016	63	2	23	-	14	-	3	21
	2017	39	4	2	-	18	-	7	8
	2018	55	-	7	-	23	-	7	18
Segamat	2016	57	1	11	-	12	-	14	19
	2017	45	2	4	-	15	-	9	15
	2018	61	1	13	-	8	-	14	25
Seri Alam	2016	273	8	32	-	139	-	26	68
	2017	253	7	40	-	116	-	21	69
	2018	189	7	17	-	91	-	18	56

Sumber: Polis Diraja Malaysia
Source: Royal Malaysia Police

Jadual 1.5 : Jenayah kekerasan mengikut kontinjen, daerah PDRM dan jenis jenayah, Malaysia, 2016-2018 (samb.)

Table 1.5 : Violent crime by contingent, PDRM district and type of crime, Malaysia, 2016-2018 (cont'd)

Kontinjen/Daerah PDRM Contingent/ PDRM District	Tahun Year	Jumlah Total	Bunuh Murder	Rogol Rape	Samun berkawan Gang robbery		Samun Robbery		Mencederakan Causing injury
					Bersenjata api with Firearms	Tanpa bersenjata api without Firearms	Bersenjata api with Firearms	Tanpa bersenjata api without Firearms	
Kedah	2016	1,239	17	165	2	461	2	194	398
	2017	996	21	119	2	333	-	157	364
	2018	989	9	119	2	353	-	169	337
Baling	2016	69	2	8	-	17	-	11	31
	2017	65	-	11	-	17	-	8	29
	2018	55	-	5	-	15	-	9	26
Bandar Bharu	2016	20	-	1	-	8	-	4	7
	2017	11	-	1	-	7	-	1	2
	2018	15	-	3	-	5	-	4	3
Kota Setar	2016	343	2	37	-	149	-	61	94
	2017	165	3	22	-	42	-	30	68
	2018	196	1	20	-	83	-	28	64
Kuala Muda	2016	365	6	29	1	169	-	52	108
	2017	372	7	32	1	140	-	65	127
	2018	371	5	32	1	141	-	65	127
Kubang Pasu	2016	118	1	20	1	31	-	19	46
	2017	92	4	6	1	32	-	15	34
	2018	93	-	14	-	29	-	13	37
Kulim	2016	149	4	24	-	52	-	23	46
	2017	171	3	22	-	65	-	19	62
	2018	131	1	17	-	49	-	16	48
Langkawi	2016	59	1	16	-	5	2	4	31
	2017	42	3	6	-	8	-	7	18
	2018	54	2	13	1	9	-	13	16
Padang Terap	2016	26	1	10	-	4	-	2	9
	2017	21	-	7	-	6	-	-	8
	2018	26	-	6	-	11	-	3	6
Pendang	2016	50	-	7	-	16	-	13	14
	2017	29	1	3	-	10	-	6	9
	2018	29	-	6	-	6	-	13	4
Sik	2016	20	-	11	-	3	-	1	5
	2017	11	-	1	-	3	-	4	3
	2018	6	-	-	-	3	-	1	2
Yan	2016	20	-	2	-	7	-	4	7
	2017	17	-	8	-	3	-	2	4
	2018	13	-	3	-	2	-	4	4

Sumber: Polis Diraja Malaysia
Source: Royal Malaysia Police

Jadual 1.5 : Jenayah kekerasan mengikut kontinjen, daerah PDRM dan jenis jenayah, Malaysia, 2016-2018 (samb.)

Table 1.5 : Violent crime by contingent, PDRM district and type of crime, Malaysia, 2016-2018 (cont'd)

Kontinjen/Daerah PDRM Contingent/ PDRM District	Tahun Year	Jumlah Total	Bunuh Murder	Rogol Rape	Samun berkawan Gang robbery		Samun Robbery		Mencederakan Causing injury
					Bersenjata api with Firearms	Tanpa bersenjata api without Firearms	Bersenjata api with Firearms	Tanpa bersenjata api without Firearms	
Kelantan	2016	543	10	144	1	71	1	25	291
	2017	600	13	114	2	141	-	78	252
	2018	511	6	101	4	139	-	71	190
Bachok	2016	85	1	21	-	8	-	1	54
	2017	56	-	16	-	4	-	3	33
	2018	41	-	11	-	7	-	3	20
Gua Musang	2016	41	3	8	-	3	-	-	27
	2017	34	2	7	-	6	-	2	17
	2018	26	-	6	1	5	-	3	11
Jeli	2016	8	-	5	-	1	-	-	2
	2017	6	-	4	-	1	-	-	1
	2018	9	-	4	-	1	-	1	3
Kota Bharu	2016	127	-	35	1	22	1	10	58
	2017	188	3	28	2	63	-	36	56
	2018	168	2	25	2	61	-	37	41
Kuala Krai	2016	47	1	15	-	5	-	2	24
	2017	44	1	6	-	8	-	3	26
	2018	27	-	5	-	5	-	2	15
Machang	2016	22	-	7	-	1	-	3	11
	2017	38	1	5	-	9	-	6	17
	2018	29	-	5	-	8	-	2	14
Pasir Mas	2016	65	3	21	-	4	-	5	32
	2017	56	1	12	-	11	-	7	25
	2018	51	2	11	1	16	-	6	15
Pasir Puteh	2016	65	-	12	-	15	-	2	36
	2017	61	1	8	-	18	-	4	30
	2018	48	2	12	-	10	-	1	23
Tanah Merah	2016	34	1	10	-	1	-	-	22
	2017	55	1	16	-	4	-	6	28
	2018	51	-	13	-	8	-	5	25
Tumpat	2016	49	1	10	-	11	-	2	25
	2017	62	3	12	-	17	-	11	19
	2018	61	-	9	-	18	-	11	23

Sumber: Polis Diraja Malaysia
Source: Royal Malaysia Police

Jadual 1.5 : Jenayah kekerasan mengikut kontinjen, daerah PDRM dan jenis jenayah, Malaysia, 2016-2018 (samb.)

Table 1.5 : Violent crime by contingent, PDRM district and type of crime, Malaysia, 2016-2018 (cont'd)

Kontinjen/Daerah PDRM Contingent/ PDRM District	Tahun Year	Jumlah Total	Bunuh Murder	Rogol Rape	Samun berkawan Gang robbery		Samun Robbery		Mencederakan Causing injury
					Bersenjata api with Firearms	Tanpa bersenjata api without Firearms	Bersenjata api with Firearms	Tanpa bersenjata api without Firearms	
Melaka	2016	1,154	13	60	2	610	-	276	193
	2017	842	7	69	1	349	-	240	176
	2018	263	13	51	1	175	-	183	198
Alor Gajah	2016	115	4	10	-	58	-	13	30
	2017	80	1	9	-	34	-	13	23
	2018	67	2	11	-	19	-	7	28
Jasin	2016	56	4	8	-	24	-	7	13
	2017	67	1	17	-	22	-	8	19
	2018	39	1	5	-	9	-	5	19
Melaka Tengah	2016	983	5	42	2	528	-	256	150
	2017	695	5	43	1	293	-	219	134
	2018	197	10	35	1	147	-	171	151
Negeri Sembilan	2016	1,084	17	107	2	474	2	223	259
	2017	884	14	91	2	392	-	144	241
	2018	831	9	97	-	288	1	187	249
Jelebu	2016	18	-	4	-	4	-	4	6
	2017	19	2	3	1	1	-	2	10
	2018	13	-	2	-	3	-	5	3
Jempol	2016	61	-	16	-	9	1	12	23
	2017	69	4	17	-	11	-	12	25
	2018	51	-	12	-	10	-	10	19
Kuala Pilah	2016	55	-	10	-	13	-	11	21
	2017	50	1	4	-	19	-	6	20
	2018	34	-	6	-	6	-	10	12
Nilai	2016	359	6	16	1	206	-	68	62
	2017	276	1	14	1	139	-	48	73
	2018	261	-	19	-	93	-	56	93
Port Dickson	2016	110	2	10	-	45	-	11	42
	2017	84	1	13	-	33	-	12	25
	2018	96	3	18	-	36	-	14	25
Rembau	2016	32	2	4	-	11	-	3	12
	2017	16	-	2	-	6	-	1	7
	2018	31	1	6	-	10	-	5	9
Seremban	2016	386	7	36	1	169	1	99	73
	2017	331	4	28	-	169	-	60	70
	2018	310	5	30	-	123	1	79	72
Tampin	2016	63	-	11	-	17	-	15	20
	2017	39	1	10	-	14	-	3	11
	2018	35	-	4	-	7	-	8	16

Sumber: Polis Diraja Malaysia
Source: Royal Malaysia Police

Jadual 1.5 : Jenayah kekerasan mengikut kontinjen, daerah PDRM dan jenis jenayah, Malaysia, 2016-2018 (samb.)

Table 1.5 : Violent crime by contingent, PDRM district and type of crime, Malaysia, 2016-2018 (cont'd)

Kontinjen/Daerah PDRM <i>Contingent/ PDRM District</i>	Tahun <i>Year</i>	Jumlah <i>Total</i>	Bunuh <i>Murder</i>	Rogol <i>Rape</i>	Samun berkawan <i>Gang robbery</i>		Samun <i>Robbery</i>		Mencederakan <i>Causing injury</i>
					Bersenjata api <i>with Firearms</i>	Tanpa bersenjata api <i>without Firearms</i>	Bersenjata api <i>with Firearms</i>	Tanpa bersenjata api <i>without Firearms</i>	
Pahang	2016	651	15	134	-	234	1	58	209
	2017	656	16	163	1	201	-	87	188
	2018	318	8	109	2	164	-	90	199
Bentong	2016	67	2	3	-	21	-	8	33
	2017	47	2	7	-	6	-	8	24
	2018	55	1	5	-	12	-	7	30
Bera	2016	31	-	9	-	8	-	8	6
	2017	40	2	11	-	14	-	2	11
	2018	21	1	2	-	6	-	-	12
Cameron Highland	2016	19	1	2	-	6	-	-	10
	2017	13	-	1	-	2	-	-	10
	2018	23	-	2	-	10	-	1	10
Jerantut	2016	47	2	9	-	12	-	3	21
	2017	31	1	6	-	10	-	-	14
	2018	35	1	10	-	3	-	4	17
Kuala Lipis	2016	21	1	8	-	2	1	-	9
	2017	13	1	5	1	1	-	-	5
	2018	13	-	4	-	1	-	1	7
Kuantan	2016	257	5	43	-	113	-	25	71
	2017	324	4	81	-	124	-	61	54
	2018	247	2	36	1	95	-	54	59
Maran	2016	44	1	8	-	23	-	2	10
	2017	36	-	13	-	7	-	5	11
	2018	35	2	15	-	4	-	8	6
Pekan	2016	19	1	8	-	2	-	3	5
	2017	33	-	13	-	9	-	-	11
	2018	27	-	4	-	7	-	2	14
Raub	2016	23	2	7	-	1	-	1	12
	2017	22	2	6	-	-	-	2	12
	2018	26	-	8	-	1	-	4	13
Rompin	2016	44	-	19	-	7	-	3	15
	2017	42	2	12	-	6	-	4	18
	2018	37	-	13	1	7	-	4	12
Temerloh	2016	79	-	18	-	39	-	5	17
	2017	55	2	8	-	22	-	5	18
	2018	53	1	10	-	18	-	5	19

Sumber: Polis Diraja Malaysia
Source: Royal Malaysia Police

Jadual 1.5 : Jenayah kekerasan mengikut kontinjen, daerah PDRM dan jenis jenayah, Malaysia, 2016-2018 (samb.)

Table 1.5 : Violent crime by contingent, PDRM district and type of crime, Malaysia, 2016-2018 (cont'd)

Kontinjen/Daerah PDRM Contingent/ PDRM District	Tahun Year	Jumlah Total	Bunuh Murder	Rogol Rape	Samun berkawan Gang robbery		Samun Robbery		Mencederakan Causing injury
					Bersenjata api with Firearms	Tanpa bersenjata api without Firearms	Bersenjata api with Firearms	Tanpa bersenjata api without Firearms	
Perak	2016	1,295	42	96	8	539	1	197	412
	2017	1,140	35	95	4	426	-	200	380
	2018	1,005	33	104	1	365	2	142	358
Batu Gajah	2016	28	2	2	-	15	-	5	4
	2017	23	1	3	-	9	-	3	7
	2018	17	1	2	-	5	-	1	8
Gerik	2016	15	1	5	-	2	-	1	6
	2017	16	2	5	-	1	-	2	6
	2018	15	3	5	-	3	-	-	4
Hilir Perak	2016	140	6	12	-	40	-	16	65
	2017	128	5	7	1	32	-	16	67
	2018	113	6	5	1	27	-	14	60
Ipoh	2016	508	13	14	2	252	-	109	120
	2017	450	9	13	-	206	-	101	121
	2018	377	6	24	-	172	2	69	104
Kampar	2016	41	1	2	1	18	-	8	11
	2017	36	2	3	-	16	-	6	9
	2018	32	-	1	-	20	-	1	10
Kerian	2016	51	2	3	-	26	-	5	14
	2017	39	4	2	-	18	-	7	8
	2018	37	1	8	-	13	-	8	7
Kuala Kangsar	2016	26	1	6	1	10	-	1	7
	2017	21	1	6	-	4	-	4	6
	2018	24	1	5	-	6	-	3	9
Manjung	2016	105	5	14	2	31	-	11	42
	2017	116	7	11	2	28	-	20	48
	2018	99	6	8	-	22	-	10	53
Pengkalan Hulu	2016	1	-	-	-	1	-	-	-
	2017	2	-	2	-	-	-	-	-
	2018	3	-	3	-	-	-	-	-
Perak Tengah	2016	20	1	3	-	5	-	2	9
	2017	24	-	8	-	9	-	-	7
	2018	11	3	3	-	1	-	-	4
Selama	2016	9	-	3	-	3	-	1	2
	2017	3	-	1	-	1	-	-	1
	2018	8	-	3	-	3	-	-	2
Sungai Siput	2016	34	2	3	-	14	-	3	12
	2017	31	1	9	-	12	-	4	5
	2018	35	1	5	-	13	-	-	16
Taiping	2016	212	7	19	1	72	-	26	87
	2017	170	2	10	1	60	-	34	63
	2018	165	3	26	-	50	-	24	62
Tanjong Malim	2016	44	-	2	1	20	1	6	14
	2017	31	-	3	-	21	-	-	7
	2018	20	1	1	-	11	-	4	3
Tapih	2016	61	1	8	-	30	-	3	19
	2017	50	1	12	-	9	-	3	25
	2018	49	1	5	-	19	-	8	16

Sumber: Polis Diraja Malaysia
Source: Royal Malaysia Police

Jadual 1.5 : Jenayah kekerasan mengikut kontinjen, daerah PDRM dan jenis jenayah, Malaysia, 2016-2018 (samb.)

Table 1.5 : Violent crime by contingent, PDRM district and type of crime, Malaysia, 2016-2018 (cont'd)

Kontinjen/Daerah PDRM Contingent/ PDRM District	Tahun Year	Jumlah Total	Bunuh Murder	Rogol Rape	Samun berkawan Gang robbery		Samun Robbery		Mencederakan Causing injury
					Bersenjata api with Firearms	Tanpa bersenjata api without Firearms	Bersenjata api with Firearms	Tanpa bersenjata api without Firearms	
Perlis	2016	109	-	31	-	17	-	9	52
	2017	132	2	30	-	25	-	28	47
	2018	126	1	30	-	17	-	33	45
Arau	2016	34	-	12	-	6	-	1	15
	2017	37	1	10	-	5	-	13	8
	2018	34	-	11	-	4	-	7	12
Kangar	2016	53	-	12	-	9	-	7	25
	2017	64	-	9	-	14	-	14	27
	2018	79	1	16	-	11	-	20	31
Padang Besar	2016	22	-	7	-	2	-	1	12
	2017	31	1	11	-	6	-	1	12
	2018	13	-	3	-	2	-	6	2
Pulau Pinang	2016	1,038	28	65	2	406	1	224	312
	2017	1,078	17	80	-	481	-	225	275
	2018	890	21	72	-	301	1	200	295
Barat Daya	2016	90	3	11	-	28	-	17	31
	2017	89	-	11	-	35	-	10	33
	2018	64	1	7	-	18	-	6	32
Seberang Perai Selatan	2016	135	3	10	-	66	-	17	39
	2017	138	3	7	-	74	-	20	34
	2018	125	2	14	-	40	-	23	46
Seberang Perai Tengah	2016	338	8	23	-	151	-	69	87
	2017	322	6	35	-	168	-	62	51
	2018	268	7	12	-	129	-	38	82
Seberang Perai Utara	2016	166	4	11	-	69	1	37	44
	2017	159	2	14	-	64	-	26	53
	2018	150	5	24	-	36	1	27	57
Timur Laut	2016	309	10	10	2	92	-	84	111
	2017	370	6	13	-	140	-	107	104
	2018	283	6	15	-	78	-	106	78

Sumber: Polis Diraja Malaysia
Source: Royal Malaysia Police

Jadual 1.5 : Jenayah kekerasan mengikut kontinjen, daerah PDRM dan jenis jenayah, Malaysia, 2016-2018 (samb.)

Table 1.5 : Violent crime by contingent, PDRM district and type of crime, Malaysia, 2016-2018 (cont'd)

Kontinjen/Daerah PDRM Contingent/ PDRM District	Tahun Year	Jumlah Total	Bunuh Murder	Rogol Rape	Samun berkawan Gang robbery		Samun Robbery		Mencederakan Causing injury
					Bersenjata api with Firearms	Tanpa bersenjata api without Firearms	Bersenjata api with Firearms	Tanpa bersenjata api without Firearms	
Sabah	2016	647	60	193	3	118	-	60	213
	2017	761	36	211	-	163	-	121	230
	2018	432	37	178	1	71	-	77	216
Beaufort	2016	16	1	11	-	2	-	-	2
	2017	22	-	14	-	1	-	2	5
	2018	12	-	7	-	1	-	2	2
Beluran	2016	16	5	4	-	1	-	1	5
	2017	21	2	12	-	3	-	1	3
	2018	14	2	6	-	-	-	1	5
Keningau	2016	58	6	32	-	5	-	1	14
	2017	39	2	11	-	7	-	3	16
	2018	38	2	15	-	3	-	3	15
Kota Belud	2016	22	-	9	-	3	-	1	9
	2017	33	2	11	-	6	-	-	14
	2018	20	1	5	-	1	-	-	13
Kota Kinabalu	2016	107	6	29	-	28	-	14	30
	2017	151	3	32	-	45	-	37	34
	2018	98	6	20	-	18	-	23	31
Kota Kinabatangan	2016	18	8	4	-	2	-	-	4
	2017	14	2	9	-	-	-	1	2
	2018	16	5	4	-	2	-	-	5
Kota Marudu	2016	18	3	7	-	1	-	-	7
	2017	16	-	6	-	-	-	2	8
	2018	11	1	5	-	1	-	-	4
Kudat	2016	8	2	1	-	1	-	2	2
	2017	14	1	6	-	-	-	1	6
	2018	11	-	6	-	1	-	-	5
Kunak	2016	12	-	4	1	2	-	-	5
	2017	8	-	2	-	2	-	1	3
	2018	7	-	4	-	1	-	1	1

Sumber: Polis Diraja Malaysia
Source: Royal Malaysia Police

Jadual 1.5 : Jenayah kekerasan mengikut kontinjen, daerah PDRM dan jenis jenayah, Malaysia, 2016-2018 (samb.)

Table 1.5 : Violent crime by contingent, PDRM district and type of crime, Malaysia, 2016-2018 (cont'd)

Kontinjen/Daerah PDRM <i>Contingent/ PDRM District</i>	Tahun <i>Year</i>	Jumlah <i>Total</i>	Bunuh <i>Murder</i>	Rogol <i>Rape</i>	Samun berkawan <i>Gang robbery</i>		Samun <i>Robbery</i>		Mencederakan <i>Causing injury</i>
					Bersenjata api <i>with Firearms</i>	Tanpa bersenjata api <i>without Firearms</i>	Bersenjata api <i>with Firearms</i>	Tanpa bersenjata api <i>without Firearms</i>	
Sabah (samb./cont'd)									
Lahad Datu	2016	49	9	6	1	12	-	10	11
	2017	48	2	9	-	8	-	8	21
	2018	49	2	11	-	7	-	9	20
Papar	2016	20	2	4	-	1	-	-	13
	2017	25	1	2	-	6	-	6	10
	2018	42	-	17	-	7	-	2	16
Penampang	2016	48	1	15	1	4	-	8	19
	2017	75	1	21	-	16	-	10	27
	2018	78	1	26	-	10	-	10	31
Ranau	2016	20	1	10	-	-	-	-	9
	2017	16	3	7	-	1	-	-	5
	2018	10	2	4	-	-	-	-	4
Sandakan	2016	46	4	1	-	23	-	8	10
	2017	86	3	11	-	29	-	26	17
	2018	49	1	12	-	10	-	14	12
Semporna	2016	27	1	6	-	6	-	1	13
	2017	38	1	10	-	1	-	5	21
	2018	31	6	8	-	2	-	-	15
Sipitang	2016	16	1	6	-	-	-	1	8
	2017	6	1	4	-	-	-	-	1
	2018	8	-	3	-	-	-	-	5
Tawau	2016	85	6	17	-	24	-	11	27
	2017	97	9	21	-	29	-	15	23
	2018	29	2	6	-	5	-	8	8
Tenom	2016	11	-	9	-	-	-	-	2
	2017	11	-	7	-	-	-	-	4
	2018	15	2	8	-	-	-	1	4
Tuaran	2016	26	2	12	-	2	-	-	10
	2017	21	2	11	-	4	-	-	4
	2018	16	1	7	-	-	-	-	8
W.P. Labuan	2016	24	2	6	-	1	-	2	13
	2017	20	1	5	-	5	-	3	6
	2018	25	3	4	1	2	-	3	12

Sumber: Polis Diraja Malaysia
Source: Royal Malaysia Police

Jadual 1.5 : Jenayah kekerasan mengikut kontinjen, daerah PDRM dan jenis jenayah, Malaysia, 2016-2018 (samb.)

Table 1.5 : Violent crime by contingent, PDRM district and type of crime, Malaysia, 2016-2018 (cont'd)

Kontinjen/Daerah PDRM Contingent/ PDRM District	Tahun Year	Jumlah Total	Bunuh Murder	Rogol Rape	Samun berkawan Gang robbery		Samun Robbery		Mencederakan Causing injury
					Bersenjata api with Firearms	Tanpa bersenjata api without Firearms	Bersenjata api with Firearms	Tanpa bersenjata api without Firearms	
Sarawak	2016	953	27	138	15	281	2	76	414
	2017	876	27	150	2	238	1	90	368
	2018	811	17	131	3	214	-	88	358
Bau	2016	14	2	1	6	-	-	-	5
	2017	9	-	2	-	3	-	-	4
	2018	86	-	3	-	2	-	-	81
Belaga	2016	17	2	9	-	-	-	-	6
	2017	6	-	2	-	-	-	-	4
	2018	10	3	-	-	-	-	-	7
Betong	2016	7	-	2	1	1	-	-	3
	2017	18	-	7	-	4	-	-	7
	2018	6	-	3	-	2	-	1	-
Bintulu	2016	72	3	19	-	13	-	5	32
	2017	63	2	12	-	20	-	8	21
	2018	34	-	5	-	18	-	8	3
Dalat	2016	3	-	-	-	-	-	1	2
	2017	7	-	4	-	1	-	-	2
	2018	10	-	1	1	2	-	-	6
Julau	2016	3	-	1	-	-	-	-	2
	2017	5	-	1	-	1	-	-	3
	2018	3	-	2	-	-	-	-	1
Kanowit	2016	2	-	1	-	-	-	-	1
	2017	5	-	4	-	-	-	-	1
	2018	8	-	2	-	-	-	-	6
Kapit	2016	16	-	8	-	-	-	-	8
	2017	11	2	3	-	-	-	-	6
	2018	8	-	1	-	-	-	1	6

Sumber: Polis Diraja Malaysia
Source: Royal Malaysia Police

Jadual 1.5 : Jenayah kekerasan mengikut kontinjen, daerah PDRM dan jenis jenayah, Malaysia, 2016-2018 (samb.)

Table 1.5 : Violent crime by contingent, PDRM district and type of crime, Malaysia, 2016-2018 (cont'd)

Kontinjen/Daerah PDRM Contingent/ PDRM District	Tahun Year	Jumlah Total	Bunuh Murder	Rogol Rape	Samun berkawan Gang robbery		Samun Robbery		Mencederakan Causing injury
					Bersenjata api with Firearms	Tanpa bersenjata api without Firearms	Bersenjata api with Firearms	Tanpa bersenjata api without Firearms	
Sarawak (samb./cont'd)									
Kota Samarahan	2016	45	3	3	1	22	-	-	16
	2017	45	1	4	-	13	1	7	19
	2018	31	-	6	1	15	-	3	6
Kuching	2016	203	1	12	1	91	-	23	75
	2017	180	2	15	-	59	-	24	80
	2018	101	1	10	-	54	-	30	6
Lawas	2016	8	-	2	-	2	-	1	3
	2017	4	-	1	-	-	-	1	2
	2018	26	-	4	-	1	-	-	21
Limbang	2016	18	-	5	1	1	-	-	11
	2017	15	1	5	1	-	-	-	8
	2018	48	1	3	-	-	-	1	43
Lubok Antu	2016	6	-	-	-	1	-	-	5
	2017	2	-	1	-	-	-	-	1
	2018	5	-	3	-	-	-	-	2
Lundu	2016	15	-	1	-	6	-	2	6
	2017	7	-	-	-	2	-	-	5
	2018	9	-	2	-	-	-	-	7
Marudi	2016	26	1	4	-	1	-	-	20
	2017	21	-	4	-	1	-	-	16
	2018	89	1	2	-	1	-	-	85
Matu Daro	2016	8	1	3	-	-	-	1	3
	2017	3	-	1	1	-	-	-	1
	2018	10	-	-	-	1	-	-	9
Meradong	2016	7	-	1	-	3	-	-	3
	2017	7	1	1	-	-	-	-	5
	2018	30	-	1	-	1	-	1	27
Miri	2016	187	2	18	2	51	2	28	84
	2017	163	7	27	-	49	-	19	61
	2018	74	3	20	-	33	-	17	1

Sumber: Polis Diraja Malaysia
Source: Royal Malaysia Police

Jadual 1.5 : Jenayah kekerasan mengikut kontinjen, daerah PDRM dan jenis jenayah, Malaysia, 2016-2018 (samb.)

Table 1.5 : Violent crime by contingent, PDRM district and type of crime, Malaysia, 2016-2018 (cont'd)

Kontinjen/Daerah PDRM Contingent/ PDRM District	Tahun Year	Jumlah Total	Bunuh Murder	Rogol Rape	Samun berkawan Gang robbery		Samun Robbery		Mencederakan Causing injury
					Bersenjata api with Firearms	Tanpa bersenjata api without Firearms	Bersenjata api with Firearms	Tanpa bersenjata api without Firearms	
Sarawak (samb./cont'd)									
Mukah	2016	17	2	3	-	3	-	3	6
	2017	10	-	4	-	-	-	1	5
	2018	13	-	3	1	2	-	1	6
Padawan	2016	105	2	19	1	47	-	7	29
	2017	78	3	10	-	33	-	6	26
	2018	60	-	13	-	32	-	10	5
Saratok	2016	1	-	-	-	-	-	-	1
	2017	8	-	6	-	1	-	-	1
	2018	11	1	2	-	3	-	-	5
Sarikei	2016	26	-	3	1	4	-	2	16
	2017	28	1	7	-	4	-	5	11
	2018	9	-	4	-	5	-	-	-
Serian	2016	19	-	2	-	7	-	-	10
	2017	25	1	2	-	12	-	-	10
	2018	18	1	4	-	9	-	3	1
Sibu	2016	104	7	12	-	25	-	3	57
	2017	122	5	18	-	32	-	16	51
	2018	71	4	20	-	29	-	10	8
Simunjan	2016	7	-	4	-	1	-	-	2
	2017	5	-	1	-	-	-	-	4
	2018	9	-	5	-	1	-	1	2
Song	2016	3	-	1	-	1	-	-	1
	2017	3	-	1	-	-	-	-	2
	2018	2	-	-	-	-	-	-	2
Sri Aman	2016	9	-	2	1	1	-	-	5
	2017	21	1	7	-	3	-	3	7
	2018	26	1	11	-	2	-	1	11
Tatau	2016	5	1	2	-	-	-	-	2
	2017	5	-	-	-	-	-	-	5
	2018	4	1	1	-	1	-	-	1

Sumber: Polis Diraja Malaysia
Source: Royal Malaysia Police

Jadual 1.5 : Jenayah kekerasan mengikut kontinjen, daerah PDRM dan jenis jenayah, Malaysia, 2016-2018 (samb.)

Table 1.5 : Violent crime by contingent, PDRM district and type of crime, Malaysia, 2016-2018 (cont'd)

Kontinjen/Daerah PDRM Contingent/ PDRM District	Tahun Year	Jumlah Total	Bunuh Murder	Rogol Rape	Samun berkawan Gang robbery		Samun Robbery		Mencederakan Causing injury
					Bersenjata api with Firearms	Tanpa bersenjata api without Firearms	Bersenjata api with Firearms	Tanpa bersenjata api without Firearms	
Selangor	2016	6,611	105	305	7	4,028	1	905	1,260
	2017	6,470	83	321	12	3,747	2	1,197	1,108
	2018	4,658	91	294	11	2,314	3	952	993
Ampang Jaya	2016	555	5	30	-	380	1	73	66
	2017	707	4	36	-	434		147	86
	2018	571	5	26	-	281		163	96
Gombak	2016	854	11	39	-	511	-	152	141
	2017	838	11	41	2	524	-	146	114
	2018	563	7	37	1	306	-	132	80
Hulu Selangor	2016	88	5	18	-	34	-	13	18
	2017	110	3	30	-	45	-	7	25
	2018	98	2	31	-	32	-	5	28
Kajang	2016	701	11	24	-	447	-	82	137
	2017	971	11	23	-	572	-	232	133
	2018	497	19	29	-	249	-	90	110
Klang Selatan	2016	670	13	37	2	376	-	82	160
	2017	582	8	16	3	338	-	84	133
	2018	502	10	21	-	282	-	92	97
Klang Utara	2016	439	13	17	-	265	-	54	90
	2017	392	3	16	-	244	-	46	83
	2018	273	6	12	2	126	-	31	96
Kuala Langat	2016	158	6	8	1	70	-	16	57
	2017	151	2	10	-	75	-	4	60
	2018	129	5	8	-	52	-	6	58
Kuala Selangor	2016	128	3	18	-	68	-	15	24
	2017	98	6	8	-	52	-	11	21
	2018	78	3	12	1	30	-	10	22
Petaling Jaya	2016	1,304	9	19	2	819	-	199	256
	2017	1,139	7	42	1	630	-	304	155
	2018	745	13	30	1	376	-	197	128
Sabak Bernam	2016	67	3	10	-	14	-	10	30
	2017	65	-	15	-	16	-	9	25
	2018	56	1	7	-	12	2	5	29
Sepang	2016	258	5	18	-	131	-	24	80
	2017	184	7	14	2	80	-	27	54
	2018	169	3	26	1	64	-	21	54
Serdang	2016	433	3	13	-	312	-	50	55
	2017	448	6	20	2	295	1	77	47
	2018	375	6	12	1	194	-	110	52
Sg. Buloh	2016	306	4	20	1	190	-	47	44
	2017	287	3	21	-	165	-	38	60
	2018	219	2	15	-	116	-	27	59
Shah Alam	2016	280	8	7	1	180	-	36	48
	2017	220	6	12	1	128	1	23	49
	2018	138	4	8	-	74	1	23	28
Subang Jaya	2016	370	6	27	-	231	-	52	54
	2017	278	6	17	1	149	-	42	63
	2018	245	5	20	4	120	-	40	56

Sumber: Polis Diraja Malaysia
Source: Royal Malaysia Police

Jadual 1.5 : Jenayah kekerasan mengikut kontinjen, daerah PDRM dan jenis jenayah, Malaysia, 2016-2018 (samb.)

Table 1.5 : Violent crime by contingent, PDRM district and type of crime, Malaysia, 2016-2018 (cont'd)

Kontinjen/Daerah PDRM Contingent/ PDRM District	Tahun Year	Jumlah Total	Bunuh Murder	Rogol Rape	Samun berkawan Gang robbery		Samun Robbery		Mencederakan Causing injury
					Bersenjata api with Firearms	Tanpa bersenjata api without Firearms	Bersenjata api with Firearms	Tanpa bersenjata api without Firearms	
Terengganu	2016	407	11	81	-	88	1	59	167
	2017	354	5	64	-	79	-	76	130
	2018	291	2	63	1	58	1	42	124
Besut	2016	87	1	13		16	-	9	48
	2017	88	3	9		23	-	18	35
	2018	65	-	12		13	-	10	30
Dungun	2016	83	3	12	-	14	-	15	39
	2017	56	-	10	-	14	-	5	27
	2018	41	-	5	-	5	-	4	27
Hulu Terengganu	2016	26	-	5	-	7	-	2	12
	2017	20	-	5	-	2	-	2	11
	2018	26	-	6	-	4	1	5	10
Kemaman	2016	55	4	14	-	16	-	9	12
	2017	43	-	10	-	12	-	11	10
	2018	48	-	14	1	14	-	5	14
Kuala Terengganu	2016	99	1	16	-	26	1	19	36
	2017	97	1	20	-	20	-	30	26
	2018	61	1	12	-	13	-	14	21
Marang	2016	43	1	16	-	7	-	5	14
	2017	29	1	5	-	3	-	8	12
	2018	26	1	8	-	4	-	2	11
Setiu	2016	14	1	5	-	2	-	-	6
	2017	21	-	5	-	5	-	2	9
	2018	24	-	6	-	5	-	2	11

Sumber: Polis Diraja Malaysia
Source: Royal Malaysia Police

Jadual 1.5 : Jenayah kekerasan mengikut kontinjen, daerah PDRM dan jenis jenayah, Malaysia, 2016-2018 (samb.)

Table 1.5 : Violent crime by contingent, PDRM district and type of crime, Malaysia, 2016-2018 (cont'd)

Kontinjen/Daerah PDRM Contingent/ PDRM District	Tahun Year	Jumlah Total	Bunuh Murder	Rogol Rape	Samun berkawan Gang robbery		Samun Robbery		Mencederakan Causing injury
					Bersenjata api with Firearms	Tanpa bersenjata api without Firearms	Bersenjata api with Firearms	Tanpa bersenjata api without Firearms	
W.P. Kuala Lumpur	2016	3,776	41	93	13	2,272	4	710	643
	2017	3,999	37	132	4	1,984	-	1,191	651
	2018	3,137	33	112	3	1,344	1	1,124	520
Brickfields	2016	609	6	13	2	433	1	100	54
	2017	579	2	24	1	304	-	179	69
	2018	418	3	20	1	177	1	145	71
Cheras	2016	458	7	8	1	290	1	62	89
	2017	472	5	23	-	269	-	92	83
	2018	279	3	27	1	121	-	54	73
Dang Wangi	2016	1,061	6	25	1	586	1	241	201
	2017	1,352	10	30	1	551	-	599	161
	2018	1,354	8	23	-	532	-	679	112
Sentul	2016	228	14	24	-	12	-	3	175
	2017	251	15	21	-	10	-	4	201
	2018	208	12	24	1	4	-	4	163
Wangsa Maju	2016	845	7	18	6	499	1	194	120
	2017	718	5	32	1	417	-	129	134
	2018	578	7	16	-	313	-	147	95
W.P. Putrajaya	2016	575	1	5	3	452	-	110	4
	2017	627	-	2	1	433	-	188	3
	2018	300	-	2	-	197	-	95	6

Sumber: Polis Diraja Malaysia
Source: Royal Malaysia Police

Jadual 1.6 : Jenayah harta benda mengikut negeri dan jenis jenayah, Malaysia, 2016-2018

Table 1.6 : Property crime by state and type of crime, Malaysia, 2016-2018

Negeri State	Tahun Year	Jumlah Total	Pecah rumah dan curi House break-in and theft	Kecurian kenderaan Vehicles theft			Curi/ Ragut Theft/ Snatch	Kecurian lain Other theft
				Lori/van Lorry/van	Kereta Motorcar	Motosikal/ Skuter Motorcycle/ scooter		
Malaysia	2016	90,028	18,760	3,050	10,607	34,754	2,963	19,894
	2017	77,802	16,200	2,102	8,479	31,577	240	19,204
	2018	71,760	15,742	1,761	7,413	26,779	138	19,927
Johor	2016	10,121	1,475	400	1,443	4,686	44	2,073
	2017	8,729	1,211	274	1,097	4,104	11	2,032
	2018	8,458	1,239	278	1,035	3,881	4	2,021
Kedah	2016	6,201	1,287	111	497	3,125	99	1,082
	2017	5,763	1,350	81	378	2,846	29	1,079
	2018	5,232	1,130	56	366	2,579	12	1,089
Kelantan	2016	4,005	682	90	614	1,945	61	613
	2017	3,920	570	98	722	1,983	0	547
	2018	3,476	699	64	489	1,611	0	613
Melaka	2016	2,510	544	25	170	1,246	6	519
	2017	2,255	567	27	112	1,101	2	446
	2018	2,179	591	20	104	1,030	-	434
Negeri Sembilan	2016	3,390	1,023	116	177	1,053	6	1,015
	2017	3,089	895	64	170	839	-	1,121
	2018	2,842	873	60	151	711	1	1,046
Pahang	2016	3,126	719	103	254	1,399	29	622
	2017	2,951	794	58	214	1,173	5	707
	2018	3,012	861	60	155	793	1	1,142
Perak	2016	4,546	915	118	386	2,112	60	955
	2017	4,186	859	81	321	1,912	10	1,003
	2018	4,123	1,023	101	286	1,672	9	1,032
Perlis	2016	546	85	4	20	228	17	192
	2017	471	87	5	11	186	1	181
	2018	437	54	2	14	175	-	192
Pulau Pinang	2016	5,078	917	110	449	2,401	191	1,010
	2017	4,473	868	66	356	2,322	11	850
	2018	4,127	855	76	350	1,986	12	848
Sabah ^a	2016	4,720	1,757	136	233	850	96	1,648
	2017	5,475	1,908	116	244	666	23	2,518
	2018	5,571	1,881	74	160	504	6	2,946
Sarawak	2016	5,873	1,540	174	748	2,006	75	1,330
	2017	5,505	1,314	75	574	2,258	1	1,283
	2018	5,019	1,497	53	386	1,692	2	1,389
Selangor	2016	24,612	5,497	1,140	3,309	8,890	983	4,793
	2017	19,599	4,133	844	2,586	7,945	140	3,951
	2018	16,762	3,515	654	2,358	6,510	87	3,638
Terengganu	2016	2,087	452	28	203	949	8	447
	2017	1,903	456	22	146	914	-	365
	2018	1,532	420	10	77	605	1	419
W.P. Kuala Lumpur ^b	2016	13,213	1,867	495	2,104	3,864	1,288	3,595
	2017	9,483	1,188	291	1,548	3,328	7	3,121
	2018	8,990	1,104	253	1,482	3,030	3	3,118

Sumber: Polis Diraja Malaysia
Source: Royal Malaysia Police

Nota/Notes

^a Termasuk W.P. Labuan
Includes W.P. Labuan

^b Termasuk W.P. Putrajaya
Includes W.P. Putrajaya

Jadual 1.7 : Jenayah harta benda mengikut kontinjen, daerah PDRM dan jenis jenayah, Malaysia, 2016-2018

Table 1.7 : Property crime by contingent, PDRM district and type of crime, Malaysia, 2016-2018

Kontinjen/Daerah PDRM <i>Contingent/ PDRM District</i>	Tahun <i>Year</i>	Jumlah <i>Total</i>	Pecah rumah dan curi <i>House break- in and theft</i>	Kecurian kenderaan <i>Vehicles theft</i>			Curi/ Ragut <i>Theft/ Snatch</i>	Kecurian lain <i>Other theft</i>
				Lori/van <i>Lorry/van</i>	Kereta <i>Motorcar</i>	Motosikal/ Skuter <i>Motorcycle/ scooter</i>		
Johor	2016	10,121	1,475	400	1,443	4,686	44	2,073
	2017	8,729	1,211	274	1,097	4,104	11	2,032
	2018	8,458	1,239	278	1,035	3,881	4	2,021
Batu Pahat	2016	621	115	16	41	257	10	182
	2017	558	90	10	52	287	1	118
	2018	584	158	15	46	225	2	138
Iskandar Puteri	2016	-	-	-	-	-	-	-
	2017	727	92	17	130	337	1	150
	2018	784	47	20	138	403	-	176
Johor Bahru Selatan	2016	2,802	432	87	514	1,111	1	657
	2017	2,275	263	65	344	945	-	658
	2018	2,042	220	55	317	911	-	539
Johor Bahru Utara	2016	1,628	333	65	221	635	16	358
	2017	1,237	229	42	174	510	-	282
	2018	1,306	238	36	160	572	-	300
Kluang	2016	526	41	11	35	292	3	144
	2017	535	29	15	47	339	1	104
	2018	477	28	31	44	258	-	116
Kota Tinggi	2016	456	43	9	45	299	2	58
	2017	494	102	17	46	231	1	97
	2018	475	108	13	48	200	-	106
Kulaijaya	2016	617	163	39	58	191	7	159
	2017	563	134	26	49	186	1	167
	2018	547	136	21	40	172	-	178
Ledang	2016	220	43	1	11	100	2	63
	2017	190	25	3	8	83	-	71
	2018	174	28	3	5	75	1	62
Mersing	2016	112	1	1	8	61	-	41
	2017	120	9	1	5	45	1	59
	2018	100	16	4	9	40	1	30
Muar	2016	298	46	3	19	140	2	88
	2017	234	46	4	10	109	-	65
	2018	247	39	4	17	137	-	50
Nusajaya	2016	788	77	27	163	408	-	113
	2017	3	1	-	-	2	-	-
	2018	-	-	-	-	-	-	-
Pontian	2016	230	12	6	32	136	1	43
	2017	247	12	5	50	150	-	30
	2018	228	15	7	28	136	-	42
Segamat	2016	295	75	14	23	135	-	48
	2017	325	73	6	17	129	5	95
	2018	299	74	9	15	99	-	102
Seri Alam	2016	1,528	94	121	273	921	-	119
	2017	1,221	106	63	165	751	-	136
	2018	1,195	132	60	168	653	-	182

Sumber: Polis Diraja Malaysia
Source: Royal Malaysia Police

Jadual 1.7 : Jenayah harta benda mengikut kontinjen, daerah PDRM dan jenis jenayah, Malaysia, 2016-2018 (samb.)

Table 1.7 : Property crime by contingent, PDRM district and type of crime, Malaysia, 2016-2018 (cont'd)

Kontinjen/Daerah PDRM <i>Contingent/ PDRM District</i>	Tahun <i>Year</i>	Jumlah <i>Total</i>	Pecah rumah dan curi <i>House break- in and theft</i>	Kecurian kenderaan <i>Vehicles theft</i>			Curi/ Ragut <i>Theft/ Snatch</i>	Kecurian lain <i>Other theft</i>
				Lori/van <i>Lorry/van</i>	Kereta <i>Motorcar</i>	Motosikal/ Skuter <i>Motorcycle/ scooter</i>		
Kedah	2016	6,201	1,287	111	497	3,125	99	1,082
	2017	5,763	1,350	81	378	2,846	29	1,079
	2018	5,232	1,130	56	366	2,579	12	1,089
Baling	2016	351	41	4	17	224	5	60
	2017	255	46	-	13	153	-	43
	2018	281	66	-	11	157	1	46
Bandar Bharu	2016	52	11	1	4	24	-	12
	2017	57	13	-	4	19	-	21
	2018	51	13	1	1	10	-	26
Kota Setar	2016	1,649	388	25	154	755	1	326
	2017	1,387	344	15	80	771	-	177
	2018	1,211	300	9	79	652	2	169
Kuala Muda	2016	1,691	294	43	197	886	39	232
	2017	1,705	375	23	170	865	4	268
	2018	1,602	360	19	174	730	3	316
Kubang Pasu	2016	674	168	7	36	318	22	123
	2017	673	237	3	18	240	3	172
	2018	501	140	5	22	192	4	138
Kulim	2016	909	216	26	67	473	15	112
	2017	847	168	32	71	415	3	158
	2018	727	133	19	55	400	1	119
Langkawi	2016	388	96	1	6	142	9	134
	2017	353	80	-	2	117	17	137
	2018	355	56	-	3	116	-	180
Padang Terap	2016	81	10	2	2	49	-	18
	2017	100	26	1	4	53	1	15
	2018	90	10	-	2	46	1	31
Pendang	2016	194	40	1	6	113	4	30
	2017	208	42	4	9	99	-	54
	2018	208	39	-	6	124	-	39
Sik	2016	86	7	-	5	60	2	12
	2017	55	8	1	1	28	-	17
	2018	64	8	-	6	38	-	12
Yan	2016	126	16	1	3	81	2	23
	2017	123	11	2	6	86	1	17
	2018	142	5	3	7	114	-	13

Sumber: Polis Diraja Malaysia
Source: Royal Malaysia Police

Jadual 1.7 : Jenayah harta benda mengikut kontinjen, daerah PDRM dan jenis jenayah, Malaysia, 2016-2018 (samb.)

Table 1.7 : Property crime by contingent, PDRM district and type of crime, Malaysia, 2016-2018 (cont'd)

Kontinjen/Daerah PDRM <i>Contingent/ PDRM District</i>	Tahun <i>Year</i>	Jumlah <i>Total</i>	Pecah rumah dan curi <i>House break- in and theft</i>	Kecurian kenderaan <i>Vehicles theft</i>			Curi/ Ragut <i>Theft/ Snatch</i>	Kecurian lain <i>Other theft</i>
				Lori/van <i>Lorry/van</i>	Kereta <i>Motorcar</i>	Motosikal/ Skuter <i>Motorcycle/ scooter</i>		
Kelantan	2016	4,005	682	90	614	1,945	61	613
	2017	3,920	570	98	722	1,983	-	547
	2018	3,476	699	64	489	1,611	-	613
Bachok	2016	290	73	5	17	104	3	88
	2017	253	67	5	19	130	-	32
	2018	217	44	3	20	109	-	41
Gua Musang	2016	192	34	3	36	93	2	24
	2017	164	26	2	26	72	-	38
	2018	123	16	8	17	42	-	40
Jeli	2016	38	12	2	2	15	-	7
	2017	43	14	-	3	22	-	4
	2018	43	15	2	2	16	-	8
Kota Bharu	2016	1,734	206	62	396	928	5	137
	2017	1,812	158	66	434	1,013	-	141
	2018	1,429	34	32	288	900	-	175
Kuala Krai	2016	209	31	2	23	89	-	64
	2017	210	33	2	36	75	-	64
	2018	162	42	2	15	36	-	67
Machang	2016	211	35	1	27	104	12	32
	2017	177	35	2	34	71	-	35
	2018	351	234	3	36	54	-	24
Pasir Mas	2016	446	106	3	23	158	22	134
	2017	426	96	8	50	173	-	99
	2018	375	112	6	37	96	-	124
Pasir Puteh	2016	340	100	4	30	138	9	59
	2017	337	72	7	54	150	-	54
	2018	342	102	3	21	165	-	51
Tanah Merah	2016	236	40	5	32	130	5	24
	2017	209	26	3	40	124	-	16
	2018	165	18	3	31	85	-	28
Tumpat	2016	309	45	3	28	186	3	44
	2017	289	43	3	26	153	-	64
	2018	269	82	2	22	108	-	55

Sumber: Polis Diraja Malaysia
Source: Royal Malaysia Police

Jadual 1.7 : Jenayah harta benda mengikut kontinjen, daerah PDRM dan jenis jenayah, Malaysia, 2016-2018 (samb.)

Table 1.7 : Property crime by contingent, PDRM district and type of crime, Malaysia, 2016-2018 (cont'd)

Kontinjen/Daerah PDRM <i>Contingent/ PDRM District</i>	Tahun <i>Year</i>	Jumlah <i>Total</i>	Pecah rumah dan curi <i>House break- in and theft</i>	Kecurian kenderaan <i>Vehicles theft</i>			Curi/ Ragut <i>Theft/ Snatch</i>	Kecurian lain <i>Other theft</i>
				Lori/van <i>Lorry/van</i>	Kereta <i>Motorcar</i>	Motosikal/ Skuter <i>Motorcycle/ scooter</i>		
Melaka	2016	2,510	544	25	170	1,246	6	519
	2017	2,255	567	27	112	1,101	2	446
	2018	2,179	591	20	104	1,030	-	434
Alor Gajah	2016	321	44	7	12	192	1	65
	2017	296	75	8	12	162	-	39
	2018	267	68	3	12	148	-	36
Jasin	2016	198	52	4	9	84	2	47
	2017	191	53	3	3	71	-	61
	2018	191	60	3	5	64	-	59
Melaka Tengah	2016	1,991	448	14	149	970	3	407
	2017	1,768	439	16	97	868	2	346
	2018	1,721	463	14	87	818	-	339
Negeri Sembilan	2016	3,390	1,023	116	177	1,053	6	1,015
	2017	3,089	895	64	170	839	0	1,121
	2018	2,842	873	60	151	711	1	1,046
Jelebu	2016	67	13	1	-	29	-	24
	2017	56	17	1	-	20	-	18
	2018	58	12	-	-	24	-	22
Jempol	2016	211	62	6	5	94	1	43
	2017	176	63	3	6	54	-	50
	2018	189	57	3	7	68	-	54
Kuala Pilah	2016	224	70	1	4	39	1	109
	2017	198	52	1	4	37	-	104
	2018	161	37	1	4	27	-	92
Nilai	2016	885	351	17	31	173	-	313
	2017	893	280	16	31	203	-	363
	2018	722	249	18	27	120	-	308
Port Dickson	2016	278	64	12	20	79	2	101
	2017	258	68	3	14	69	-	104
	2018	290	104	2	18	57	-	109
Rembau	2016	139	23	4	3	32	2	75
	2017	138	34	-	1	19	-	84
	2018	127	27	3	5	27	-	65
Seremban	2016	1,355	352	69	102	552	-	280
	2017	1,199	333	38	109	403	-	316
	2018	1,118	321	32	87	359	1	318
Tampin	2016	231	88	6	12	55	-	70
	2017	171	48	2	5	34	-	82
	2018	177	66	1	3	29	-	78

Sumber: Polis Diraja Malaysia
Source: Royal Malaysia Police

Jadual 1.7 : Jenayah harta benda mengikut kontinjen, daerah PDRM dan jenis jenayah, Malaysia, 2016-2018 (samb.)

Table 1.7 : Property crime by contingent, PDRM district and type of crime, Malaysia, 2016-2018 (cont'd)

Kontinjen/Daerah PDRM <i>Contingent/ PDRM District</i>	Tahun <i>Year</i>	Jumlah <i>Total</i>	Pecah rumah dan curi <i>House break-in and theft</i>	Kecurian kenderaan <i>Vehicles theft</i>			Curi/Ragut <i>Theft/ Snatch</i>	Kecurian lain <i>Other theft</i>
				Lori/van <i>Lorry/van</i>	Kereta <i>Motorcar</i>	Motosikal/Skuter <i>Motorcycle/scooter</i>		
Pahang	2016	3,126	719	103	254	1,399	29	622
	2017	2,951	794	58	214	1,173	5	707
	2018	3,012	861	60	155	793	1	1,142
Bentong	2016	332	104	4	25	67	8	124
	2017	280	86	1	12	72	-	109
	2018	481	61	4	19	63	-	334
Bera	2016	153	49	11	5	48	4	36
	2017	100	32	2	3	36	-	27
	2018	109	38	2	1	28	-	40
Cameron Highland	2016	59	14	3	16	23	-	3
	2017	63	12	1	10	23	-	17
	2018	43	12	1	6	16	-	8
Jerantut	2016	176	49	-	14	60	3	50
	2017	162	61	4	11	32	-	54
	2018	156	46	6	4	54	-	46
Kuala Lipis	2016	115	26	8	7	39	1	34
	2017	112	29	6	2	32	1	42
	2018	104	18	6	5	23	-	52
Kuantan	2016	1,341	224	55	127	733	5	197
	2017	1,320	344	29	125	573	1	248
	2018	1,313	487	24	66	308	1	427
Maran	2016	219	48	1	9	122	2	37
	2017	218	69	4	5	77	-	63
	2018	217	73	4	9	70	-	61
Pekan	2016	151	41	1	5	76	2	26
	2017	138	42	-	4	63	1	28
	2018	115	26	1	5	54	-	29
Raub	2016	94	29	8	9	29	-	19
	2017	103	26	4	5	45	1	22
	2018	87	20	7	8	26	-	26
Rompin	2016	253	72	2	9	109	3	58
	2017	182	42	2	11	77	1	49
	2018	142	43	2	3	57	-	37
Temerloh	2016	233	63	10	28	93	1	38
	2017	273	51	5	26	143	-	48
	2018	245	37	3	29	94	-	82

Sumber: Polis Diraja Malaysia
Source: Royal Malaysia Police

Jadual 1.7 : Jenayah harta benda mengikut kontinjen, daerah PDRM dan jenis jenayah, Malaysia, 2016-2018 (samb.)

Table 1.7 : Property crime by contingent, PDRM district and type of crime, Malaysia, 2016-2018 (cont'd)

Kontinjen/Daerah PDRM <i>Contingent/ PDRM District</i>	Tahun <i>Year</i>	Jumlah <i>Total</i>	Pecah rumah dan curi <i>House break- in and theft</i>	Kecurian kenderaan <i>Vehicles theft</i>			Curi/ Ragut <i>Theft/ Snatch</i>	Kecurian lain <i>Other theft</i>
				Lori/van <i>Lorry/van</i>	Kereta <i>Motorcar</i>	Motosikal/ Skuter <i>Motorcycle/ scooter</i>		
Perak	2016	4,546	915	118	386	2,112	60	955
	2017	4,186	859	81	321	1,912	10	1,003
	2018	4,123	1,023	101	286	1,672	9	1,032
Batu Gajah	2016	92	27	1	9	35	1	19
	2017	68	17	4	4	23	1	19
	2018	75	18	3	3	34	-	17
Gerik	2016	71	10	1	8	36	1	15
	2017	62	12	1	6	27	-	16
	2018	54	18	1	1	19	-	15
Hilir Perak	2016	462	157	9	25	164	10	97
	2017	432	133	4	18	112	2	163
	2018	447	153	4	19	108	-	163
Ipoh	2016	1,693	350	60	202	752	6	323
	2017	1,631	294	48	182	786	1	320
	2018	1,587	389	59	163	596	1	379
Kampar	2016	154	32	6	13	57	5	41
	2017	146	32	1	13	58	1	41
	2018	160	35	2	3	68	-	52
Kerian	2016	178	15	3	10	120	3	27
	2017	156	38	2	9	86	2	19
	2018	155	25	5	6	98	-	21
Kuala Kangsar	2016	144	38	1	9	65	1	30
	2017	118	22	-	5	66	2	23
	2018	96	17	-	2	49	2	26
Manjung	2016	574	60	9	43	373	1	88
	2017	506	82	4	31	301	1	87
	2018	515	100	8	32	254	2	119
Pengkalan Hulu	2016	26	3	-	-	14	-	9
	2017	13	-	-	-	10	-	3
	2018	10	2	1	-	2	-	5
Perak Tengah	2016	187	69	-	2	62	7	47
	2017	116	35	1	2	45	-	33
	2018	81	30	-	1	32	-	18
Selama	2016	30	2	1	7	13	2	5
	2017	23	5	1	1	12	-	4
	2018	25	4	-	2	16	1	2
Sungai Siput	2016	99	24	1	5	49	1	19
	2017	104	16	2	3	62	-	21
	2018	84	14	4	4	45	2	15
Taiping	2016	584	97	6	33	252	20	176
	2017	561	129	4	28	214	-	186
	2018	574	160	5	31	246	1	131
Tanjong Malim	2016	112	21	1	7	56	1	26
	2017	117	23	2	12	47	-	33
	2018	122	23	1	6	49	-	43
Tapah	2016	140	10	19	13	64	1	33
	2017	133	21	7	7	63	-	35
	2018	138	35	8	13	56	-	26

Sumber: Polis Diraja Malaysia
Source: Royal Malaysia Police

Jadual 1.7 : Jenayah harta benda mengikut kontinjen, daerah PDRM dan jenis jenayah, Malaysia, 2016-2018 (samb.)

Table 1.7 : Property crime by contingent, PDRM district and type of crime, Malaysia, 2016-2018 (cont'd)

Kontinjen/Daerah PDRM <i>Contingent/ PDRM District</i>	Tahun <i>Year</i>	Jumlah <i>Total</i>	Pecah rumah dan curi <i>House break-in and theft</i>	Kecurian kenderaan <i>Vehicles theft</i>			Curi/ Ragut <i>Theft/ Snatch</i>	Kecurian lain <i>Other theft</i>
				Lori/van <i>Lorry/van</i>	Kereta <i>Motorcar</i>	Motosikal/ Skuter <i>Motorcycle/ scooter</i>		
Perlis	2016	546	85	4	20	228	17	192
	2017	471	87	5	11	186	1	181
	2018	437	54	2	14	175	-	192
Arau	2016	120	23	-	2	44	6	45
	2017	98	18	1	4	44	-	31
	2018	108	12	1	2	54	-	39
Kangar	2016	361	46	4	17	161	8	125
	2017	297	51	3	5	106	1	131
	2018	267	32	1	9	91	-	134
Padang Besar	2016	65	16	-	1	23	3	22
	2017	76	18	1	2	36	-	19
	2018	62	10	-	3	30	-	19
Pulau Pinang	2016	5,078	917	110	449	2,401	191	1,010
	2017	4,473	868	66	356	2,322	11	850
	2018	4,127	855	76	350	1,986	12	848
Barat Daya	2016	448	55	7	39	224	15	108
	2017	432	81	6	43	225	3	74
	2018	427	70	7	53	189	3	105
Seberang Perai Selatan	2016	370	118	8	32	136	10	66
	2017	335	123	6	17	107	1	81
	2018	291	126	9	7	70	-	79
Seberang Perai Tengah	2016	1,872	336	58	191	917	61	309
	2017	1,581	305	22	149	817	3	285
	2018	1,476	306	20	140	754	1	255
Seberang Perai Utara	2016	988	198	25	71	497	28	169
	2017	948	165	15	81	544	4	139
	2018	853	160	15	58	488	7	125
Timur Laut	2016	1,400	210	12	116	627	77	358
	2017	1,177	194	17	66	629	-	271
	2018	1,080	193	25	92	485	1	284

Sumber: Polis Diraja Malaysia
Source: Royal Malaysia Police

Jadual 1.7 : Jenayah harta benda mengikut kontinjen, daerah PDRM dan jenis jenayah, Malaysia, 2016-2018 (samb.)

Table 1.7 : Property crime by contingent, PDRM district and type of crime, Malaysia, 2016-2018 (cont'd)

Kontinjen/Daerah PDRM <i>Contingent/ PDRM District</i>	Tahun <i>Year</i>	Jumlah <i>Total</i>	Pecah rumah dan curi <i>House break- in and theft</i>	Kecurian kenderaan <i>Vehicles theft</i>			Curi/ Ragut <i>Theft/ Snatch</i>	Kecurian lain <i>Other theft</i>
				Lori/van <i>Lorry/van</i>	Kereta <i>Motorcar</i>	Motosikal/ Skuter <i>Motorcycle/ scooter</i>		
Sabah	2016	4,720	1,757	136	233	850	96	1,648
	2017	5,475	1,908	116	244	666	23	2,518
	2018	5,571	1,881	74	160	504	6	2,946
Beaufort	2016	119	48	3	4	22	-	42
	2017	136	51	1	5	20	-	59
	2018	176	69	-	1	14	-	92
Beluran	2016	42	19	-	-	16	1	6
	2017	56	21	1	-	19	-	15
	2018	61	21	3	2	12	-	23
Keningau	2016	169	46	16	8	30	4	65
	2017	161	47	6	8	29	4	67
	2018	148	41	9	6	21	1	70
Kota Belud	2016	132	42	-	1	14	-	75
	2017	184	49	-	1	14	1	119
	2018	161	40	-	1	10	-	110
Kota Kinabalu	2016	1,245	363	53	77	203	39	510
	2017	1,387	448	46	76	178	2	637
	2018	1,333	331	34	51	144	1	772
Kota Kinabatangan	2016	39	4	-	3	18	-	14
	2017	47	11	-	4	12	-	20
	2018	64	22	-	1	17	-	24
Kota Marudu	2016	51	20	-	1	9	-	21
	2017	86	26	1	2	15	1	41
	2018	107	39	1	-	22	-	45
Kudat	2016	51	34	-	2	4	1	10
	2017	42	15	-	1	6	-	20
	2018	42	17	-	-	3	-	22
Kunak	2016	74	42	1	4	11	-	16
	2017	87	54	-	1	8	1	23
	2018	42	13	-	-	7	-	22

Sumber: Polis Diraja Malaysia
Source: Royal Malaysia Police

Jadual 1.7 : Jenayah harta benda mengikut kontinjen, daerah PDRM dan jenis jenayah, Malaysia, 2016-2018 (samb.)

Table 1.7 : Property crime by contingent, PDRM district and type of crime, Malaysia, 2016-2018 (cont'd)

Kontinjen/Daerah PDRM <i>Contingent/ PDRM District</i>	Tahun <i>Year</i>	Jumlah <i>Total</i>	Pecah rumah dan curi <i>House break- in and theft</i>	Kecurian kenderaan <i>Vehicles theft</i>			Curi/ Ragut <i>Theft/ Snatch</i>	Kecurian lain <i>Other theft</i>
				Lori/van <i>Lorry/van</i>	Kereta <i>Motorcar</i>	Motosikal/ Skuter <i>Motorcycle/ scooter</i>		
Sabah (samb.)								
Lahad Datu	2016	258	108	-	3	59	3	85
	2017	236	85	3	8	37	-	103
	2018	249	77	-	5	31	-	136
Papar	2016	112	45	2	6	41	-	18
	2017	262	101	1	11	19	-	130
	2018	294	143	4	8	9	-	130
Penampang	2016	383	147	29	25	85	6	91
	2017	538	187	30	32	60	-	229
	2018	526	201	14	15	65	1	230
Ranau	2016	77	26	1	4	14	-	32
	2017	57	21	1	5	4	-	26
	2018	56	26	-	3	6	-	21
Sandakan	2016	430	230	15	26	79	9	71
	2017	547	238	9	27	67	-	206
	2018	587	285	6	21	32	-	243
Semporna	2016	208	53	-	10	27	9	109
	2017	321	91	-	11	26	7	186
	2018	378	101	1	11	19	2	244
Sipitang	2016	102	47	-	3	20	-	32
	2017	96	26	2	5	11	-	52
	2018	91	35	-	2	2	-	52
Tawau	2016	896	371	13	43	132	18	319
	2017	910	328	14	39	93	7	429
	2018	871	280	1	25	57	-	508
Tenom	2016	41	18	1	6	3	-	13
	2017	35	19	1	1	4	-	10
	2018	36	20	1	1	3	-	11
Tuaran	2016	99	30	2	4	37	1	25
	2017	103	38	-	5	29	-	31
	2018	108	43	-	7	17	1	40
W.P. Labuan	2016	192	64	-	3	26	5	94
	2017	184	52	-	2	15	-	115
	2018	241	77	-	-	13	-	151

Sumber: Polis Diraja Malaysia
Source: Royal Malaysia Police

Jadual 1.7 : Jenayah harta benda mengikut kontinjen, daerah PDRM dan jenis jenayah, Malaysia, 2016-2018 (samb.)

Table 1.7 : Property crime by contingent, PDRM district and type of crime, Malaysia, 2016-2018 (cont'd)

Kontinjen/Daerah PDRM <i>Contingent/ PDRM District</i>	Tahun <i>Year</i>	Jumlah <i>Total</i>	Pecah rumah dan curi <i>House break- in and theft</i>	Kecurian kenderaan <i>Vehicles theft</i>			Curi/ Ragut <i>Theft/ Snatch</i>	Kecurian lain <i>Other theft</i>
				Lori/van <i>Lorry/van</i>	Kereta <i>Motorcar</i>	Motosikal/ Skuter <i>Motorcycle/ scooter</i>		
Sarawak	2016	5,873	1,540	174	748	2,006	75	1,330
	2017	5,505	1,314	75	574	2,258	1	1,283
	2018	5,019	1,497	53	386	1,692	2	1,389
Bau	2016	41	9	3	2	25	-	2
	2017	39	9	2	1	23	-	4
	2018	42	11	-	2	16	-	13
Belaga	2016	55	9	-	-	2	-	44
	2017	67	20	1	-	2	-	44
	2018	38	9	-	1	3	-	25
Betong	2016	69	14	-	4	37	-	14
	2017	45	16	1	4	17	-	7
	2018	62	24	-	1	16	-	21
Bintulu	2016	610	157	23	115	166	3	146
	2017	522	145	13	68	152	-	144
	2018	429	104	6	31	155	-	133
Dalat	2016	31	13	4	1	2	-	11
	2017	26	8	-	1	10	-	7
	2018	16	4	-	-	1	-	11
Julau	2016	10	1	1	2	2	-	4
	2017	6	1	-	1	2	-	2
	2018	5	1	-	1	1	-	2
Kanowit	2016	22	2	-	3	6	-	11
	2017	23	1	1	5	10	-	6
	2018	7	3	-	-	-	-	4
Kapit	2016	56	7	1	-	27	-	21
	2017	57	21	-	-	4	-	32
	2018	40	10	1	1	5	-	23

Sumber: Polis Diraja Malaysia
Source: Royal Malaysia Police

Jadual 1.7 : Jenayah harta benda mengikut kontinjen, daerah PDRM dan jenis jenayah, Malaysia, 2016-2018 (samb.)
Table 1.7 : Property crime by contingent, PDRM district and type of crime, Malaysia, 2016-2018 (cont'd)

Kontinjen/Daerah PDRM <i>Contingent/ PDRM District</i>	Tahun <i>Year</i>	Jumlah <i>Total</i>	Pecah rumah dan curi <i>House break- in and theft</i>	Kecurian kenderaan <i>Vehicles theft</i>			Curi/ Ragut <i>Theft/ Snatch</i>	Kecurian lain <i>Other theft</i>
				Lori/van <i>Lorry/van</i>	Kereta <i>Motorcar</i>	Motosikal/ Skuter <i>Motorcycle/ scooter</i>		
Sarawak								
Kota Samarahan	2016	258	92	5	39	89	2	31
	2017	285	85	1	23	134	-	42
	2018	316	67	2	22	177	-	48
Kuching	2016	1,392	306	18	210	521	32	305
	2017	1,374	293	11	184	641	-	245
	2018	1,161	273	12	98	504	-	274
Lawas	2016	46	14	-	1	14	-	17
	2017	37	18	1	2	7	-	9
	2018	41	16	-	2	5	-	18
Limbang	2016	54	20	-	-	16	-	18
	2017	58	30	-	1	10	-	17
	2018	46	22	-	-	2	-	22
Lubok Antu	2016	9	2	-	-	2	-	5
	2017	30	11	-	-	7	-	12
	2018	29	11	-	-	4	-	14
Lundu	2016	78	24	2	1	25	-	26
	2017	57	16	-	2	16	-	23
	2018	39	15	-	-	7	-	17
Marudi	2016	50	7	-	1	9	-	33
	2017	39	6	-	3	7	-	23
	2018	33	9	-	3	9	-	12
Matu Daro	2016	19	13	1	-	2	-	3
	2017	22	5	-	1	4	-	12
	2018	24	7	-	-	9	-	8
Meradong	2016	28	6	1	7	7	-	7
	2017	30	6	-	3	13	-	8
	2018	37	13	2	1	8	-	13
Miri	2016	972	372	28	135	244	4	189
	2017	815	194	18	77	289	-	237
	2018	821	267	6	75	186	-	287

Sumber: Polis Diraja Malaysia
Source: Royal Malaysia Police

Jadual 1.7 : Jenayah harta benda mengikut kontinjen, daerah PDRM dan jenis jenayah, Malaysia, 2016-2018 (samb.)

Table 1.7 : Property crime by contingent, PDRM district and type of crime, Malaysia, 2016-2018 (cont'd)

Kontinjen/Daerah PDRM <i>Contingent/ PDRM District</i>	Tahun <i>Year</i>	Jumlah <i>Total</i>	Pecah rumah dan curi <i>House break- in and theft</i>	Kecurian kenderaan <i>Vehicles theft</i>			Curi/ Ragut <i>Theft/ Snatch</i>	Kecurian lain <i>Other theft</i>
				Lori/van <i>Lorry/van</i>	Kereta <i>Motorcar</i>	Motosikal/ Skuter <i>Motorcycle/ scooter</i>		
Sarawak (samb.)								
Mukah	2016	64	17	13	6	15	-	13
	2017	74	16	4	9	30	-	15
	2018	83	16	-	2	29	-	36
Padawan	2016	801	136	27	143	380	15	100
	2017	830	89	12	114	541	-	74
	2018	720	244	12	95	240	1	128
Saratok	2016	31	10	-	1	12	-	8
	2017	26	8	1	1	14	-	2
	2018	14	6	1	-	2	-	5
Sarikei	2016	180	58	3	18	32	8	61
	2017	149	60	1	15	27	-	46
	2018	149	67	-	6	23	-	53
Serian	2016	111	18	4	6	63	-	20
	2017	120	27	-	6	66	1	20
	2018	103	35	-	3	40	1	24
Sibu	2016	706	180	31	47	250	11	187
	2017	634	186	6	48	191	-	203
	2018	626	212	7	41	217	-	149
Simunjan	2016	46	18	1	-	18	-	9
	2017	29	5	1	-	19	-	4
	2018	30	9	-	-	14	-	7
Song	2016	4	2	-	-	-	-	2
	2017	4	1	-	-	-	-	3
	2018	10	6	1	-	-	-	3
Sri Aman	2016	109	31	5	6	35	-	32
	2017	95	36	1	4	19	-	35
	2018	73	36	1	-	12	-	24
Tatau	2016	21	2	3	-	5	-	11
	2017	12	1	-	1	3	-	7
	2018	25	-	2	1	7	-	15

Sumber: Polis Diraja Malaysia
Source: Royal Malaysia Police

Jadual 1.7 : Jenayah harta benda mengikut kontinjen, daerah PDRM dan jenis jenayah, Malaysia, 2016-2018 (samb.)

Table 1.7 : Property crime by contingent, PDRM district and type of crime, Malaysia, 2016-2018 (cont'd)

Kontinjen/Daerah PDRM <i>Contingent/ PDRM District</i>	Tahun <i>Year</i>	Jumlah <i>Total</i>	Pecah rumah dan curi <i>House break- in and theft</i>	Kecurian kenderaan <i>Vehicles theft</i>			Curi/ Ragut <i>Theft/ Snatch</i>	Kecurian lain <i>Other theft</i>
				Lori/van <i>Lorry/van</i>	Kereta <i>Motorcar</i>	Motosikal/ Skuter <i>Motorcycle/ scooter</i>		
Selangor	2016	24,612	5,497	1,140	3,309	8,890	983	4,793
	2017	19,599	4,133	844	2,586	7,945	140	3,951
	2018	16,762	3,515	654	2,358	6,510	87	3,638
Ampang Jaya	2016	2,549	600	82	313	780	233	541
	2017	1,960	390	58	274	817	3	418
	2018	1,828	426	53	234	709	1	405
Gombak	2016	2,862	734	105	478	1,192	20	333
	2017	2,246	472	101	388	1,067	3	215
	2018	1,931	390	84	321	886	-	250
Hulu Selangor	2016	405	70	24	30	190	7	84
	2017	372	86	14	29	152	2	89
	2018	357	65	8	32	150	5	97
Kajang	2016	3,235	824	143	354	1,286	146	482
	2017	2,641	698	107	245	920	-	671
	2018	1,906	415	106	247	800	-	338
Klang Selatan	2016	1,704	372	86	277	718	18	233
	2017	1,610	448	75	198	671	8	210
	2018	1,425	389	47	206	531	-	252
Klang Utara	2016	1,204	287	66	166	471	25	189
	2017	991	165	55	141	423	17	190
	2018	775	146	23	122	312	3	169
Kuala Langat	2016	594	78	29	34	364	4	85
	2017	490	80	22	33	275	1	79
	2018	395	43	17	30	231	1	73
Kuala Selangor	2016	418	90	14	21	230	6	57
	2017	320	76	26	20	155	2	41
	2018	286	74	7	21	136	-	48
Petaling Jaya	2016	3,701	750	103	578	1,211	240	819
	2017	3,076	616	85	425	1,225	31	694
	2018	2,618	552	51	412	877	19	707
Sabak Bernam	2016	352	95	3	10	135	30	79
	2017	332	104	12	12	102	15	87
	2018	303	81	8	10	97	7	100
Sepang	2016	915	221	36	76	195	16	371
	2017	598	120	14	48	170	-	246
	2018	534	111	12	47	148	-	216
Serdang	2016	2,158	515	117	404	429	141	552
	2017	1,372	292	49	349	366	22	294
	2018	1,291	277	63	310	338	-	303
Sg. Buloh	2016	1,184	256	33	105	457	40	293
	2017	1,013	205	39	91	398	14	266
	2018	859	234	21	64	276	42	222
Shah Alam	2016	1,624	166	134	258	847	-	219
	2017	1,391	92	99	184	851	-	165
	2018	1,261	105	85	160	729	-	182
Subang Jaya	2016	1,707	439	165	205	385	57	456
	2017	1,187	289	88	149	353	22	286
	2018	993	207	69	142	290	9	276

Sumber: Polis Diraja Malaysia
Source: Royal Malaysia Police

Jadual 1.7 : Jenayah harta benda mengikut kontinjen, daerah PDRM dan jenis jenayah, Malaysia, 2016-2018 (samb.)

Table 1.7 : Property crime by contingent, PDRM district and type of crime, Malaysia, 2016-2018 (cont'd)

Kontinjen/Daerah PDRM <i>Contingent/ PDRM District</i>	Tahun <i>Year</i>	Jumlah <i>Total</i>	Pecah rumah dan curi <i>House break- in and theft</i>	Kecurian kenderaan <i>Vehicles theft</i>			Curi/ Ragut <i>Theft/ Snatch</i>	Kecurian lain <i>Other theft</i>
				Lori/van <i>Lorry/van</i>	Kereta <i>Motorcar</i>	Motosikal/ Skuter <i>Motorcycle/ scooter</i>		
Terengganu	2016	2,087	452	28	203	949	8	447
	2017	1,903	456	22	146	914	-	365
	2018	1,532	420	10	77	605	1	419
Besut	2016	411	80	3	47	223	4	54
	2017	396	80	4	50	221	-	41
	2018	302	92	1	21	145	-	43
Dungun	2016	295	80	6	7	126	-	76
	2017	263	69	3	9	121	-	61
	2018	243	62	2	8	97	-	74
Hulu Terengganu	2016	129	43	2	13	48	-	23
	2017	123	45	5	3	46	-	24
	2018	77	17	-	3	32	-	25
Kemaman	2016	357	46	7	30	179	-	95
	2017	286	45	2	25	165	-	49
	2018	226	49	2	4	104	-	67
Kuala Terengganu	2016	652	154	7	80	273	3	135
	2017	604	141	7	45	267	-	144
	2018	487	127	3	35	172	-	150
Marang	2016	148	35	1	8	59	1	44
	2017	143	60	-	3	54	-	26
	2018	114	50	1	2	39	1	21
Setiu	2016	95	14	2	18	41	-	20
	2017	88	16	1	11	40	-	20
	2018	83	23	1	4	16	-	39

Sumber: Polis Diraja Malaysia
Source: Royal Malaysia Police

Jadual 1.7 : Jenayah harta benda mengikut kontinjen, daerah PDRM dan jenis jenayah, Malaysia, 2016-2018 (samb.)

Table 1.7 : Property crime by contingent, PDRM district and type of crime, Malaysia, 2016-2018 (cont'd)

Kontinjen/Daerah PDRM Contingent/ PDRM District	Tahun Year	Jumlah Total	Pecah rumah dan curi House break-in and theft	Kecurian kenderaan Vehicles theft			Curi/ Ragut Theft/ Snatch	Kecurian lain Other theft
				Lori/van Lorry/van	Kereta Motorcar	Motosikal/ Skuter Motorcycle/ scooter		
W.P. Kuala Lumpur	2016	13,213	1,867	495	2,104	3,864	1,288	3,595
	2017	9,483	1,188	291	1,548	3,328	7	3,121
	2018	8,990	1,104	253	1,482	3,030	3	3,118
Brickfields	2016	2,145	431	90	334	520	330	440
	2017	1,441	291	48	273	453	-	376
	2018	1,497	292	27	280	392	-	506
Cheras	2016	2,035	333	130	490	742	51	289
	2017	1,470	150	64	316	661	-	279
	2018	1,370	118	66	374	592	2	218
Dang Wangi	2016	3,311	202	27	182	637	663	1,600
	2017	2,254	134	15	126	525	6	1,448
	2018	2,162	151	17	112	496	-	1,386
Sentul	2016	2,697	373	203	678	883	60	500
	2017	2,063	283	121	506	704	-	449
	2018	1,850	245	87	425	612	1	480
Wangsa Maju	2016	2,762	481	42	394	1,000	178	667
	2017	2,019	281	41	321	894	1	481
	2018	1,916	247	54	283	867	-	465
W.P. Putrajaya	2016	263	47	3	26	82	6	99
	2017	236	49	2	6	91	-	88
	2018	195	51	2	8	71	-	63

Sumber: Polis Diraja Malaysia
Source: Royal Malaysia Police

Muka surat ini sengaja dibiarkan kosong
This page is deliberately left blank

**DADAH
DRUGS**

2

Muka surat ini sengaja dibiarkan kosong
This page is deliberately left blank

Jadual 2.1 : Bilangan fasiliti Agensi Antidadah Kebangsaan (AADK) dan penagih dadah yang dikesan mengikut jenis perkhidmatan, Malaysia, 2016-2018

Table 2.1 : Number of National Anti-Drugs Agency (NADA) facilities and drug addicts detected by type of services, Malaysia, 2016-2018

Perkara Items	2016	2017	2018
Fasiliti AADK <i>NADA facilities</i>	276	254	279
AADK daerah <i>NADA's district office</i>	105	105	109
Unit antidadah sempadan <i>Anti-drugs border unit</i>	5	5	5
<i>Cure & Care Rehabilitation Centre (CCRC)</i>	20	-	21
Klinik Cure & Care 1Malaysia <i>Cure & Care 1 Malaysia Clinic</i>	10	10	10
<i>Cure & Care Vocational Centre (CCVC)</i>	1	1	1
<i>Cure & Care Services Centre (CCSC)</i>	41	38	38
<i>Caring Community House (CCH)</i>	78	76	76
Pusat Integrasi Klien (PIK) <i>Client Integration Centre</i>	16	19	19
Penagih yang dikesan dan berada di bawah perkhidmatan <i>Drug addicts detected and under services</i>	60,418	71,307	59,729
Perkhidmatan pemulihan dalam komuniti (Pengawasan - AADK daerah & pusat jagaan lanjutan AADK) <i>Rehabilitation services in community (Monitoring - NADA district office & NADA advanced care centre)</i>	52,386	64,559	54,251
Perkhidmatan pemulihan dalam institusi (CCRC & Klinik C&C 1Malaysia) <i>(Rehabilitation services in institution (CCRC and C&C 1Malaysia Clinic)</i>	8,032	6,748	5,478

Sumber: Agensi Antidadah Kebangsaan Malaysia
Source: National Anti-Drugs Agency Malaysia

Jadual 2.2 : Penagih dadah mengikut negeri dan jantina, Malaysia, 2016-2018
Table 2.2 : Drug addicts by state and sex, Malaysia, 2016-2018

Negeri State	2016			2017			2018		
	Jumlah Total	Lelaki Male	Perempuan Female	Jumlah Total	Lelaki Male	Perempuan Female	Jumlah Total	Lelaki Male	Perempuan Female
Malaysia	30,844	29,660	1,184	25,922	24,926	996	25,267	24,314	953
Johor	2,565	2,436	129	2,108	1,981	127	2,352	2,214	138
Kedah	3,862	3,743	119	2,655	2,579	76	2,693	2,631	62
Kelantan	3,233	3,158	75	3,700	3,643	57	4,153	4,094	59
Melaka	930	871	59	613	590	23	736	709	27
Negeri Sembilan	1,172	1,130	42	1,012	967	45	1,374	1,302	72
Pahang	2,419	2,334	85	2,088	2,002	86	1,749	1,686	63
Perak	2,639	2,544	95	1,557	1,513	44	1,820	1,728	92
Perlis	692	665	27	654	629	25	582	556	26
Pulau Pinang	5,081	4,861	220	3,844	3,695	149	2,303	2,228	75
Sabah	1,044	1,002	42	1,047	1,005	42	1,200	1,160	40
Sarawak	534	502	32	440	413	27	693	646	47
Selangor	3,176	3,056	120	2,375	2,240	135	2,228	2,126	102
Terengganu	1,676	1,643	33	2,044	1,995	49	2,057	1,990	67
W.P. Kuala Lumpur	1,695	1,596	99	1,655	1,553	102	1,223	1,146	77
W.P. Labuan	79	73	6	92	85	7	72	67	5
W.P. Putrajaya	47	46	1	38	36	2	32	31	1

Sumber: Agensi Antidadah Kebangsaan Malaysia
 Source: National Anti-Drugs Agency Malaysia

Jadual 2.3 : Penagih dadah mengikut kumpulan umur, Malaysia, 2016-2018*Table 2.3 : Drug addicts by age group, Malaysia, 2016-2018*

Kumpulan umur <i>Age group</i>	2016	2017	2018
Jumlah <i>Total</i>	30,844	25,922	25,267
< 13	-	-	-
13-15	85	72	42
16-19	1,595	1,300	1,093
20-24	5,572	4,706	4,435
25-29	5,719	4,735	4,621
30-34	5,849	4,820	4,871
35-39	4,715	3,884	3,905
40+	7,309	6,405	6,300

Sumber: Agensi Antidadah Kebangsaan Malaysia*Source: National Anti-Drugs Agency Malaysia*

Jadual 2.4 : Penagih dadah mengikut jenis penagihan dadah, Malaysia, 2016-2018

Table 2.4 : Drug addicts by type of drug addiction, Malaysia, 2016-2018

Jenis dadah Type of drug	2016	2017	2018
Jumlah Total	31,764	26,791	26,449
Opiat^a Opiate	16,985	10,154	7,746
Methamphetamin (kristal)^b Methamphetamine (crystalline)	10,107	10,419	11,531
Methamphetamin (pil)^c Methamphetamine (pills)	-	4,366	4,853
Ganja^d Marijuana	1,236	1,066	1,122
Candu Opium	-	-	-
Stimulan jenis amfetamin^e Amphetamine-type stimulants (ATS)	3,395	764	1,152
Pil Psikotropik^f Psychotropic Pill	18	9	26
Lain-lain^g Others	23	13	19

Sumber: Agensi Antidadah Kebangsaan Malaysia

Source: National Anti-Drugs Agency Malaysia

Nota/Notes :

^a Merujuk kepada Heroin dan Morfin

Refers to Heroin and Morphine

^b Merujuk kepada Syabu, Ice & Batu

Refers to Syabu, Ice & Stone

^c Merujuk kepada Pil Kuda, Pil YABA, Pil YAMA & Pil Bom

Refers to Kuda Pills, Yaba Pills, YAMA Pills & Bom Pills

^d Termasuk Ganja, Hashish & Marijuana

Includes Cannabis, Hashish and Marijuana

^e Merujuk kepada Ecstasy dan Amfetamin

Refers to Ecstasy and Amphetamine

^f Termasuk Benzodiazepine, Pil Psikotropik & Eramin5

Includes Benzodiazepine, Psychotropic Pills & Eramine5

^g Termasuk Daun ketum, Depressen, Dissoasiative, Hallucinogens, Inhalan dan lain-lain

Includes Mitragyna, Depressen, Dissoociative, Hallucinogens, Inhalan and others

Data bilangan penagih dadah mengikut jenis penagihan dadah tidak semestinya menyamai jumlah penagih dadah seperti yang dilaporkan pada jadual 2.3. Ini kerana terdapat penagih yang menggunakan lebih daripada satu jenis dadah.

Data on the number of drug addicts by type of drug addiction are not necessarily equal to the number of drug addicts as reported in table 2.3. This is because drug addicts are poly drug users.

Jadual 2.5 : Penagih dadah mengikut kumpulan etnik, Malaysia, 2016-2018*Table 2.5 : Drug addicts by ethnic group, Malaysia, 2016-2018*

Kumpulan etnik <i>Ethnic group</i>	2016	2017	2018
Jumlah <i>Total</i>	30,844	25,922	25,267
Melayu/Malay	24,901	20,956	20,671
Cina/ Chinese	2,182	1,947	1,480
India/ Indian	2,428	1,760	1,602
Pribumi Sabah <i>Indigenous Sabah</i>	977	999	1,087
Pribumi Sarawak <i>Indigenous Sarawak</i>	154	113	223
Lain-lain <i>Others</i>	202	147	204

Sumber: Agensi Antidadah Kebangsaan Malaysia
Source: National Anti-Drugs Agency Malaysia

Nota/Notes :**1. Pribumi Sabah merujuk kepada semua etnik di Sabah***Indigenous Sabah refers to all ethnic in Sabah***2. Pribumi Sarawak merujuk kepada semua etnik di Sarawak***Indigenous Sarawak refers to all ethnic in Sarawak*

Jadual 2.6 : Penagih dadah mengikut kelulusan akademik, Malaysia, 2016-2018*Table 2.6 : Drug addicts by academic qualification, Malaysia, 2016-2018*

Kelulusan akademik <i>Academic qualification</i>	2016	2017	2018
Jumlah <i>Total</i>	30,844	25,922	25,267
Tidak Bersekolah <i>No Schooling</i>	3,351	3,751	4,044
Sekolah Rendah <i>Primary School</i>	2,898	2,370	2,118
PMR atau yang setaraf <i>PMR or equivalent</i>	11,730	9,082	8,451
SPM/SPMV atau yang setaraf <i>SPM/SPMV or equivalent</i>	11,314	9,311	9,114
STPM atau yang setaraf <i>STPM or equivalent</i>	218	166	166
Diploma	506	473	540
Sarjana Muda/Sarjana/PhD <i>Degree/Masters/PhD</i>	96	113	114
Lain-lain^a <i>Others</i>	731	656	720

Sumber: Agensi Antidadah Kebangsaan Malaysia*Source: National Anti-Drugs Agency Malaysia***Nota/ Note:**

^a **Termasuk Matrikulasi, Sijil Kemahiran Bukan MLVK Asas, Sijil Kemahiran Bukan MLVK Lanjutan, Sijil Kemahiran Bukan Teknikal; Sijil Kemahiran MLVK dan lain-lain sijil kemahiran yang berkaitan**
Includes Matriculation, Non MLVK Skill Certificate, Advanced Non MLVK Skill Certificate, Non Technical Skills Certificate, MLVK Skill Certificate and others

Jadual 2.7 : Penagih dadah mengikut jenis pekerjaan, Malaysia, 2016-2018*Table 2.7 : Drug addicts by type of occupation, Malaysia, 2016-2018*

Jenis pekerjaan <i>Type of work</i>	2016	2017	2018
Jumlah <i>Total</i>	30,844	25,922	25,267
Pertanian/Perikanan <i>Agriculture/Fishing</i>	1,857	1,443	1,457
Perkilangan <i>Manufacturing</i>	576	465	421
Binaan <i>Construction</i>	453	297	303
Pengangkutan <i>Transportation</i>	1,230	950	940
Perkhidmatan <i>Services</i>	2,299	1,744	1,822
Jualan <i>Sales</i>	2,101	1,708	1,607
Hiburan <i>Entertainment</i>	27	41	19
Pengurusan^a <i>Management</i>	215	247	207
Teknikal <i>Technical</i>	1,314	966	890
Pengkeranian <i>Clerical</i>	66	66	58
Buruh Am <i>Construction Worker</i>	5,232	5,416	5,621
Rencam/Sambilan <i>Part time Workers</i>	10,643	8,173	8,086
Penuntut <i>Student</i>	298	281	186
Penganggur <i>Unemployed</i>	4,533	4,125	3,650

Sumber: Agensi Antidadah Kebangsaan Malaysia
Source: National Anti-Drugs Agency Malaysia

Nota/ Note :

^a **Termasuk Penjawat Awam**

Includes Government Servant

Muka surat ini sengaja dibiarkan kosong
This page is deliberately left blank

RASUAH
CORRUPTION

3

Muka surat ini sengaja dibiarkan kosong
This page is deliberately left blank

Jadual 3.1 : Kertas siasatan mengikut negeri dan jenis kesalahan, Malaysia, 2016-2018

Table 3.1 : Investigation paper by state and type of offence, Malaysia, 2016-2018

Lokasi <i>Location</i>	Tahun <i>Year</i>	Jumlah <i>Total</i>	Menerima rasuah <i>Accepting bribery</i>	Memberi rasuah <i>Giving bribery</i>	Tuntutan palsu <i>False claims</i>	Salah guna kedudukan <i>Misuse position</i>	Lain-lain kesalahan <i>Other offences</i>
Malaysia	2016	985	331	140	367	89	58
	2017	833	280	168	203	81	101
	2018	766	246	91	231	101	97
Johor	2016	96	38	25	27	5	1
	2017	100	32	43	16	4	5
	2018	92	28	18	30	11	5
Kedah	2016	46	18	1	27	-	-
	2017	49	15	8	-	7	19
	2018	40	8	11	9	5	7
Kelantan	2016	33	19	7	4	3	-
	2017	14	7	1	4	2	-
	2018	15	5	4	4	1	1
Melaka	2016	32	4	4	20	3	1
	2017	16	3	1	7	5	-
	2018	21	4	-	16	1	-
Negeri Sembilan	2016	30	16	6	5	2	1
	2017	25	4	2	16	3	-
	2018	24	13	5	4	1	1
Pahang	2016	31	9	6	13	3	-
	2017	14	4	5	5	-	-
	2018	32	7	2	10	11	2
Perak	2016	78	23	5	40	7	3
	2017	56	18	11	14	10	3
	2018	48	9	7	18	9	5
Perlis	2016	46	12	1	28	4	1
	2017	10	6	-	3	1	-
	2018	11	4	1	2	2	2

Sumber: Suruhanjaya Pencegahan Rasuah Malaysia
Source: Malaysian Anti-Corruption Commission

Jadual 3.1 : Kertas siasatan mengikut negeri dan jenis kesalahan, Malaysia, 2016–2018 (samb.)

Table 3.1 : Investigation paper by state and type of offence, Malaysia, 2016–2018 (cont'd)

Lokasi <i>Location</i>	Tahun <i>Year</i>	Jumlah <i>Total</i>	Menerima rasuah <i>Accepting bribery</i>	Memberi rasuah <i>Giving bribery</i>	Tuntutan palsu <i>False claims</i>	Salah guna kedudukan <i>Misuse position</i>	Lain-lain kesalahan <i>Other offences</i>
Pulau Pinang	2016	44	14	1	4	25	-
	2017	41	21	8	10	1	1
	2018	36	17	0	8	9	2
Sabah	2016	104	32	13	39	15	5
	2017	91	29	6	46	8	2
	2018	108	28	8	50	14	8
Sarawak	2016	90	19	29	40	1	1
	2017	77	26	30	15	5	1
	2018	70	10	15	37	6	2
Selangor	2016	87	42	17	22	3	3
	2017	65	29	15	7	6	8
	2018	39	17	5	9	6	2
Terengganu	2016	52	1	7	44	-	-
	2017	43	5	9	26	2	1
	2018	34	8	6	9	6	5
W.P. Kuala Lumpur	2016	33	21	4	6	1	1
	2017	31	5	14	8	2	2
	2018	23	13	4	4	2	-
W.P. Labuan	2016	2	0	2	-	-	-
	2017	7	3	1	3	-	-
	2018	5	4	-	1	-	-
W.P. Putrajaya	2016	14	4	3	4	1	2
	2017	26	9	7	8	-	2
	2018	15	10	3	1	-	1
Ibu Pejabat	2016	167	59	9	44	16	39
	2017	168	64	7	15	25	57
	2018	153	61	2	19	17	54

Sumber: Suruhanjaya Pencegahan Rasuah Malaysia
Source: Malaysian Anti-Corruption Commission

Jadual 3.2 : Kertas siasatan mengikut jantina, negeri dan jenis kesalahan, Malaysia, 2016-2018 (samb.)

Table 3.2 : Investigation paper by sex, state and type of offence, Malaysia, 2016-2018 (cont'd)

Lelaki/Male

Lokasi <i>Location</i>	Tahun <i>Year</i>	Jumlah <i>Total</i>	Menerima rasuah <i>Accepting bribery</i>	Memberi rasuah <i>Giving bribery</i>	Tuntutan palsu <i>False claims</i>	Salah guna kedudukan <i>Misuse position</i>	Lain-lain kesalahan <i>Other offences</i>
Malaysia	2016	862	303	133	301	68	57
	2017	729	245	161	165	62	96
	2018	662	231	83	172	88	88
Johor	2016	83	37	23	19	3	1
	2017	83	28	42	5	4	4
	2018	78	25	16	23	10	4
Kedah	2016	25	15	1	9	-	-
	2017	41	14	8	-	-	19
	2018	37	8	11	8	3	7
Kelantan	2016	32	19	7	3	3	-
	2017	13	7	1	3	2	-
	2018	12	5	4	1	1	1
Melaka	2016	29	4	4	19	1	1
	2017	12	1	-	7	4	-
	2018	20	3	-	16	1	-
Negeri Sembilan	2016	28	15	6	4	2	1
	2017	18	1	2	15	-	-
	2018	22	13	4	3	1	1
Pahang	2016	30	8	6	13	3	-
	2017	11	4	3	4	-	-
	2018	25	7	2	3	11	2
Perak	2016	68	19	4	38	4	3
	2017	55	18	11	14	9	3
	2018	41	9	7	11	9	5
Perlis	2016	42	12	1	25	3	1
	2017	9	6	-	2	1	-
	2018	10	4	-	2	2	2

Sumber: Suruhanjaya Pencegahan Rasuah Malaysia
Source: Malaysian Anti-Corruption Commission

Jadual 3.2 : Kertas siasatan mengikut jantina, negeri dan jenis kesalahan, Malaysia, 2016-2018 (samb.)

Table 3.2 : Investigation paper by sex, state and type of offence, Malaysia, 2016-2018 (cont'd)

Lelaki/Male

Lokasi <i>Location</i>	Tahun <i>Year</i>	Jumlah <i>Total</i>	Menerima rasuah <i>Accepting bribery</i>	Memberi rasuah <i>Giving bribery</i>	Tuntutan palsu <i>False claims</i>	Salah guna kedudukan <i>Misuse position</i>	Lain-lain kesalahan <i>Other offences</i>
Pulau Pinang	2016	42	12	1	4	25	-
	2017	39	21	8	8	1	1
	2018	29	13	-	5	9	2
Sabah	2016	88	31	11	36	5	5
	2017	75	23	6	41	4	1
	2018	97	28	6	47	8	8
Sarawak	2016	77	15	27	33	1	1
	2017	68	18	30	14	5	1
	2018	47	9	15	16	6	1
Selangor	2016	77	41	17	15	1	3
	2017	58	28	13	4	6	7
	2018	32	16	5	7	2	2
Terengganu	2016	52	1	7	44	-	-
	2017	35	5	8	19	2	1
	2018	30	8	6	8	6	2
W.P. Kuala Lumpur	2016	27	18	4	3	1	1
	2017	25	1	14	6	2	2
	2018	22	12	4	4	2	-
W.P. Labuan	2016	2	-	2	-	-	-
	2017	6	3	1	2	-	-
	2018	4	4	-	-	-	-
W.P. Putrajaya	2016	13	3	3	4	1	2
	2017	25	9	7	7	-	2
	2018	13	10	1	1	-	1
Ibu Pejabat	2016	147	53	9	32	15	38
	2017	156	58	7	14	22	55
	2018	143	57	2	17	17	50

Sumber: Suruhanjaya Pencegahan Rasuah Malaysia

Source: Malaysian Anti-Corruption Commission

Jadual 3.2 : Kertas siasatan mengikut jantina, negeri dan jenis kesalahan, Malaysia, 2016-2018 (samb.)

Table 3.2 : Investigation paper by sex, state and type of offence, Malaysia, 2016-2018 (cont'd)

Perempuan/Female

Lokasi Location	Tahun Year	Jumlah Total	Menerima rasuah Accepting bribery	Memberi rasuah Giving bribery	Tuntutan palsu False claims	Salah guna kedudukan Misuse position	Lain-lain kesalahan Other offences
Malaysia	2016	123	28	7	66	21	1
	2017	104	35	7	38	19	5
	2018	104	15	8	59	13	9
Johor	2016	13	1	2	8	2	-
	2017	17	4	1	11	-	1
	2018	14	3	2	7	1	1
Kedah	2016	21	3	-	18	-	-
	2017	8	1	-	-	7	-
	2018	3	-	-	1	2	-
Kelantan	2016	1	-	-	1	-	-
	2017	1	-	-	1	-	-
	2018	3	-	-	3	-	-
Melaka	2016	3	-	-	1	2	-
	2017	4	2	1	-	1	-
	2018	1	1	-	-	-	-
Negeri Sembilan	2016	2	1	-	1	-	-
	2017	7	3	-	1	3	-
	2018	2	-	1	1	-	-
Pahang	2016	1	1	-	-	-	-
	2017	3	-	2	1	-	-
	2018	7	-	-	7	-	-
Perak	2016	10	4	1	2	3	-
	2017	1	-	-	-	1	-
	2018	7	-	-	7	-	-
Perlis	2016	4	-	-	3	1	-
	2017	1	-	-	1	-	-
	2018	1	-	1	-	-	-

Sumber: Suruhanjaya Pencegahan Rasuah Malaysia
Source: Malaysian Anti-Corruption Commission

Jadual 3.2 : Kertas siasatan mengikut jantina, negeri dan jenis kesalahan, Malaysia, 2016-2018 (samb.)

Table 3.2 : Investigation paper by sex, state and type of offence, Malaysia, 2016-2018 (cont'd)

Perempuan/Female

Lokasi <i>Location</i>	Tahun <i>Year</i>	Jumlah <i>Total</i>	Menerima rasuah <i>Accepting bribery</i>	Memberi rasuah <i>Giving bribery</i>	Tuntutan palsu <i>False claims</i>	Salah guna kedudukan <i>Misuse position</i>	Lain-lain kesalahan <i>Other offences</i>
Pulau Pinang	2016	2	2	-	-	-	-
	2017	2	-	-	2	-	-
	2018	7	4	-	3	-	-
Sabah	2016	16	1	2	3	10	-
	2017	16	6	-	5	4	1
	2018	11	-	2	3	6	-
Sarawak	2016	13	4	2	7	-	-
	2017	9	8	-	1	-	-
	2018	23	1	-	21	-	1
Selangor	2016	10	1	-	7	2	-
	2017	7	1	2	3	-	1
	2018	7	1	-	2	4	-
Terengganu	2016	-	-	-	-	-	-
	2017	8	-	1	7	-	-
	2018	4	-	-	1	-	3
W.P. Kuala Lumpur	2016	6	3	-	3	-	-
	2017	6	4	-	2	-	-
	2018	1	1	-	-	-	-
W.P. Labuan	2016	-	-	-	-	-	-
	2017	1	-	-	1	-	-
	2018	1	-	-	1	-	-
W.P. Putrajaya	2016	1	1	-	-	-	-
	2017	1	-	-	1	-	-
	2018	2	-	2	-	-	-
Ibu Pejabat	2016	20	6	-	12	1	1
	2017	12	6	-	1	3	2
	2018	10	4	-	2	-	4

Sumber: Suruhanjaya Pencegahan Rasuah Malaysia
Source: Malaysian Anti-Corruption Commission

Jadual 3.3 : Statistik tangkapan mengikut negeri dan jenis kesalahan, Malaysia, 2016-2018

Table 3.3 : Statistics on arrests by state and type of offence, Malaysia, 2016-2018

Lokasi <i>Location</i>	Tahun <i>Year</i>	Jumlah <i>Total</i>	Menerima rasuah <i>Accepting bribery</i>	Memberi rasuah <i>Giving bribery</i>	Tuntutan palsu <i>False claims</i>	Salah guna kedudukan <i>Misuse position</i>	Lain-lain kesalahan <i>Other offences</i>
Malaysia	2016	939	462	192	205	28	52
	2017	879	408	240	142	54	35
	2018	894	394	124	232	93	51
Johor	2016	127	51	28	44	4	-
	2017	100	37	47	11	3	2
	2018	147	43	22	79	1	2
Kedah	2016	76	40	3	33	-	-
	2017	38	22	13	-	2	1
	2018	55	21	18	6	7	3
Kelantan	2016	16	5	6	3	-	2
	2017	9	7	1	1	-	-
	2018	6	-	5	-	-	1
Melaka	2016	50	6	8	35	1	-
	2017	26	3	2	15	6	-
	2018	6	5	-	1	-	-
Negeri Sembilan	2016	25	15	6	3	-	1
	2017	30	4	3	19	4	-
	2018	42	29	6	6	1	-
Pahang	2016	33	11	12	5	4	1
	2017	55	28	16	10	-	1
	2018	20	3	2	-	10	5
Perak	2016	51	41	5	1	-	4
	2017	46	29	11	3	-	3
	2018	28	15	6	1	3	3
Perlis	2016	39	14	-	23	-	2
	2017	10	6	2	-	2	-
	2018	6	3	1	-	-	2

Sumber: Suruhanjaya Pencegahan Rasuah Malaysia
Source: Malaysian Anti-Corruption Commission

Jadual 3.3 : Statistik tangkapan mengikut negeri dan jenis kesalahan, Malaysia, 2016-2018 (samb.)

Table 3.3 : Statistics on arrests by state and type of offence, Malaysia, 2016-2018 (cont'd)

Lokasi <i>Location</i>	Tahun <i>Year</i>	Jumlah <i>Total</i>	Menerima rasuah <i>Accepting bribery</i>	Memberi rasuah <i>Giving bribery</i>	Tuntutan palsu <i>False claims</i>	Salah guna kedudukan <i>Misuse position</i>	Lain-lain kesalahan <i>Other offences</i>
Pulau Pinang	2016	35	31	1	1	1	1
	2017	65	32	21	11	1	-
	2018	61	41	-	4	16	-
Sabah	2016	57	32	15	7	-	3
	2017	58	35	7	12	1	3
	2018	124	37	13	71	2	1
Sarawak	2016	86	37	42	6	1	-
	2017	66	25	30	9	2	-
	2018	67	18	21	21	3	4
Selangor	2016	79	41	21	16	1	-
	2017	82	42	25	7	7	1
	2018	66	38	6	12	10	-
Terengganu	2016	15	3	7	-	-	5
	2017	40	7	14	14	1	4
	2018	44	27	6	5	3	3
W.P. Kuala Lumpur	2016	43	36	4	1	-	2
	2017	42	21	14	5	-	2
	2018	35	11	8	16	-	-
W.P. Labuan	2016	4	-	4	-	-	-
	2017	5	3	2	-	-	-
	2018	4	4	-	-	-	-
W.P. Putrajaya	2016	11	6	4	1	-	-
	2017	14	5	8	1	-	-
	2018	19	15	4	-	-	-
Ibu Pejabat	2016	192	93	26	26	16	31
	2017	193	102	24	24	25	18
	2018	164	84	6	10	37	27

Sumber: Suruhanjaya Pencegahan Rasuah Malaysia
Source: Malaysian Anti-Corruption Commission

Jadual 3.4 : Statistik tangkapan mengikut jantina, negeri dan jenis kesalahan, Malaysia, 2016-2018 (samb.)

Table 3.4 : Statistics on arrests by sex, state and type of offence, Malaysia, 2016-2018 (cont'd)

Lelaki/Male

Lokasi <i>Location</i>	Tahun <i>Year</i>	Jumlah <i>Total</i>	Menerima rasuah <i>Accepting bribery</i>	Memberi rasuah <i>Giving bribery</i>	Tuntutan palsu <i>False claims</i>	Salah guna kedudukan <i>Misuse position</i>	Lain-lain kesalahan <i>Other offences</i>
Malaysia	2016	829	430	182	147	22	48
	2017	778	360	224	117	45	32
	2018	769	360	109	179	81	40
Johor	2016	102	49	26	23	4	-
	2017	86	30	46	5	3	2
	2018	112	40	19	52	1	-
Kedah	2016	55	36	3	16	-	-
	2017	34	21	11	-	1	1
	2018	42	21	17	2	1	1
Kelantan	2016	15	5	6	2	-	2
	2017	9	7	1	1	-	-
	2018	6	-	5	-	-	1
Melaka	2016	46	6	8	32	-	-
	2017	23	2	1	15	5	-
	2018	5	4	-	1	-	-
Negeri Sembilan	2016	24	14	6	3	-	1
	2017	22	2	2	17	1	-
	2018	38	29	4	4	1	-
Pahang	2016	31	10	11	5	4	1
	2017	49	28	14	6	-	1
	2018	20	3	2	-	10	5
Perak	2016	50	40	5	1	-	4
	2017	43	27	11	3	-	2
	2018	27	14	6	1	3	3
Perlis	2016	37	14	-	21	-	2
	2017	8	5	2	-	1	-
	2018	6	3	1	-	-	2

Sumber: Suruhanjaya Pencegahan Rasuah Malaysia

Source: Malaysian Anti-Corruption Commission

Jadual 3.4 : Statistik tangkapan mengikut jantina, negeri dan jenis kesalahan, Malaysia, 2016-2018 (samb.)

Table 3.4 : Statistics on arrests by sex, state and type of offence, Malaysia, 2016-2018 (cont'd)

Lelaki/Male

Lokasi <i>Location</i>	Tahun <i>Year</i>	Jumlah <i>Total</i>	Menerima rasuah <i>Accepting bribery</i>	Memberi rasuah <i>Giving bribery</i>	Tuntutan palsu <i>False claims</i>	Salah guna kedudukan <i>Misuse position</i>	Lain-lain kesalahan <i>Other offences</i>
Pulau Pinang	2016	29	25	1	1	1	1
	2017	59	32	18	8	1	-
	2018	56	36	-	4	16	-
Sabah	2016	55	32	14	6	-	3
	2017	48	26	7	11	1	3
	2018	121	37	10	71	2	1
Sarawak	2016	76	33	37	6	-	-
	2017	58	19	30	7	2	-
	2018	50	15	18	11	3	3
Selangor	2016	70	39	21	10	-	-
	2017	70	36	22	4	7	1
	2018	54	35	6	7	6	-
Terengganu	2016	14	3	7	-	-	4
	2017	34	6	12	12	1	3
	2018	42	26	6	5	3	2
W.P. Kuala Lumpur	2016	37	31	4	-	-	2
	2017	39	19	14	4	-	2
	2018	30	9	7	14	-	-
W.P. Labuan	2016	3	-	3	-	-	-
	2017	5	3	2	-	-	-
	2018	4	4	-	-	-	-
W.P. Putrajaya	2016	10	5	4	1	-	-
	2017	14	5	8	1	-	-
	2018	16	14	2	-	-	-
Ibu Pejabat	2016	175	88	26	20	13	28
	2017	177	92	23	23	22	17
	2018	140	70	6	7	35	22

Sumber: Suruhanjaya Pencegahan Rasuah Malaysia

Source: Malaysian Anti-Corruption Commission

Jadual 3.4 : Statistik tangkapan mengikut jantina, negeri dan jenis kesalahan, Malaysia, 2016-2018 (samb.)

Table 3.4 : Statistics on arrests by sex, state and type of offence, Malaysia, 2016-2018 (cont'd)

Perempuan/Female

Lokasi <i>Location</i>	Tahun <i>Year</i>	Jumlah <i>Total</i>	Menerima rasuah <i>Accepting bribery</i>	Memberi rasuah <i>Giving bribery</i>	Tuntutan palsu <i>False claims</i>	Salah guna kedudukan <i>Misuse position</i>	Lain-lain kesalahan <i>Other offences</i>
Malaysia	2016	110	32	10	58	6	4
	2017	101	48	16	25	9	3
	2018	125	34	15	53	12	11
Johor	2016	25	2	2	21	-	-
	2017	14	7	1	6	-	-
	2018	35	3	3	27	-	2
Kedah	2016	21	4	-	17	-	-
	2017	4	1	2	-	1	-
	2018	13	-	1	4	6	2
Kelantan	2016	1	-	-	1	-	-
	2017	-	-	-	-	-	-
	2018	-	-	-	-	-	-
Melaka	2016	4	-	-	3	1	-
	2017	3	1	1	-	1	-
	2018	1	1	-	-	-	-
Negeri Sembilan	2016	1	1	-	-	-	-
	2017	8	2	1	2	3	-
	2018	4	-	2	2	-	-
Pahang	2016	2	1	1	-	-	-
	2017	6	-	2	4	-	-
	2018	-	-	-	-	-	-
Perak	2016	1	1	-	-	-	-
	2017	3	2	-	-	-	1
	2018	1	1	-	-	-	-
Perlis	2016	2	-	-	2	-	-
	2017	2	1	-	-	1	-
	2018	-	-	-	-	-	-

Sumber: Suruhanjaya Pencegahan Rasuah Malaysia

Source: Malaysian Anti-Corruption Commission

Jadual 3.4 : Statistik tangkapan mengikut jantina, negeri dan jenis kesalahan, Malaysia, 2016-2018 (samb.)

Table 3.4 : Statistics on arrests by sex, state and type of offence, Malaysia, 2016-2018 (cont'd)

Perempuan/Female

Lokasi <i>Location</i>	Tahun <i>Year</i>	Jumlah <i>Total</i>	Menerima rasuah <i>Accepting bribery</i>	Memberi rasuah <i>Giving bribery</i>	Tuntutan palsu <i>False claims</i>	Salah guna kedudukan <i>Misuse position</i>	Lain-lain kesalahan <i>Other offences</i>
Pulau Pinang	2016	6	6	-	-	-	-
	2017	6	-	3	3	-	-
	2018	5	5	-	-	-	-
Sabah	2016	2	-	1	1	-	-
	2017	10	9	-	1	-	-
	2018	3	-	3	-	-	-
Sarawak	2016	10	4	5	-	1	-
	2017	8	6	-	2	-	-
	2018	17	3	3	10	-	1
Selangor	2016	9	2	-	6	1	-
	2017	12	6	3	3	-	-
	2018	12	3	-	5	4	-
Terengganu	2016	1	-	-	-	-	1
	2017	6	1	2	2	-	1
	2018	2	1	-	-	-	1
W.P. Kuala Lumpur	2016	6	5	-	1	-	-
	2017	3	2	-	1	-	-
	2018	5	2	1	2	-	-
W.P. Labuan	2016	1	-	1	-	-	-
	2017	-	-	-	-	-	-
	2018	-	-	-	-	-	-
W.P. Putrajaya	2016	1	1	-	-	-	-
	2017	-	-	-	-	-	-
	2018	3	1	2	-	-	-
Ibu Pejabat	2016	17	5	-	6	3	3
	2017	16	10	1	1	3	1
	2018	24	14	-	3	2	5

Sumber: Suruhanjaya Pencegahan Rasuah Malaysia

Source: Malaysian Anti-Corruption Commission

Jadual 3.5 : Kesalahan tata tertib mengikut negeri, Malaysia, 2016-2018

Table 3.5 : Disciplinary offences by state, Malaysia, 2016-2018

Lokasi Location	Tahun Year	A	B	C	D	E
Malaysia	2016	103	116	86	1	12
	2017	212	179	316	2	3
	2018	74	24	176	7	-
Johor	2016	8	17	24	-	-
	2017	18	4	39	2	2
	2018	3	5	3	-	-
Kedah	2016	-	3	-	-	-
	2017	3	-	14	-	-
	2018	-	2	8	-	-
Kelantan	2016	1	3	2	-	-
	2017	2	3	2	-	-
	2018	1	-	17	-	-
Melaka	2016	22	5	5	-	-
	2017	4	-	3	-	-
	2018	-	-	2	-	-
Negeri Sembilan	2016	1	2	1	-	-
	2017	8	1	6	-	-
	2018	27	-	12	-	-
Pahang	2016	6	12	8	-	-
	2017	1	1	13	-	-
	2018	-	-	6	-	-
Perak	2016	2	14	8	-	-
	2017	18	4	15	-	-
	2018	10	-	20	-	-
Perlis	2016	28	-	3	-	3
	2017	2	-	12	-	1
	2018	-	-	9	-	-

Sumber: Suruhanjaya Pencegahan Rasuah Malaysia

Source: Malaysian Anti-Corruption Commission

Nota/Notes:

- A Mengemukakan tuntutan palsu atau pengesahan yang mengandungi butiran palsu**
Submitting false claims or confirmation containing false details
- B Tidak melaksanakan tugas dan menggunakan kedudukan atau jawatan untuk kepentingan diri**
Not performing task and use position or office for personal gain
- C Bersikap tidak jujur, tidak amanah, tidak bertanggungjawab, cuai, melakukan penyelewengan dan kurang cekap dalam melaksanakan tugas-tugas yang melibatkan kewangan jabatan/ Tidak mengikut prosedur jabatan (ingkar perintah) dan tidak mematuhi prosedur jabatan**
Being dishonest, untrustworthy, irresponsible, negligent, guilty of embezzlement and less efficient in performing task related to department's finance/ Not in accordance with department's procedures (insubordination) and are not in compliance with department's procedures
- D Terima hadiah, keraian, meminjam wang/keberhutangan yang serius**
Receive gifts, entertainment, borrow money/ in serious debt
- E Menguruskan Perniagaan/ Pelaburan sendiri/ isteri/ anak/ saudara mara dalam waktu pejabat atau semasa bertugas rasmi**
Manage own/ wife/ children/ relatives' business/ investment during office hours or official duty

Jadual 3.5 : Kesalahan tata tertib mengikut negeri, Malaysia, 2015-2018 (samb.)

Table 3.5 : Disciplinary offences by state, Malaysia, 2015-2018 (cont'd)

Lokasi Location	Tahun Year	A	B	C	D	E
Pulau Pinang	2016	-	5	5	-	-
	2017	-	1	18	-	-
	2018	1	1	1	-	-
Sabah	2016	29	9	2	-	2
	2017	3	-	7	-	-
	2018	8	-	11	-	-
Sarawak	2016	3	9	6	-	-
	2017	2	-	7	-	-
	2018	-	5	9	1	-
Selangor	2016	-	10	3	-	-
	2017	-	1	7	-	-
	2018	1	-	12	1	-
Terengganu	2016	-	-	-	-	-
	2017	19	-	2	-	-
	2018	2	3	1	-	-
W.P. Kuala Lumpur	2016	1	7	-	-	7
	2017	4	5	18	-	-
	2018	-	1	8	-	-
W.P. Labuan	2016	-	-	-	-	-
	2017	-	-	2	-	-
	2018	-	1	-	-	-
W.P. Putrajaya	2016	1	3	1	-	-
	2017	-	-	2	-	-
	2018	-	-	-	-	-
Ibu Pejabat	2016	1	17	18	1	-
	2017	5	5	16	-	-
	2018	21	6	56	5	-

Sumber: Suruhanjaya Pencegahan Rasuah Malaysia

Source: Malaysian Anti-Corruption Commission

Nota/Notes:

- A Mengemukakan tuntutan palsu atau pengesahan yang mengandungi butiran palsu**
Submitting false claims or confirmation containing false details
- B Tidak melaksanakan tugas dan menggunakan kedudukan atau jawatan untuk kepentingan diri**
Not performing task and use position or office for personal gain
- C Bersikap tidak jujur, tidak amanah, tidak bertanggungjawab, cuai, melakukan penyelewengan dan kurang cekap dalam melaksanakan tugas-tugas yang melibatkan kewangan jabatan/ Tidak mengikut prosedur jabatan (ingkar perintah) dan tidak mematuhi prosedur jabatan**
Being dishonest, untrustworthy, irresponsible, negligent, guilty of embezzlement and less efficient in performing task related to department's finance/ Not in accordance with department's procedures (insubordination) and are not in compliance with department's procedures
- D Terima hadiah, keraian, meminjam wang/keberhutangan yang serius**
Receive gifts, entertainment, borrow money/ in serious debt
- E Menguruskan Perniagaan/ Pelaburan sendiri/ isteri/ anak/ saudara mara dalam waktu pejabat atau semasa bertugas rasmi**
Manage own/ wife/ children/ relatives' business/ investment during office hours or official duty

Jadual 3.6 : Kesalahan tata tertib mengikut jantina dan negeri, Malaysia, 2016-2018 (samb.)

Table 3.6 : Disciplinary offences by sex and state, Malaysia, 2016-2018 (samb.)

Lelaki/Male

Lokasi Location	Tahun Year	A	B	C	D	E
Malaysia	2016	89	112	77	-	9
	2017	75	16	192	2	1
	2018	57	22	159	6	-
Johor	2016	4	16	21	-	-
	2017	18	2	38	2	-
	2018	2	5	3	-	-
Kedah	2016	-	3	-	-	-
	2017	2	-	14	-	-
	2018	-	2	8	-	-
Kelantan	2016	1	3	2	-	-
	2017	2	3	2	-	-
	2018	1	-	17	-	-
Melaka	2016	22	5	5	-	-
	2017	4	-	30	-	-
	2018	-	-	2	-	-
Negeri Sembilan	2016	1	2	1	-	-
	2017	8	1	6	-	-
	2018	17	-	11	-	-
Pahang	2016	5	12	7	-	-
	2017	1	1	13	-	-
	2018	-	-	6	-	-
Perak	2016	2	14	8	-	-
	2017	18	1	15	-	-
	2018	10	-	20	-	-
Perlis	2016	23	-	3	-	3
	2017	2	-	9	-	1
	2018	-	-	9	-	-

Sumber: Suruhanjaya Pencegahan Rasuah Malaysia

Source: Malaysian Anti-Corruption Commission

Nota/Notes:

- A Mengemukakan tuntutan palsu atau pengesahan yang mengandungi butiran palsu**
Submitting false claims or confirmation containing false details
- B Tidak melaksanakan tugas dan menggunakan kedudukan atau jawatan untuk kepentingan diri**
Not performing task and use position or office for personal gain
- C Bersikap tidak jujur, tidak amanah, tidak bertanggungjawab, cuai, melakukan penyelewengan dan kurang cekap dalam melaksanakan tugas-tugas yang melibatkan kewangan jabatan/ Tidak mengikut prosedur jabatan (ingkar perintah) dan tidak mematuhi prosedur jabatan**
Being dishonest, untrustworthy, irresponsible, negligent, guilty of embezzlement and less efficient in performing task related to department's finance/ Not in accordance with department's procedures (insubordination) and are not in compliance with department's procedures
- D Terima hadiah, keraian, meminjam wang/keberhutangan yang serius**
Receive gifts, entertainment, borrow money/ in serious debt
- E Menguruskan Perniagaan/ Pelaburan sendiri/ isteri/ anak/ saudara mara dalam waktu pejabat atau semasa bertugas rasmi**
Manage own/ wife/ children/ relatives' business/ investment during office hours or official duty

Jadual 3.6 : Kesalahan tata tertib mengikut jantina dan negeri, Malaysia, 2016-2018 (samb.)

Table 3.6 : Disciplinary offences by sex and state, Malaysia, 2016-2018 (samb.)

Lelaki/Male

Lokasi Location	Tahun Year	A	B	C	D	E
Pulau Pinang	2016	-	4	5	-	-
	2017	-	1	17	-	-
	2018	-	1	-	-	-
Sabah	2016	27	9	1	-	2
	2017	3	-	6	-	-
	2018	6	-	11	-	-
Sarawak	2016	3	7	3	-	-
	2017	2	-	4	-	-
	2018	-	5	6	1	-
Selangor	2016	-	10	3	-	-
	2017	-	1	7	-	-
	2018	1	-	11	1	-
Terengganu	2016	-	-	-	-	-
	2017	10	-	2	-	-
	2018	2	3	1	-	-
W.P. Kuala Lumpur	2016	-	7	-	-	4
	2017	1	2	15	-	-
	2018	-	1	7	-	-
W.P. Labuan	2016	-	-	-	-	-
	2017	-	-	2	-	-
	2018	-	1	-	-	-
W.P. Putrajaya	2016	-	3	1	-	-
	2017	-	-	1	-	-
	2018	-	-	-	-	-
Ibu Pejabat	2016	1	17	17	-	-
	2017	4	4	11	-	-
	2018	18	4	47	4	-

Sumber: Suruhanjaya Pencegahan Rasuah Malaysia

Source: Malaysian Anti-Corruption Commission

Nota/Notes :

- A Mengemukakan tuntutan palsu atau pengesahan yang mengandungi butiran palsu**
Submitting false claims or confirmation containing false details
- B Tidak melaksanakan tugas dan menggunakan kedudukan atau jawatan untuk kepentingan diri**
Not performing task and use position or office for personal gain
- C Bersikap tidak jujur, tidak amanah, tidak bertanggungjawab, cuai, melakukan penyelewengan dan kurang cekap dalam melaksanakan tugas-tugas yang melibatkan kewangan jabatan/ Tidak mengikut prosedur jabatan (ingkar perintah) dan tidak mematuhi prosedur jabatan**
Being dishonest, untrustworthy, irresponsible, negligent, guilty of embezzlement and less efficient in performing task related to department's finance/ Not in accordance with department's procedures (insubordination) and are not in compliance with department's procedures
- D Terima hadiah, keraian, meminjam wang/keberhutangan yang serius**
Receive gifts, entertainment, borrow money/ in serious debt
- E Menguruskan Perniagaan/ Pelaburan sendiri/ isteri/ anak/ saudara mara dalam waktu pejabat atau semasa bertugas rasmi**
Manage own/ wife/ children/ relatives' business/ investment during office hours or official duty

Jadual 3.6 : Kesalahan tata tertib mengikut jantina dan negeri, Malaysia, 2016-2018 (samb.)

Table 3.6 : Disciplinary offences by sex and state, Malaysia, 2016-2018 (samb.)

Perempuan/Female

Lokasi Location	Tahun Year	A	B	C	D	E
Malaysia	2016	14	4	9	1	3
	2017	14	9	18	-	2
	2018	17	2	16	1	-
Johor	2016	4	1	3	-	-
	2017	-	2	1	-	2
	2018	1	-	-	-	-
Kedah	2016	-	-	-	-	-
	2017	1	-	-	-	-
	2018	-	-	-	-	-
Kelantan	2016	-	-	-	-	-
	2017	-	-	-	-	-
	2018	-	-	-	-	-
Melaka	2016	-	-	-	-	-
	2017	-	-	-	-	-
	2018	-	-	-	-	-
Negeri Sembilan	2016	-	-	-	-	-
	2017	-	-	-	-	-
	2018	10	-	1	-	-
Pahang	2016	1	-	1	-	-
	2017	-	-	-	-	-
	2018	-	-	-	-	-
Perak	2016	-	-	-	-	-
	2017	-	3	-	-	-
	2018	-	-	-	-	-
Perlis	2016	5	-	-	-	-
	2017	-	-	3	-	-
	2018	-	-	-	-	-

Sumber: Suruhanjaya Pencegahan Rasuah Malaysia

Source: Malaysian Anti-Corruption Commission

Nota/Notes:

- A Mengemukakan tuntutan palsu atau pengesahan yang mengandungi butiran palsu**
Submitting false claims or confirmation containing false details
- B Tidak melaksanakan tugas dan menggunakan kedudukan atau jawatan untuk kepentingan diri**
Not performing task and use position or office for personal gain
- C Bersikap tidak jujur, tidak amanah, tidak bertanggungjawab, cuai, melakukan penyelewengan dan kurang cekap dalam melaksanakan tugas-tugas yang melibatkan kewangan jabatan/ Tidak mengikut prosedur jabatan (ingkar perintah) dan tidak mematuhi prosedur jabatan**
Being dishonest, untrustworthy, irresponsible, negligent, guilty of embezzlement and less efficient in performing task related to department's finance/ Not in accordance with department's procedures (insubordination) and are not in compliance with department's procedures
- D Terima hadiah, keraian, meminjam wang/keberhutangan yang serius**
Receive gifts, entertainment, borrow money/ in serious debt
- E Menguruskan Perniagaan/ Pelaburan sendiri/ isteri/ anak/ saudara mara dalam waktu pejabat atau semasa bertugas rasmi**
Manage own/ wife/ children/ relatives' business/ investment during office hours or official duty

Jadual 3.6 : Kesalahan tata tertib mengikut jantina dan negeri, Malaysia, 2016-2018 (samb.)

Table 3.6 : Disciplinary offences by sex and state, Malaysia, 2016-2018 (samb.)

Perempuan/Female

Lokasi Location	Tahun Year	A	B	C	D	E
Pulau Pinang	2016	-	1	-	-	-
	2017	-	-	1	-	-
	2018	1	-	1	-	-
Sabah	2016	2	-	1	-	-
	2017	-	-	1	-	-
	2018	2	-	-	-	-
Sarawak	2016	-	2	3	-	-
	2017	-	-	3	-	-
	2018	-	-	3	-	-
Selangor	2016	-	-	-	-	-
	2017	-	-	-	-	-
	2018	-	-	1	-	-
Terengganu	2016	-	-	-	-	-
	2017	9	-	-	-	-
	2018	-	-	-	-	-
W.P. Kuala Lumpur	2016	1	-	-	-	3
	2017	3	3	3	-	-
	2018	-	-	1	-	-
W.P. Labuan	2016	-	-	-	-	-
	2017	-	-	-	-	-
	2018	-	-	-	-	-
W.P. Putrajaya	2016	1	-	-	-	-
	2017	-	-	1	-	-
	2018	-	-	-	-	-
Ibu Pejabat	2016	-	-	1	1	-
	2017	1	1	5	-	-
	2018	3	2	9	1	-

Sumber: Suruhanjaya Pencegahan Rasuah Malaysia

Source: Malaysian Anti-Corruption Commission

Nota/Notes :

- A Mengemukakan tuntutan palsu atau pengesahan yang mengandungi butiran palsu**
Submitting false claims or confirmation containing false details
- B Tidak melaksanakan tugas dan menggunakan kedudukan atau jawatan untuk kepentingan diri**
Not performing task and use position or office for personal gain
- C Bersikap tidak jujur, tidak amanah, tidak bertanggungjawab, cuai, melakukan penyelewengan dan kurang cekap dalam melaksanakan tugas-tugas yang melibatkan kewangan jabatan/ Tidak mengikut prosedur jabatan (ingkar perintah) dan tidak mematuhi prosedur jabatan**
Being dishonest, untrustworthy, irresponsible, negligent, guilty of embezzlement and less efficient in performing task related to department's finance/ Not in accordance with department's procedures (insubordination) and are not in compliance with department's procedures
- D Terima hadiah, keraian, meminjam wang/keberhutangan yang serius**
Receive gifts, entertainment, borrow money/ in serious debt
- E Menguruskan Perniagaan/ Pelaburan sendiri/ isteri/ anak/ saudara mara dalam waktu pejabat atau semasa bertugas rasmi**
Manage own/ wife/ children/ relatives' business/ investment during office hours or official duty

ALAM SEKITAR
ENVIRONMENT

4

Muka surat ini sengaja dibiarkan kosong
This page is deliberately left blank

Jadual 4.1 : Pematuhan dalam penguatkuasaan pelepasan asap hitam dan bilangan saman yang dikeluarkan mengikut jenis kenderaan, Malaysia, 2016–2018

Table 4.1 : Compliance on enforcement of black smoke emission and number of summons issued by type of vehicle, Malaysia, 2016–2018

Jenis kenderaan <i>Type of vehicles</i>	Peratus pematuhan <i>Percentage of compliance</i>			Bilangan saman <i>Number of summons</i>		
	(%)					
	2016	2017	2018	2016	2017	2018
Jumlah <i>Total</i>	-	-	-	427	326	415
Bas <i>Buses</i>	100	99 ¹	99 ¹	14	12 ¹	35 ¹
Bas mini <i>Mini buses</i>	93	-	-	1	-	-
Kereta <i>Cars</i>	100	97 ²	100 ²	-	1 ²	- ²
Lori <i>Lorries</i>	100	99 ³	98 ³	95	268 ³	327 ³
Lori kecil <i>Small Lorries</i>	99	-	-	266	-	-
Teksi <i>Taxis</i>	100	-	-	-	-	-
Trak ringan <i>Light trucks</i>	100	99	-	31	38	32
Van <i>Vans</i>	99	99	-	20	7	21

Sumber: Jabatan Alam Sekitar
Source: Department of Environment

¹ Bas mini termasuk dalam kategori bas
Mini buses was included in buses category

² Teksi termasuk dalam kategori kereta
Taxi was included in cars category

³ Lori kecil termasuk dalam kategori lori
Small lorries was included in lorries category

Jadual 4.2 : Status pematuhan oleh industri terhadap Peraturan-Peraturan Kualiti Alam Sekitar (Udara Bersih) 1978, Malaysia, 2016–2018

Table 4.2 : Compliance status by industries of Environmental Quality (Clean Air) Regulations 1978, Malaysia, 2016–2018

Jenis industri <i>Type of industries</i>	2016	2017	2018
Asas logam <i>Basic metal</i>	100	100	100
Berasaskan getah <i>Rubber-based</i>	99	97	98
Berasaskan kayu <i>Wood-based</i>	100	100	100
Berasaskan kimia <i>Chemical-based</i>	100	100	100
Berasaskan pengangkutan <i>Transport-based</i>	100	100	100
Elektrik & elektronik <i>Electrical & electronics</i>	99	99	100
Fabrikasi logam <i>Metal fabrication</i>	100	100	100
Galian bukan logam <i>Non-metallic mineral</i>	99	100	99
Getah asli mentah <i>Raw natural rubber</i>	100	98	97
Jentera <i>Machinery</i>	99	100	100
Kertas <i>Paper</i>	100	98	99
Kilang minyak kelapa sawit mentah <i>Crude palm oil mill</i>	100	93	95
Kilang padi <i>Rice mill</i>	99	100	100

Sumber: Jabatan Alam Sekitar
Source: Department of Environment

Jadual 4.2 : Status pematuhan oleh industri terhadap Peraturan-Peraturan Kualiti Alam Sekitar (Udara Bersih) 1978, Malaysia, 2016–2018 (samb.)

Table 4.2 : Compliance status by industries of Environmental Quality (Clean Air) Regulations 1978, Malaysia, 2016–2018 (cont'd)

Jenis industri <i>Type of industries</i>	2016	2007	2018
Kuari <i>Quarry</i>	99	100	100
Makanan & minuman <i>Food & beverage</i>	99	100	99
Makanan ternakan <i>Animal feed</i>	99	98	98
Penapisan minyak masak <i>Edible oil refinery</i>	100	99	99
Penapisan petroleum <i>Petroleum refinery</i>	100	100	100
Penyudahan logam & sadur elektrik <i>Metal finishing & electroplating</i>	99	99	100
Plastik <i>Plastic</i>	100	100	99
Simen <i>Cement</i>	99	100	100
Tekstil <i>Textile</i>	100	100	100
Lain-lain <i>Others</i>	100	100	99

Sumber: Jabatan Alam Sekitar
Source: Department of Environment

Jadual 4.3 : Pendakwaan kesalahan bagi pencemaran air mengikut Akta, Malaysia, 2016–2018

Table 4.3 : Offences prosecuted for water pollution by Act, Malaysia, 2016–2018

Akta <i>Act</i>	2016	2017	2018
Jumlah <i>Total</i>	92	135	85
Peraturan-Peraturan Kualiti Alam Sekeliling (Efluen Perindustrian) 2009 <i>Environmental Quality Regulations (Industrial Effluents) 2009</i>	52	129	75
Peraturan-Peraturan Kualiti Alam Sekeliling (Kumbahan) 2009 <i>Environmental Quality Regulations (Sewage) 2009</i>	1	5	3
Seksyen 25 Akta Kualiti Alam Sekeliling 1974 <i>Section 25 Environmental Quality Act 1974</i>	39	1	7

Sumber: Jabatan Alam Sekitar
Source: Department of Environment

JENAYAH LAIN
OTHER CRIMES

5

Muka surat ini sengaja dibiarkan kosong
This page is deliberately left blank

Jadual 5.1 : Pesalah juvana mengikut negeri, Malaysia, 2016–2018

Table 5.1 : Juvenile offender by state, Malaysia, 2016–2018

Negeri State	2016			2017			2018		
	Jumlah Total	Kesalahan pertama First offence	Kesalahan berulang Repeated offence	Jumlah Total	Kesalahan pertama First offence	Kesalahan berulang Repeated offence	Jumlah Total	Kesalahan pertama First offence	Kesalahan berulang Repeated offence
Malaysia	4,886	4,328	558	5,443	4,967	476	5,294	4,619	675
Johor	533	485	48	566	522	44	519	457	62
Kedah	391	358	33	405	364	41	412	373	39
Kelantan	442	398	44	585	525	60	559	519	40
Melaka	193	182	11	168	167	1	114	104	10
Negeri Sembilan	215	196	19	179	171	8	263	242	21
Pahang	374	323	51	390	352	38	426	366	60
Perak	276	250	26	271	258	13	276	225	51
Perlis	155	145	10	158	148	10	54	51	3
Pulau Pinang	313	277	36	506	455	51	430	390	40
Sabah	424	366	58	476	446	30	553	528	25
Sarawak	275	228	47	339	284	55	225	187	38
Selangor	764	673	91	798	744	54	875	650	225
Terengganu	72	64	8	138	135	3	181	181	-
W.P. Kuala Lumpur	418	343	75	421	353	68	401	340	61
W.P. Labuan	17	17	-	20	20	-	-	-	-
W.P. Putrajaya	24	23	1	23	23	-	6	6	-

Sumber: Jabatan Kebajikan Masyarakat
Source: Department of Social Welfare

Jadual 5.2 : Statistik kes pemeriksaan dan penahanan, Malaysia, 2016-2018
Table 5.2 : Statistics on inspection and detention case, Malaysia, 2016-2018

Wilayah Region	2016		2017		2018	
	Pemeriksaan Inspection	Penahanan Detention	Pemeriksaan Inspection	Penahanan Detention	Pemeriksaan Inspection	Penahanan Detention
Malaysia	34,590	933	32,666	950	37,526	878
Wilayah Utara <i>North Region</i>	6,210	155	6,824	184	6791	173
Wilayah Selatan <i>South Region</i>	8,320	209	7,181	175	7971	217
Wilayah Timur <i>East Region</i>	4,250	146	3,888	147	3593	184
Wilayah Sarawak <i>Sarawak Region</i>	3,600	90	2,533	108	2,083	58
Wilayah Sabah <i>Sabah Region</i>	12,210	333	12,240	336	17,088	246

Sumber: Agensi Penguatkuasaan Maritim Malaysia
Source: Malaysian Maritime Enforcement Agency

Jadual 5.3 : Statistik kesalahan mengikut Akta, Malaysia, 2016–2018

Table 5.3 : Statistics on offence of by Act, Malaysia,2016–2018

Akta <i>Act</i>	2016	2017	2018
Akta Anti Dadah Kebangsaan 2004 <i>National Anti-drugs Agency Act 2004</i>	-	2	-
Akta Dadah Merbahaya 1952 <i>Dangerous Drugs Act 1952</i>	15	10	6
Akta Dius Api 1953 <i>Light dues Act 1953</i>	-	4	-
Akta Imigresen <i>Immigration Act</i>	174	113	120
Akta Kakisan, Letupan dan Senjata Merbahaya 1958 <i>Corrosive and Explosive Substances and Offensive Weapons Act 1958</i>	1	-	-
Akta Kastam <i>Customs Act</i>	77	39	33
Akta Kawalan Bekalan 1961 <i>Control of Supplies Act 1961</i>	24	20	15
Akta Kawasan Larangan dan Tempat Larangan 1959	2	-	-
Akta Kualiti Alam Sekeliling <i>Environmental Quality Act</i>	-	-	1
Akta Lembaga Minyak Sawit Malaysia 1993	-	-	1
Akta Lembaga Perakayuan Industri Malaysia	-	-	-
Akta Passport 1966 <i>Passport Act 1966</i>	4	4	1
Akta Pelantar Benua 1966	3	7	1
Akta Penagih Dadah 1983	-	-	1
Akta Pencegahan Rasuah <i>Anti-corruption Act</i>	-	4	-
Akta Pendaftaran Negara	-	1	1
Akta Penipuan Pemilikan Harta (336)	-	-	-
Akta Perhutanan Negara 1984 <i>National Forestry Act. 1984</i>	-	1	-
Akta Perikanan <i>Fisheries Act</i>	459	507	478

Sumber: Agensi Penguatkuasaan Maritim Malaysia
Source: Malaysian Maritime Enforcement Agency

Jadual 5.3 : Statistik kesalahan mengikut Akta, 2016–2018 (samb.)

Table 5.3 : Statistics on offence by Act, Malaysia, 2016–2018 (cont'd)

Akta Act	2016	2017	2018
Akta Perlindungan Hidupan Liar <i>Wildlife Protection Act</i>	-	-	3
Akta Polis 1967 <i>Police Act 1967</i>	-	5	-
Akta Racun 1952 <i>Poisons Act 1952</i>	2	-	2
Akta Tanah dan Galian	2	-	-
Akta Warisan Kebangsaan 2005	-	-	-
Akta Zee 1984	1	3	-
Anti Pemerdagangan Manusia dan Penyeludupan Migran 2007 <i>Anti-Trafficking in Persons and Anti-Smuggling of Migrants Act 2007</i>	7	5	9
Enakmen Hutan 1968	1	-	6
Enakmen Lembaga Urusan Air Selangor (1999)	-	1	-
Enakmen Pelabuhan dan Dermaga Sabah <i>Ports and Harbour Enactment</i>	23	114	71
Kanun Keseksaan <i>Penal Code</i>	4	1	4
Kanun Prosedur Jenayah <i>Criminal Procedure Code</i>	-	-	2
Komunikasi dan Multimedia	2	-	-
Ordinan Hutan Sarawak 2015	1	-	-
Ordinan Perhutanan Sarawak 1958 <i>Forest Policy of Sarawak 1958</i>	1	3	-
Ordinan Perkapalan Saudagar <i>Merchant Shipping Ordinance</i>	165	133	142
Peraturan-Peraturan Bot 1953	1	3	1
Peraturan-Peraturan Kawalan Bekalan 1974	1	-	1
Peraturan-Peraturan Perikanan	-	-	3
Petroleum 1984	1	-	-

Sumber: Agensi Penguatkuasaan Maritim Malaysia
Source: Malaysian Maritime Enforcement Agency

The cover features a central dark blue diamond shape with rounded corners, outlined in white. It is set against a background of yellow and white geometric shapes, including a large yellow diamond on the right and a smaller dark blue diamond on the top left. Diagonal lines in yellow and white create a sense of movement and depth.

NOTA TEKNIKAL
TECHNICAL NOTES

Muka surat ini sengaja dibiarkan kosong
This page is deliberately left blank

1. JENAYAH INDEKS

1.1 Jenayah indeks

Jenayah indeks meliputi dua kategori iaitu jenayah kekerasan dan jenayah harta benda. Sebanyak 13 jenis jenayah diambil kira dalam indeks ini berdasarkan *Police Reporting System* (PRS) seperti berikut:

Jenayah Kekerasan	Jenayah Harta Benda
1. Bunuh	1. Curi Van/ Lori
2. Rogol	2. Curi Motokar
3. Samun berkawan bersenjata api	3. Curi Motosikal
4. Samun berkawan tanpa bersenjata api	4. Curi Ragut
5. Samun bersenjata api	5. Pecah Rumah dan Curi
6. Samun tanpa bersenjata api	6. Kecurian lain
7. Mencederakan	

1.1.1 Jenayah kekerasan

Mencederakan termasuk mencederakan manusia, mendatangkan cedera ketika samun berkawan bersenjata api, samun berkawan tanpa bersenjata api, samun bersenjata api dan samun tanpa bersenjata api.

1.1.2 Jenayah harta benda

- i. **Curi Van/Lori** termasuk curi jentera berat dan bas
- ii. **Kecurian lain** termasuk curi basikal, curi dalam kedai, curi dalam kenderaan, curi dalam rumah/bangunan, curi harta awam, seluk saku dan lain-lain curi
- iii. **Pecah Rumah dan Curi** termasuk pecah rumah malam dan pecah rumah siang

1.2 Formula

Pengiraan Nisbah Jenayah Indeks Bagi 100,000 penduduk

$$\frac{\text{Jumlah Jenayah Indeks}}{\text{Jumlah Penduduk}} \times 100,000$$

2. DADAH

Statistik yang dipaparkan adalah merujuk kepada per kes bagi penagih dadah bukan per individu.

- i. Data per kes merujuk kepada seorang penagih yang mempunyai satu atau lebih kesalahan dalam tahun semasa.
- ii. Data per individu merujuk kepada data penagih yang dikira sekali sahaja dalam tempoh lima (5) tahun.

2.1. Dadah

Bahan kimia psikoaktif yang digunakan bukan untuk tujuan perubatan yang mana penggunaannya dilarang. Bahan-bahan ini menyebabkan pergantungan secara fizikal dan psikologikal serta tolerans yang meningkat. Penggunaan dadah mengakibatkan kesan buruk kepada kesihatan, diri, keluarga dan masyarakat. (takrif ini tidak meliputi alkohol, tembakau dan bahan inhaled)

2.2. Penagih dadah

Penagih dadah menurut Akta Penagih Dadah (Rawatan dan Pemulihan) 1983, seseorang yang melalui penggunaan apa-apa dadah berbahaya mengalami;

- i. Suatu keadaan psikik dan kadangkala keadaan fizikal yang dicirikan gerak balas tingkahlaku dan gerak balas lain;
- ii. Meliputi desakan mengambil dadah secara berterusan atau berkala;
- iii. Mengalami kesan psikiknya dan mengelakkan ketagihan kerana ketiadaan dadah.

2.3. Perkhidmatan Rawatan dan Pemulihan Penagih Dadah

Objektif utama perkhidmatan ini adalah untuk memulihkan penagih dadah supaya mereka bebas daripada kebergantungan fizikal dan psikologi terhadap dadah. Bagi melaksanakan tanggungjawab pemulihan, Agensi Antidadah Kebangsaan, Kementerian Dalam Negeri menyediakan dua program, iaitu:

i. Program Perkhidmatan Luar

Program perkhidmatan luar terdiri daripada tiga jenis perkhidmatan iaitu pendaftaran, pengambilan, pengawasan dan perkhidmatan jagaan lanjutan. Ia juga memberi nasihat dan perundingan kepada badan-badan sukarela seperti PEMADAM.

ii. Program Perkhidmatan Institusi

Program ini menyediakan kemudahan untuk memulihkan penagih dadah dalam keadaan terkawal berasaskan sistem institusi terbuka. Data yang ditunjukkan di dalam jadual meliputi perangkaan penagih dadah yang mendapat rawatan di bawah program perkhidmatan institusi sahaja dan tidak termasuk program perkhidmatan luar.

2.4. Pusat Pemulihan Penagihan Narkotik (PUSPEN)

Mulai tahun 2009, semua nama Pusat Serenti telah ditukarkan kepada Pusat Pemulihan Penagihan Narkotik (PUSPEN). Pusat ini merangkumi semua disiplin yang berkaitan dengan pemulihan dadah. Disiplin pemulihan tersebut adalah berkenaan prosedur perundangan, perubatan (pengesanan dan detoksifikasi) dan pemulihan yang menekankan kepada aspek fizikal, psikologi dan sosial.

3. RASUAH



Secara umumnya, rasuah merupakan suatu perbuatan sama ada memberi atau menerima sesuatu suapan yang berbentuk wang tunai atau barangan berharga sebagai upah bagi melakukan suatu perbuatan yang mempunyai kaitan dengan bidang tugas seseorang itu. Sebagai contoh, seorang kontraktor memberikan hadiah berbentuk jam tangan berharga kepada seorang pegawai Kerajaan bagi meluluskan projek kepada syarikatnya.

Berdasarkan Akta Suruhanjaya Pencegahan Rasuah Malaysia 2009 (Akta SPRM 2009) (Akta 694), terdapat empat kesalahan rasuah yang utama iaitu:

- i. Meminta/Menerima rasuah [Seksyen 16 & 17(a) Akta SPRM 2009];
- ii. Menawar/Memberi suapan [Seksyen 17(b) Akta SPRM 2009];
- iii. Mengemukakan tuntutan palsu [Seksyen 18 Akta SPRM 2009]; dan
- iv. Menggunakan jawatan/kedudukan untuk suapan pegawai badan awam [Seksyen 23 Akta SPRM 2009].

4. ALAM SEKITAR

Pelepasan

Pembuangan bahan pencemar ke atmosfera dari punca tetap seperti cerobong asap dan lain-lain, kawasan komersial atau perindustrian dan juga berpunca daripada punca bergerak seperti kenderaan bermotor, lokomotif dan pesawat.

5. JENAYAH LAIN

5.1 Pesalah Juvana

Pesalah di sisi undang-undang berumur di bawah 18 tahun yang ditangkap, dihukum dan ditempatkan di institusi pemulihan akhlak dan termasuk juga yang diletakkan di bawah penjagaan ibu bapa.

5.2 Maritim

Wilayah Maritim meliputi negeri-negeri seperti berikut:-

- i. Wilayah utara – Perak, Pulau Pinang, Kedah dan Perlis
- ii. Wilayah selatan – Selangor, Negeri Sembilan, Melaka dan Johor
- iii. Wilayah Timur – Pahang, Kelantan dan Terengganu
- iv. Wilayah Sarawak – Miri, Kuching dan Bintulu
- v. Wilayah Sabah – Sandakan, Kota Kinabalu dan Lahad Datu

6. SIMBOL DAN RINGKASAN

- Tiada/kosong/tiada kes
- W.P. Wilayah Persekutuan

7. PEMBUNDARAN ANGGARAN

Hasil tambah bagi sesuatu kategori mungkin tidak sentiasa sama dengan jumlah yang ditunjukkan dalam jadual yang berkaitan kerana pembundaran secara bebas kepada titik perpuluhan. Walau bagaimanapun, perbezaan ini tidak ketara.

1. CRIME INDEX

1.1 Crime index

Crime index consists of two categories, namely violent crime and property crime. A total of 13 types of crime were considered as crime index based on the Police Reporting System (PRS) as follows:

Violent Crime	Property Crime
1. Murder	1. Van/ Lorry theft
2. Rape	2. Motorcar theft
3. Gang Robbery with Firearms	3. Motorcycle theft
4. Gang Robbery without Firearms	4. Snatch theft
5. Robbery with Firearms	5. House break-In and theft
6. Robbery without Firearms	6. Other theft
7. Causing Injury	

1.1.1 Violent crime

Causing injury includes causing bodily injury, injury during gang robbery with firearms, gang robbery without firearms, robbery with firearms and robbery without firearms.

1.1.2 Property crime

- i. **Van/lorry theft** includes heavy machinery and bus theft
- ii. **Other theft** includes bicycle theft, theft in the store, theft in the vehicle, theft in the house/building, public property theft, pick pocket and others theft
- iii. **House break-in and theft** includes house break-in at night and house break-in during daylight

1.2 Formula

Derivation Crime Index Ratio per 100,000 population

$$\frac{\text{Total Crime Index}}{\text{Total Population}} \times 100,000$$

2. DRUGS

The statistics shown are refers to per case of drug addict not per individual.

- i. Per Case data refers to those who have one or more offences in the current year.
- ii. Per Head data refers to only once detected within five (5) years period.

2.1 Drugs

The psychoactive chemicals used are not for medical purposes where its usage is prohibited. These substances lead to increased physical and psychological dependence and tolerance. The use of drugs causes adverse effects on health, self, family and society. (this definition does not cover alcohol, tobacco and inhalances)

2.2 Drug Addicts

Drug addicts based on the Drug Dependants (Treatment and Rehabilitation) 1983, a person who through the use of any dangerous drug suffers;

- i. A psychic state and sometimes a state of affairs characterized by behavioral responses and other responses;*
- ii. Includes persistent or frequent drugs intake;*
- iii. Experiencing psychic effects and avoiding addiction due to unavailability of drug.*

2.3 Drug Addicts Rehabilitation and Treatment Services

The main objective of this service is to rehabilitate the drug addicts to free them from being physically and psychologically controlled by drugs. The National Anti-Drugs Agency, Ministry of Home Affairs assumes the rehabilitation responsibility by launching two programmes, which are:

i. External Services Programme

There are three types of external services programmes that are registration, recruitment, observation and after care services. It also gives advice and consultations to voluntary bodies such as PEMADAM.

ii. Institutional Services Programme

The programme provides facilities for drug addicts in a controlled environment, based on an open institution system. The data featured in the tables cover addicts who are receiving treatment under the institutional services programme only and exclude external services programme.

2.4 Narcotics Rehabilitation Centre

As of 2009, all of the Pusat Serenti were changed to Narcotics Rehabilitation Centre. These centres cover all the disciplines pertaining to drug rehabilitation. Rehabilitation disciplines involve legal procedures, medication (detection and detoxification) and rehabilitation which emphasize on the physical, psychological and social aspects.

3. CORRUPTION



Corruption is the act of giving or receiving of any gratification or reward in the form of cash or in-kind of high value for performing a task in relation to his/her job description. An example, a contractor rewards a gift in the form of an expensive watch to a Government official for awarding a project to the company belonging to the contractor.

Four (4) main offences stipulated in the Malaysian Anti-Corruption Act 2009 (MACC Act 2009) (Act 694) :

- i. Soliciting/Receiving Gratification (Bribe) [Section 16 & 17(a) MACC Act 2009];
- ii. Offering/Giving Gratification (Bribe) [Section 17(b) MACC Act 2009];
- iii. Intending to Deceive (False Claim) [Section 18 MACC Act 2009]; and
- iv. Using Office or Position for Gratification (Bribe) (Abuse of Power/Position) [Section 23 MACC Act 2009].

4. ENVIRONMENT

EMISSION

Discharge of pollutants into the atmosphere from stationary sources such as smokestacks, other vents, surface areas of commercial or industrial facilities and mobile sources. For example, motor vehicles, locomotive and aircraft.

5. OTHER CRIMES

5.1 Juvenile Offenders

Offenders of the law below 18 years old who were caught, convicted and placed in corrective institutions, including those placed under parental custody.

5.2 Maritime

Maritime regions include the following states:-

- i. North region – Perak, Pulau Pinang, Kedah and Perlis*
- ii. South region – Selangor, Negeri Sembilan, Melaka and Johor*
- iii. East region – Pahang, Kelantan and Terengganu*
- iv. Sarawak region – Miri, Kuching and Bintulu*
- v. Sabah region – Sandakan, Kota Kinabalu and Lahad Datu*

6. SYMBOLS AND ABBREVIATIONS

- Nil/zero/no cases
- W.P. Wilayah Persekutuan

7. ROUNDING OF ESTIMATE

The sum of each category may not always equal to the total shown in related tables because of independent rounding to one decimal place. However, the differences are not obvious.

**PERTANYAAN BERHUBUNG DENGAN PENERBITAN INI BOLEH JUGA DIBUAT DI PEJABAT
PERANGKAAAN NEGERI SEPERTI BERIKUT:**

Pengarah,
Jabatan Perangkaan Malaysia Negeri Johor,
Tingkat 14, Menara Tabung Haji,
Jalan Air Molek,
80000 Johor Bahru, Johor.
Tel. : 07-225 3700
Faks : 07-224 9972
E-mel : jpjohor@dosm.gov.my

Pengarah,
Jabatan Perangkaan Malaysia Negeri Kedah,
Aras 1, Zon C, Wisma Persekutuan,
Pusat Pentadbiran Kerajaan Persekutuan,
Bandar Muadzam Shah,
06550 Anak Bukit, Alor Setar, Kedah.
Tel. : 04-700 1240
Faks : 04-733 8412
E-mel : jpkedah@dosm.gov.my

Pengarah,
Jabatan Perangkaan Malaysia Negeri Kelantan,
Tingkat 8, Bangunan Persekutuan,
Jalan Bayam,
15514 Kota Bharu, Kelantan.
Tel. : 09-741 9449
Faks : 09-748 2142
E-mel : jpkelantan@dosm.gov.my

Pengarah,
Jabatan Perangkaan Malaysia Negeri Melaka,
Aras 7 & 8, Wisma Persekutuan,
Jalan MITC, Hang Tuah Jaya,
75450, Ayer Keroh,
Melaka.
Tel. : 06-252 2725
Faks : 06-252 2711
E-mel : jpmelaka@dosm.gov.my

Pengarah,
Jabatan Perangkaan Malaysia Negeri Sembilan,
Tingkat 12, Wisma Persekutuan,
Jalan Dato' Abdul Kadir,
70000 Seremban,
Negeri Sembilan.
Tel. : 06-765 5000
Faks : 06-765 5002
E-mel : jpnsembilan@dosm.gov.my

Pengarah,
Jabatan Perangkaan Malaysia Negeri Pahang,
Tingkat 7, Bangunan Persekutuan,
Jalan Gambut,
25000 Kuantan, Pahang.
Tel. : 09-516 3931/7
Faks : 09-514 4636
E-mel : jppahang@dosm.gov.my

Pengarah,
Jabatan Perangkaan Malaysia Negeri Pulau Pinang,
Tingkat 6, Bangunan Persekutuan,
10400 Jalan Anson,
Pulau Pinang.
Tel. : 04-226 6244
Faks : 04-229 9499
E-mel : jppulaupinang@dosm.gov.my

Pengarah,
Jabatan Perangkaan Malaysia Negeri Perak,
Tingkat 3, Blok A,
Bangunan Persekutuan Ipoh,
Jalan Dato' Seri Ahmad Said (Greentown),
30450 Ipoh, Perak.
Tel. : 05-255 4963
Faks : 05-255 1073
E-mel : jpperak@dosm.gov.my

Pengarah,
Jabatan Perangkaan Malaysia Negeri Perlis,
Bangunan Perodua Kangar,
No. 2C, Persiaran Jubli Perak
01000 Kangar, Perlis.
Tel. : 04-977 1221
Faks : 04-977 1223/04-976 8950
E-mel : jpperlis@dosm.gov.my

Pengarah,
Jabatan Perangkaan Malaysia Negeri Selangor,
Tingkat 9, Bangunan Darul Ehsan,
Jalan Indah, Seksyen 14,
40000 Shah Alam, Selangor.
Tel. : 03-5515 0200
Faks : 03-5518 0408
E-mel : jpselangor@dosm.gov.my

Pengarah,
Jabatan Perangkaan Malaysia Negeri Terengganu,
Tingkat 9, Wisma Persekutuan,
Jalan Sultan Ismail,
20200 Kuala Terengganu, Terengganu.
Tel. : 09-622 3062
Faks : 09-622 9659
E-mel : admin_jptrg@dosm.gov.my

Pengarah,
Jabatan Perangkaan Malaysia Negeri Sabah,
Tingkat 1-3, Blok C,
Kompleks Pentadbiran Kerajaan Persekutuan Sabah,
Jalan UMS, Beg Berkunci No. 2046,
88999 Kota Kinabalu, Sabah.
Tel. : 088-484 602
Faks : 088-484 659
E-mel : jpsabah@dosm.gov.my

Pengarah,
Jabatan Perangkaan Malaysia Negeri Sarawak,
Tingkat 7 & 8, Bangunan Tun Datuk Patinggi
Tuanku Haji Bujang, Jalan Simpang Tiga,
93514 Kuching, Sarawak.
Tel. : 082-240 287
Faks : 082-242 609
E-mel : sarawak@dosm.gov.my

Pengarah,
Jabatan Perangkaan Malaysia
Wilayah Persekutuan,
Tingkat 14 & 15, Wisma FGV,
Jalan Raja Laut,
50350 Kuala Lumpur.
Tel. : 03-2267 2400
Faks : 03-2274 5075
E-mel : jpwpl@dosm.gov.my

ENQUIRIES ABOUT THIS PUBLICATION CAN ALSO BE MADE AT THE FOLLOWING STATE STATISTICS OFFICES:

Director,
Department of Statistics, Malaysia, Johor,
14th Floor, Menara Tabung Haji,
Jalan Air Molek,
80000 Johor Bahru, Johor.
Tel. : 07-225 3700
Fax : 07-224 9972
Email : jpjohor@dosm.gov.my

Director,
Department of Statistics, Malaysia, Kedah,
1st Floor, Zon C, Wisma Persekutuan,
Pusat Pentadbiran Kerajaan Persekutuan,
Bandar Muadzam Shah,
06550 Anak Bukit, Alor Setar, Kedah.
Tel. : 04-700 1240
Fax : 04-733 8412
Email : jpkedah@dosm.gov.my

Director,
Department of Statistics, Malaysia, Kelantan,
8th Floor, Bangunan Persekutuan,
Jalan Bayam,
15514 Kota Bharu, Kelantan.
Tel. : 09-741 9449
Fax : 09-748 2142
Email : jpkelantan@dosm.gov.my

Director,
Department of Statistics, Malaysia, Melaka,
7th & 8th Floor, Wisma Persekutuan,
Jalan MITC, Hang Tuah Jaya,
75450, Ayer Keroh,
Melaka.
Tel. : 06-252 2725
Fax : 06-252 2711
Email : jpmelaka@stats.gov.my

Director,
Department of Statistics, Malaysia, Negeri Sembilan,
12th Floor, Wisma Persekutuan,
Jalan Dato' Abdul Kadir,
70000 Seremban,
Negeri Sembilan.
Tel. : 06-765 5000
Fax : 06-765 5002
Email : jpsembilan@dosm.gov.my

Director,
Department of Statistics, Malaysia, Pahang,
7th Floor, Bangunan Persekutuan,
Jalan Gambut,
25000 Kuantan, Pahang.
Tel. : 09-516 3931/7
Fax : 09-514 4636
Email : jppahang@dosm.gov.my

Director,
Department of Statistics, Malaysia, Pulau Pinang,
6th Floor, Bangunan Persekutuan,
10400 Jalan Anson,
Pulau Pinang.
Tel. : 04-226 6244
Fax : 04-229 9499
Email : jppulaupinang@dosm.gov.my

Director,
Department of Statistics, Malaysia, Perak,
3rd Floor, Block A,
Bangunan Persekutuan Ipoh,
Jalan Dato' Seri Ahmad Said (Greentown),
30450 Ipoh, Perak.
Tel. : 05-255 4963
Fax : 05-255 1073
Email : jpperak@dosm.gov.my

Director,
Department of Statistics, Malaysia, Perlis,
Bangunan Perodua Kangar,
No. 2C, Persiaran Jubli Perak
01000 Kangar, Perlis.
Tel. : 04-977 1221
Fax : 04-977 1223/04-976 8950
Email : jpperlis@dosm.gov.my

Director,
Department of Statistics, Malaysia, Selangor,
9th Floor, Bangunan Darul Ehsan,
Jalan Indah, Seksyen 14,
40000 Shah Alam, Selangor.
Tel. : 03-5515 0200
Fax : 03-5518 0408
Email : jpselangor@dosm.gov.my

Director,
Department of Statistics, Malaysia, Terengganu,
9th Floor, Wisma Persekutuan,
Jalan Sultan Ismail,
20200 Kuala Terengganu, Terengganu.
Tel. : 09-622 3062
Fax : 09-622 9659
Email : admin_jptrg@dosm.gov.my

Director,
Department of Statistics, Malaysia, Sabah,
Level 1-3, Block C,
Kompleks Pentadbiran Kerajaan Persekutuan Sabah,
Jalan UMS, Beg Berkunci No. 2046,
88999 Kota Kinabalu, Sabah.
Tel. : 088-484 602
Fax : 088-484 659
Email : jpsabah@dosm.gov.my

Director,
Department of Statistics, Malaysia, Sarawak,
7th & 8th Floor, Bangunan Tun Datuk Patinggi
Tuanku Haji Bujang, Jalan Simpang Tiga,
93514 Kuching, Sarawak.
Tel. : 082-240 287
Fax : 082-242 609
Email : sarawak@dosm.gov.my

Director,
Department of Statistics, Malaysia,
Federal Territories,
14th & 15th Floor, Wisma FGV,
Jalan Raja Laut,
50350 Kuala Lumpur.
Tel. : 03-2267 2400
Fax : 03-2274 5075
Email : jpwpkl@dosm.gov.my